

T/A STROUD HOMES DUBBO LIC 135090c * ALL DIMENSIONS ARE TO BE CONFIRMED BY THE BUILDER PRIOR TO CONSTRUCTION. DO NOT SCALE FROM DRAWINGS.
BUILDING SET OUT & SITE BOUNDARY DETAILS TO BE CONFIRMED BY A REGISTERED SURVEYOR.
ALL WORK TO BE CARRIED OUT TO RELEVANT STANDARDS AND BUILDING CODES.

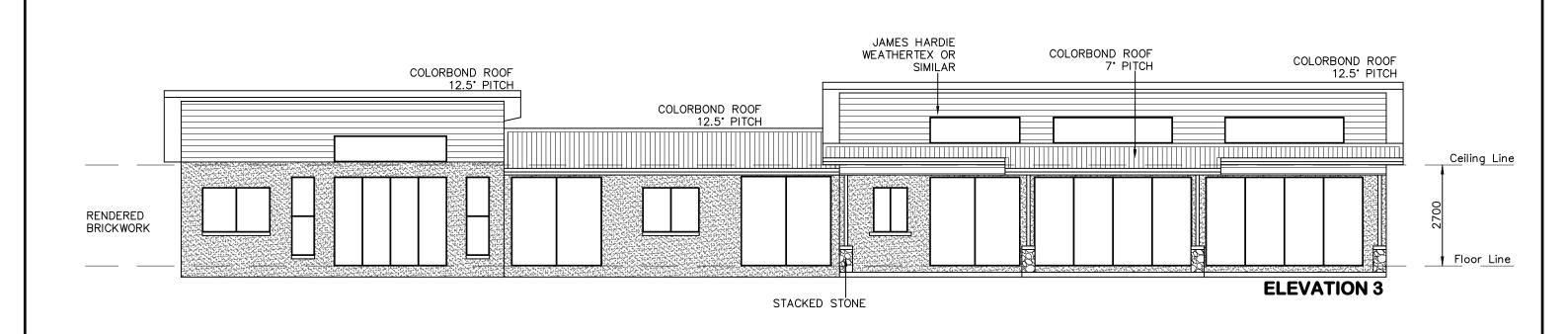
DATE: 24.02.25	SCALE: 1:100 (A3)	DRAWN: WP
SHEET:	JOB No:	ISSUE:
4 / 8	25014	C

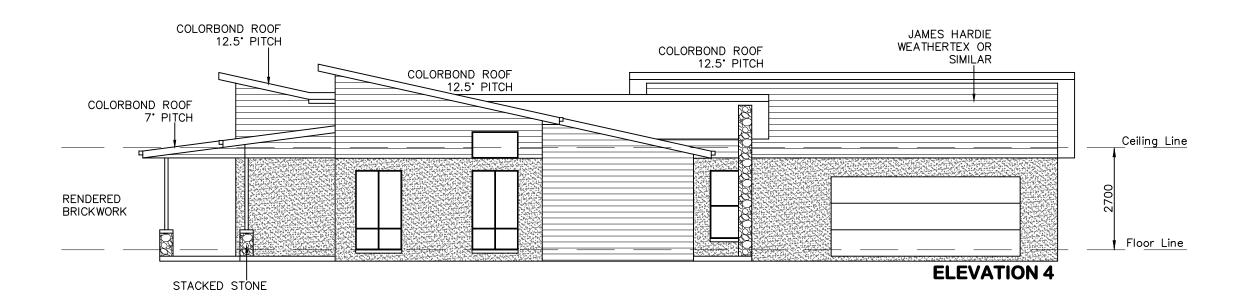
DRAWING: ELEVATIONS 521 ULAN ROAD, EURUNDEREE CURTIS OPPEGAARD













* ALL DIMENSIONS ARE TO BE CONFIRMED BY THE BUILDER PRIOR TO CONSTRUCTION. DO NOT SCALE FROM DRAWINGS.
BUILDING SET OUT & SITE BOUNDARY DETAILS TO BE CONFIRMED BY A REGISTERED SURVEYOR.
ALL WORK TO BE CARRIED OUT TO RELEVANT STANDARDS AND BUILDING CODES.

DATE: 24.02.25	SCALE: 1:100 (A3)	DRAWN: WP
SHEET:	JOB No: 25014	ISSUE:

DRAWING:
ELEVATIONS
521 ULAN ROAD, EURUNDEREE
CURTIS OPPEGAARD











DUBBO

BRAD ACHESON BUILDING Pty Ltd T/A STROUD HOMES DUBBO LIC 135090c

DATE: **SCALE: DRAWN:** 24.02.25 1:2000 (A3) WP **ISSUE:** SHEET: **JOB No:** 25014 C 6 / 8

DRAWING: SITE PLAN 521 ULAN ROAD, EURUNDEREE CURTIS OPPEGAARD

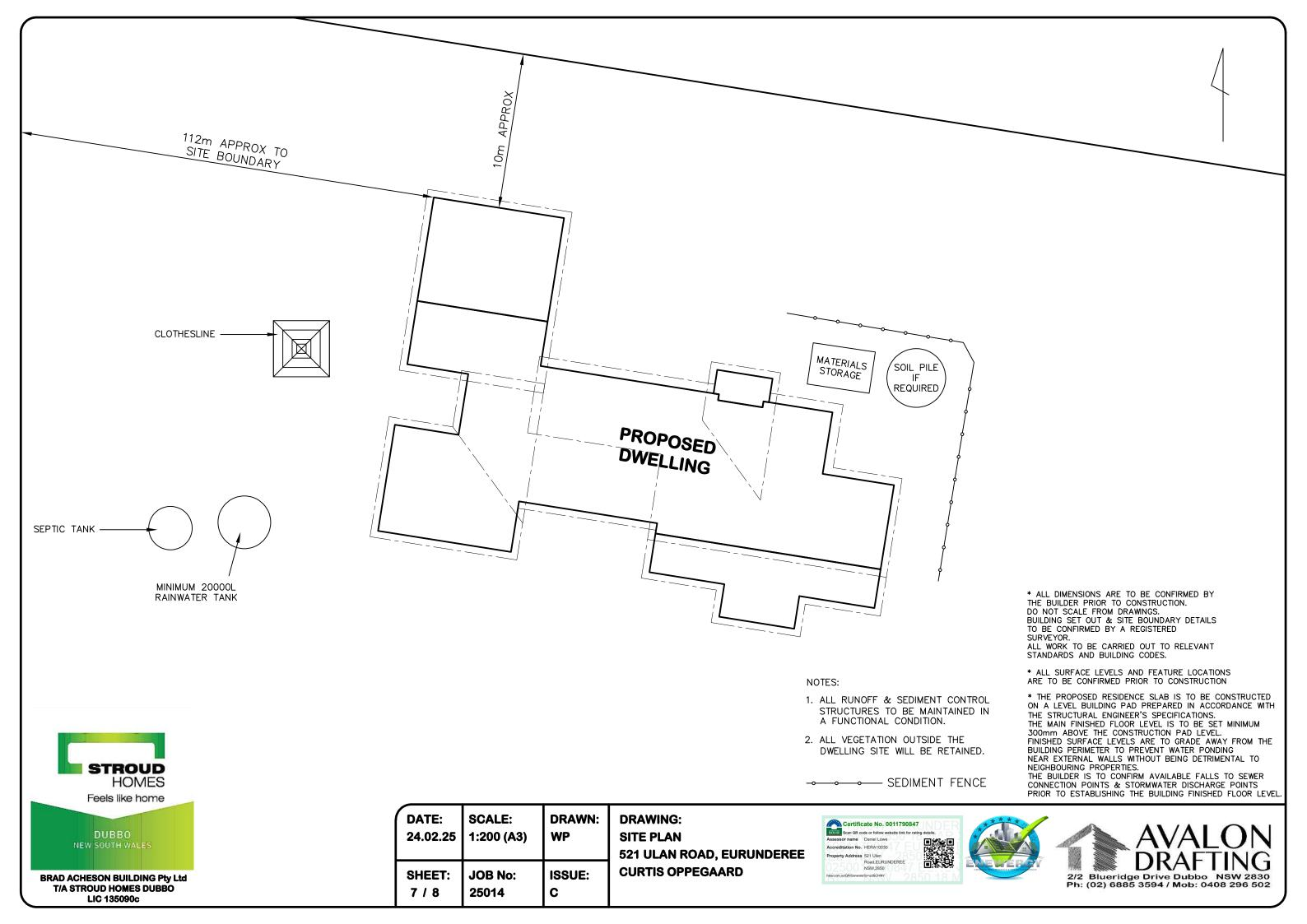
- * ALL DIMENSIONS ARE TO BE CONFIRMED BY THE BUILDER PRIOR TO CONSTRUCTION. DO NOT SCALE FROM DRAWINGS. BUILDING SET OUT & SITE BOUNDARY DETAILS TO BE CONFIRMED BY A REGISTERED
- SURVEYOR.
 ALL WORK TO BE CARRIED OUT TO RELEVANT STANDARDS AND BUILDING CODES.

Certific	ate No. 001179084	17 INDER	***
Scan QR co	ode or follow website link for r	ating details.	
sor name	Daniel Lowe	BANKER !	
ditation No.	HERA10030		3 : 3
rty Address	521 Ulan	《 经本种 等》	
	Road,EURUNDEREE NSW,2850	画素類	ENEWER THE WITH THE PROPERTY OF THE PERSON O
au/OR/Generati	e?nmictSCHiNY		

* THE PROPOSED RESIDENCE SLAB IS TO BE CONSTRUCTED ON A LEVEL BUILDING PAD PREPARED IN ACCORDANCE WITH THE STRUCTURAL ENGINEER'S SPECIFICATIONS. THE MAIN FINISHED FLOOR LEVEL IS TO BE SET MINIMUM 300mm ABOVE THE CONSTRUCTION PAD LEVEL. FINISHED SURFACE LEVELS ARE TO GRADE AWAY FROM THE BUILDING PERIMETER TO PREVENT WATER PONDING NEAR EXTERNAL WALLS WITHOUT BEING DETRIMENTAL TO NEIGHBOURING PROPERTIES.

THE BUILDER IS TO CONFIRM AVAILABLE FALLS TO SEWER CONNECTION POINTS & STORMWATER DISCHARGE POINTS PRIOR TO ESTABLISHING THE BUILDING FINISHED FLOOR LEVEL







ENEWERGY THERMAL PERFORMANCE & ENERGY EFFICIENCY NatHERS Certificates (Thermal Performance) - BERS PRO V4 & V5

Residential BASIX (Energy & Water) Residential W.O.H. Certificates (Whole of Home Residential DTS (Deemed to Satisfy) NCC3.12 Vol Two mercial Section J. J4D6 DTS, J1V3 Compliance re

PH: 0435 054 933



REQUIREMENTS FOR NSW 7 NATHERS (NCC-2022).1

DATE	11/03/2025	
ADDRESS	521 Ulan Rd Eurunderee NSW 2850	
DP#	618062	
CLIMATE ZONE	65	
WIND SHIELDING	SUBURBAN (Closely spaced obstructions/Trees ≤10m high)	
CLIENT/COMPANY	Stroud c/o Avalon Drafting	

Proposed Insulation: (worst case scenario modelled where information not provided – as per tech notes)

 Framing Material: Timber

 Roof colour: \geq Medium (Solar absorptance 0.475 < SA \leq 0.70)

Sarking under

• Ceilings (excludes eaves/Garage): R6.0 Main Ceiling, R3.0 edge batts (Excluding Porch & Alfresco)

 Walls to roof space: ≥R3.0 opposing Raked ceilings • External wall material: Brick Veneer & FC Sheet

 External wall colour: Medium (Solar absorptance $0.475 < SA \le 0.70$)

 External walls: R2.7HD + Vapour permeable foil (excluding Garage = Foil only to BV)

 Internal walls: R2.7HD to Garage, R2.5HD to Mud, Laundry & Bath

 Waffle pod slab: 300mm

Proposed Windows: *If alternative Glazing used to that modelled below, equal or lower U values & SHGC to be within 5% required

W07, W12, W13, W14, W16, W18 & W20 Sliding Doors

50.4 m² BRD-035-304-002 BRADNAMS Uval 2.55 SHGC 0.61 Glass GW 4Clr/16Ar/4I89Layers3&4 Frame Aluminium Sliding Door DG

W28, W29, W30, W31 & W32 Fixed Windows

9.1 m² BRD-086-302-003 BRADNAMS Uval 2.52 SHGC 0.63

Glass GW 4Clr/16Ar/4I89Layers3&4 Frame Aluminium Fixed Window DG

W10, W11 & W15 Sliding Windows

6.8 m² BRD-154-304-002 BRADNAMS Uval 2.87 SHGC 0.58 Glass GW 4Clr/16Ar/4I89Layers3&4 Frame Aluminium Sliding Window DG

W17 Sliding Window

1.8 m² BRD-001-013-001 BRADNAMS Uval 4.57 SHGC 0.63

Glass 4EA Frame Aluminium Sliding Window SG

W02, W03, W08, W22, W23, W24, W25 & W26 Sliding Windows

10.8 m² BRD-066-043-001 BRADNAMS Uval 3.23 SHGC 0.54

Frame Aluminium Sliding Window DG Glass LoEClr 4/10/4


W01, W04, W05, W06, W09, W19, W21 & W27 Double Hung Windows Uval 3.95 SHGC 0.52 12.2 m² BRD-080-008-001 BRADNAMS

Frame Aluminium Double Hung Window DG

ENEWERGY Thermal Performance assessments



Page 1 of 3



These are the specifications upon which the Basix assessment is based. These specifications take precedence over the drawings or other specifications.

Front Entry Side-lights & Hi-Light Windows $2.0~\mathrm{m^2}~BRD\text{-}074\text{-}058\text{-}001~BRADNAMS}$

Glass LoEClr 4/12/4 Frame Aluminium Fixed Window DG

Garage Double Hung Windows

3.2 m² BRD-024-001-001 BRADNAMS Uval 6 30 SHGC 0 74

Frame Aluminium Double Hung Window SG

Floor Coverings:

· Kitchen, Family, Meals, Entry, Hall: Ceramic Tiles

· Bedrooms, WIR, Media: Carpet & Rubber underlay Ceramic Tiles

Garage:

Ceiling Fans: (900mm modelled when size not provided – as per tech notes)

Nil Modelled

Ceiling Penetrations:

Allowance for ceiling penetrations for recessed LED downlights, exhaust fans and flues has been made as per the electrical This adheres to BCA requirements for Ceiling penetration report. BCA 3.12.1 *modelled with Average Qty IC Rated Downlights'

Building sealing requirements:

all exhaust fans to be fitted with dampers as per NCC.

External doors to be weather stripped and windows to comply with AS 2047.

all gaps from service penetrations etc are to be sealed. As should internal doors to garage.

all chimneys and flues to have dampers as per BCA requirements 3.12.3.1.

ABCB NatHERS Heating & Cooling Load Limits ABCB Standard 2022.

CLIMATE ZONE # 65	BASIX TARGETS CSOG	25014	SELECTED COLORBOND	
NatHERS Star Rating Score	≥7.0 STARS	7.0 STARS	SHEET ROOFING ON	
Cooling Loads MJ/m2.annum	≤17.9	10.5	TIMBER BATTENS	
Heating Loads MJ/m2.annum	≤150.0	144.6		
Adjusted Total	≤156.0	155.1	ROOF PITCH 12.5°	
	600	PLASTERBO LININGS TH	FRAME AND ROOF TRUSSES TO BE TIMBER IN ACCORDANCE WITH AS1684 ROUGHOUT TIE DOWN AND BRACING DETAILS TO BE SUPPLIED BY MANUFACTURER Floor Line	
TYPICAL SECTION CONCRETE SLAB TO ENGINEERS DETAILS				

NOT TO SCALE

DRAWING: BASIX COMMITMENTS & TYP SECTION Certificate No. 0011790847 **521 ULAN ROAD, EURUNDEREE CURTIS OPPEGAARD**

creditation No. HERA10030 Property Address 521 Ulan

Analysis

7

7.0

HOUSE

* NOTE - WIND

CLASSIFICATION TO BE N3

Building Elements modelled

NatHERS Thermal Performance compliant with NSW BASIX Heating & Cooling Targets: PASS

BASIX

NSW

BASIX REFERENCE #

Plan
Plan Reference: Job No: 25814. Date: 24.82.25
Prepared By: Drawn: WP. Avalon Drafting



TO BE CONFIRMED BY A REGISTERED ALL WORK TO BE CARRIED OUT TO RELEVANT

* ALL DIMENSIONS ARE TO BE CONFIRMED BY THE BUILDER PRIOR TO CONSTRUCTION. DO NOT SCALE FROM DRAWINGS. BUILDING SET OUT & SITE BOUNDARY DETAILS

internal Mali 1941.6 m³ Timber Stud Frame, Direct Fix Plasterboard No Insulation 57.4 m³ Timber Stud Frame, Direct Fix Plasterboard N 2.5 Nulk Insulation, No Air Gap 28.1 m³ Timber Stud Frame, Direct Fix Plasterboard N 2.7 Nulk Insulation, No Air Gap

External Floor
140.2 m Waffle pod slab 300 mm 100mm Ceramic Tiles 8mm Waffle Pod 300mm
141.2 m Waffle pod slab 300 mm 100mm Carpet-Rubber Underlay 18mm Waffle Pod 300m
22.3 m Naffle pod slab 300 mm 100mm Gere Waffle Pod 300mm
300 m 100mm Gere Waffle Pod 300mm 100mm Cere Waffle Pod 300mm

Rusef (Horizontal area) 342:7 m² Corrupated Iron Timber Frame Foil, Gap Above, Reflective Side Down, Anti-glare Up 12" slope

External Celling 275.4 m² Plasterboard on Timber 85.0 bulk Insulation Unrentilated reefspace 15.5 m² Plasterboard on Timber 83.0 bulk Insulation Unrentilated reefspace 52.3 m² Plasterboard on Timber No Insulation Unrentilated reefspace

STANDARDS AND BUILDING CODES.

* ALL SURFACE LEVELS AND FEATURE LOCATIONS ARE TO BE CONFIRMED PRIOR TO CONSTRUCTION

* THE PROPOSED RESIDENCE SLAB IS TO BE CONSTRUCTED ON A LEVEL BUILDING PAD PREPARED IN ACCORDANCE WITH THE STRUCTURAL ENGINEER'S SPECIFICATIONS. THE MAIN FINISHED FLOOR LEVEL IS TO BE SET MINIMUM 300mm ABOVE THE CONSTRUCTION PAD LEVEL.

FINISHED SURFACE LEVELS ARE TO GRADE AWAY FROM THE BUILDING PERIMETER TO PREVENT WATER PONDING NEAR EXTERNAL WALLS WITHOUT BEING DETRIMENTAL TO NEIGHBOURING PROPERTIES.

THE BUILDER IS TO CONFIRM AVAILABLE FALLS TO SEWER CONNECTION POINTS & STORMWATER DISCHARGE POINTS PRIOR TO ESTABLISHING THE BUILDING FINISHED FLOOR LEVEL

DATE: SCALE: **DRAWN:** 24.02.25 WP N/A SHEET: **JOB No: ISSUE:** C 8 / 8 25014





LIC 135090c