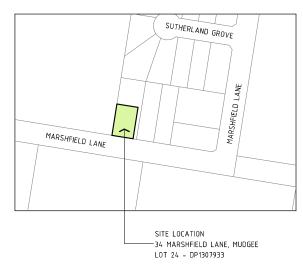


WOODS

PROPOSED RESIDENCE WITH ATTACHED GRANNY FLAT

DUAL OCCUPANCY APPLICATION WITH TORRENS TITLE SUBDIVISION

LOT 24, 34 MARSHFIELD LANE, MUDGEE, NSW, 2850



01 | LOCALITY PLAN

DRAWING SCHEDULE

0535-A 01 TITLE SHEET, LOCATION PLAN & 3D PERSPECTIVE

0535-A 02 SITE PLAN

0535-A 03 FLOOR PLAN

0535-A 04 ELEVATIONS

0535-A 05 ELEVATIONS

0535-A 06 SECTION & GENERAL NOTES 0535-A 07 ELECTRICAL & MECHANICAL PLAN

0535-A 08 BASIX CERTIFICATE COMMITMENTS

FINAL SUBMISSION

Date Description

11/07/24 ISSUED FOR QUOTING 6/09/24 ISSUED FOR QUOTING 30/09/24 FINAL SUBMISSION

ALL DRAWINGS TO BE READ IN CONJUCTION WITH

- ALL SHEETS TO THIS SET OF PLANS
- SEPERATE SPECIFICATION DOCUMENTS
- STRUCTURAL ENGINEERS DOCUMENTATION
- PCA DOCUMENTS (WHERE APPLICABLE)
- BASIX CERTIFICATE

- ALL RELEVANT CODES, STANDARDS & APPROVALS



LYNCH BUILDING GROUP

Client: WOODS

HOUSE & ATTACHED GRANNY FLAT AT LOT 24 MARSHFIELD LANE, MUDGEE



POSTAL PO BOX 1298 Mudgee NSW 2850

CONTACT US:

† 02 6372 6054 e projects@lynchbuildinggroup.com.au Check J.LYNCH w www.lynchbuildinggroup.com.au

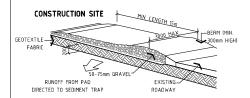
Design LBG Sheet 01 of 08 Drawing Number Drawn G.HACKETT

0535 **-** A01

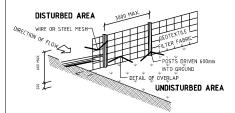
Drawing Title: TITLE SHEET, LOCATION PLAN & 3D PERSPECT

Revision

С



DETAIL PLAN: CONSTRUCTION ENTRY / EXIT NOT TO SCALE



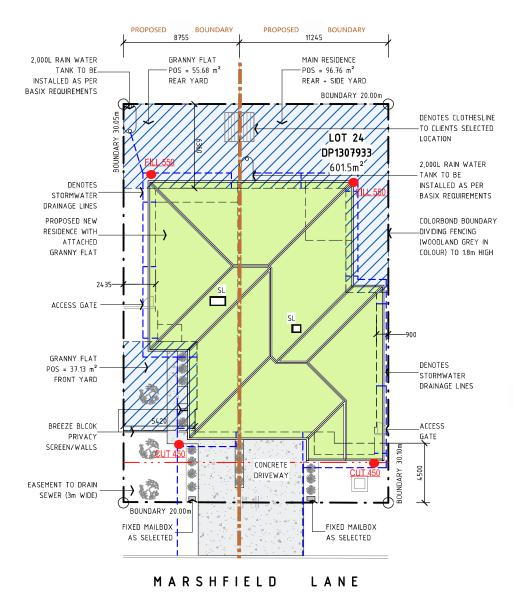
DETAIL PLAN: SEDIMENT FENCE NOT TO SCALE

EROSION & SEDIMENT CONTROL NOTES:

- 1. ALL EROSION & SEDIMENT CONTROL STRUCTURES ARE TO BE INSTALLED PRIOR TO SITE DISTURBANCE.
- 2. ALL SEDIMENT CONTROL STRUCTURES TO BE INSPECTED & MAINTAINED BY THE BUILDER AT LEAST WEEKLY. IF STRUCTURES ARE TO BE REMOVED, THEY ARE TO BE REINSTALLED & INSPECTED BY THE BUILDER.
- 3. ALL SEDIMENT RETAINING STRUCTURES TO BE CLEANED ON REACHING 50% STORAGE CAPACITY & SPREAD ON DISTURBED AREA.
- 4. ACCESS TO SITE IS TO BE THROUGH USE OF THE ENTRY/EXIT SHOWN
- 5. ALL VEGETATION OUTSIDE OF THE CONSTRUCTION AREA IS TO BE RETAINED WHERE POSSIBLE (VEGETATION BUFFER)
- 6. STOCKPILES OF ERODIBLE BUILDING MATERIALS INCLUDING SAND & SOIL MUST BE LOCATED WITHIN THE DESIGNATED MATERIAL STOCKPILE AREA (MSA) & PROTECTED WITH SEDIMENT FENCE OR STRAW BALE SEDIMENT FILTERS. THE BUILDER MAY NOMINATE FURTHER STORAGE AREAS WITHIN THE SITE.
- 7. NO STORAGE OF MATERIALS OR VECHICLE MOVEMENTS ARE TO OCCUR OUTSIDE THE SITE BOUNDARIES.

SITEWORK NOTES:

- 1. CONFIRM ALL DIMENSIONS ON SITE TO EXISTING RESIDENCE PRIOR TO COMMENCEMENT OF ANY WORK
- 2. THIS PLAN DOES NOT PROVIDE SPECIFIC LANDSCAPE PLANTING LOCATIONS
- 3. THE EXACT LOCATION OF UNDERGROUND AND ABOVEGROUND SERVIES SHALL BE PROVEN ON SITE, NO GUARANTEE IS GIVEN THAT ALL EXISTING SERVICES ARE SHOWN.
- 4. THIS DRAWING SET TO BE READ IN CONJUNCTION WITH THE SPECIFICATION PROVIDED.
- 5. BEWARE OF EXISTING SERVICES. CONFIRM LOCATIONS PRIOR TO EXCAVATION. TAKE EXTREME CARE.



GRANNY FLAST - Approx. 256.93 m2 MAIN DWELLING - Approx 344.57 m2

SITE PLAN SCALE: 1:200 (A3)

LEGEND:

TEMPORARY SITE MATERIAL DISPOSAL AREA DURING CONSTRUCTION. TO BE PROTECTED BY A SEDIMENT FENCE OR STRAW BALE FILTER.

SITE ACCESS DURING CONSTRUCTION

FINAL SUBMISSION

Date Description

11/07/24 ISSUED FOR QUOTING 6/09/24 ISSUED FOR QUOTING 30/09/24 FINAL SUBMISSION

NOTE:

ALL DRAWINGS TO BE READ IN CONJUCTION WITH:

ALL SHEETS TO THIS SET OF PLANS

SEPERATE SPECIFICATION DOCUMENTS STRUCTURAL ENGINEERS DOCUMENTATION

PCA DOCUMENTS (WHERE APPLICABLE)

- ALL RELEVANT CODES, STANDARDS &

BUILDING DESIGNERS ASSOCIATION OF AUSTRALIA

LYNCH BUILDING GROUP

Client: WOODS

HOUSE & ATTACHED GRANNY FLAT AT LOT 24 MARSHFIELD LANE, MUDGEE



POSTAL: PO BOX 1298 Mudgee NSW 2850

CONTACT US:

† 02 6372 6054

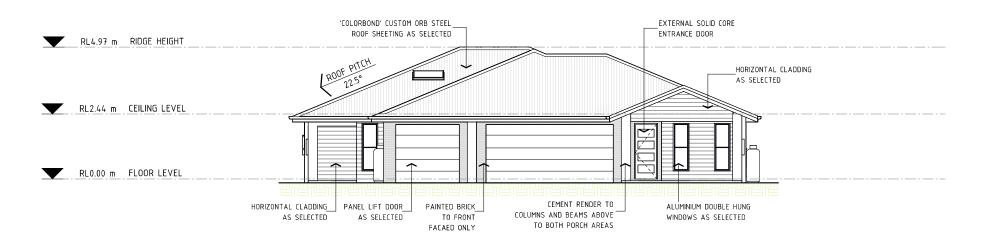
projects@lynchbuildinggroup.com.au

Drawing Title: SITE & LOCATION PLAN

Check J.LYNCH

Sheet 02 of 08 Design LBG Drawina Number Drawn G.HACKETT

0535 - A02



$03\mid_{\text{SCALE: }1: \ 100 \ \text{(A3)}}^{\text{ELEVATION: }\text{SOUTH FACADE}}$



04 | ELEVATION: WEST FACADE SCALE: 1:100 (A3)

FINAL SUBMISSION

Date Description

11/07/24 ISSUED FOR QUOTING 6/09/24 ISSUED FOR QUOTING 30/09/24 FINAL SUBMISSION

NOTE:

ALL DRAWINGS TO BE READ IN CONJUCTION WITH:

- ALL SHEETS TO THIS SET OF PLANS - SEPERATE SPECIFICATION DOCUMENTS - STRUCTURAL ENGINEERS DOCUMENTATION

- PCA DOCUMENTS (WHERE APPLICABLE) - BASIX CERTIFICATE
- ALL RELEVANT CODES, STANDARDS &
APPROVALS

BUILDING DESIGNERS ASSOCIATION OF AUSTRALIA

LYNCH BUILDING GROUP Client: WOODS

> HOUSE & ATTACHED GRANNY FLAT AT LOT 24 MARSHFIELD LANE, MUDGEE



PO BOX 1298 Mudgee NSW 2850

CONTACT US: † 02 6372 6054

e projects@lynchbuildinggroup.com.au Check JLYNCH w www.lynchbuildinggroup.com.au

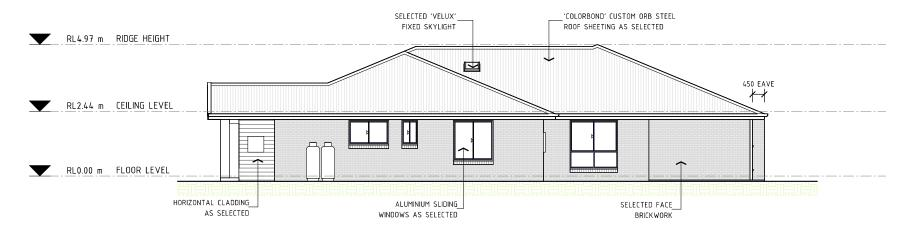
Drawing Title: ELEVATIONS

Sheet 04 of 08 Design LBG Drawing Number Drawn G.HACKETT

0535 - A04 С



05 | ELEVATION: NORTH FACADE SCALE: 1:100 (A3)



| ELEVATION: EAST FACADE | SCALE: 1:100 (A3)

FINAL SUBMISSION

Date Description

11/07/24 ISSUED FOR QUOTING 6/09/24 ISSUED FOR QUOTING 30/09/24 FINAL SUBMISSION

NOTE:

ALL DRAWINGS TO BE READ IN CONJUCTION WITH:

- ALL SHEETS TO THIS SET OF PLANS
- SEPERATE SPECIFICATION DOCUMENTS
- STRUCTURAL ENGINEERS DOCUMENTATION
- PCA DOCUMENTS (WHERE APPLICABLE)
- BASIX CERTIFICATE
- ALL RELEVANT CODES, STANDARDS &
- APPROVALS

BUILDING DESIGNERS ASSOCIATION OF AUSTRALIA

LYNCH BUILDING GROUP Client: WOODS

Project: HOUSE & ATTACHED GRANNY FLAT AT LOT 24 MARSHFIELD LANE, MUDGEE



POSTAL: PO BOX 1298 Mudgee NSW 2850

CONTACT US:

† 02 6372 6054 e projects@lynchbuildinggroup.com.au w www.lynchbuildinggroup.com.au

Drawing Title: ELEVATIONS

Check J.LYNCH

Sheet 05 of 08 Design LBG Drawing Number Drawn G.HACKETT

0535 - A05

С

GRANNY FLAT BASIX CERTIFICATE COMMITMENTS:

THERMAL COMMITMENTS

THE APPLICANT MUST COMPLY WITH THE COMMITMENTS LISTED BELOW IN CARRYING OUT THE DEVELOPMENT OF THE DWELLING.

FLOOR, WALLS, CEILING/ROOF:

CONSTRUCTION ADD. INSULATION REQ'D. (R-VALUE) OTHER SPECIFICATIONS

FLOOR - CONCRETE SLAB ON GROUND

EXTERNAL WALLS BRICK VENEER 2.94 (OR 3.50 INCLUDING CONSTRUCTION)

EXTERNAL WALL: FRAMED / CLADDED 3.00 (OR 3.50 INCLUDING CONSTRUCTION)

INTERNAL WALL: SHARED WITH GARAGE MII

CEILING & ROOF - FLAT CEILING - 45 (LIP) LINVENTIL ATER

CEILING/PITCHED ROOF RODE - FOIL BACKED BLANKET DARK (SOLAR ABSORBANCE >0.79)

ENERGY COMMITMENTS

VENTILATION:

LIGHTING:

THE APPLICANT MUST COMPLY WITH THE COMMITMENTS LISTED BELOW IN CARRYING OUT THE DEVELOPMENT OF THE DWELLING.

THE APPLICANT MUST INSTALL A GAS INSTANTANEOUS SYSTEM WITH A MIN. RATING OF 6 STARS

COOLING THE APPLICANT MUST INSTALL IN AT LEAST 1 LIVING AREA: 1 PHASE AIR CONDITIONING 4.5 STAR (COLD ZONE)

SYSTEM: THE APPLICANT MUST INSTALL IN ALL BEDROOMS: 1 PHASE AIR CONDITIONING 4.5 STAR (COLD ZONE)

HEATING SYSTEM: THE APPLICANT MUST INSTALL IN AT LEAST 1 LIVING AREA: 1 PHASE AIR CONDITIONING 4.5 STAR (COLD ZONE)

THE APPLICANT MUST INSTALL IN ALL BEDROOMS: 1 PHASE AIR CONDITIONING 4.5 STAR (COLD ZONE)

IN AT LEAST 1 BATHROOM: INDIVIDUAL FAN. DUCTED TO FACADE OR ROOF: MANUAL SWITCH ON/OFF

KITCHEN: INDIVIDUAL FAN, DUCTED TO FACADE OR ROOF; MANUAL SWITCH ON/OFF

LAUNDRY: INDIVIDUAL FAN. DUCTED TO FACADE OR ROOF: MANUAL SWITCH ON/OFF

ARTIFICIAL THE APPLICANT MUST ENSURE THAT A MINIMUM OF 80% OF LIGHT FIXTURES ARE FITTED WITH FLOURESCENT.

OR LIGHT-EMITTING-DIODE (LED) LAMPS

NATURAL THE APPLICANT MUST INSTALL A WINDOW IN THE KITCHEN OF THE DWELLING FOR NATURAL LIGHTING LIGHTING: THE APPLICANT MUST INSTALL A WINDOW IN THE BATHROOM OF THE DWELLING FOR NATURAL LIGHTING

THE APPLICANT MUST INSTALL A FIXED OUTDOOR CLOTHES DRYING LINE AS PART OF THE DEVELOPMENT OTHER:

THE APPLICANT MUST INSTALL A GAS COOKTOP & FLECTRIC OVEN IN THE KITCHEN OF THE DWELLING

GLAZING REQUIREMENTS

THE APPLICANT MUST INSTALL ALL PROPOSED WINDOWS, GLAZED DOORS & SHADING DEVICES AS LISTED BELOW

WINDOW / DOOR	ORIENTATION	SIZE	SHADING	TYPE
KITCHEN	NORTH	2.0m x 2.1m	E: 1640mm A/H: 220mm	ALUMINIUM, DOUBLE GLAZED (UVALUE: <=2.5, SHGC: >0.60)
ENTRY	SOUTH	1.8m x 0.6m	E: 600mm A/H: 150mm	ALUMINIUM, SINGLE GLAZED (UVALUE: <=6.0, SHGC: >0.74)
BED 1	WEST	0.9m x 1.5m	E: 600mm A/H: 150mm	ALUMINIUM, SINGLE GLAZED (UVALUE: <=6.0, SHGC: >0.74)
BATHROOM	WEST	0.4m x 1.0m	E: 600mm A/H: 150mm	ALUMINIUM, SINGLE GLAZED (UVALUE: <=6.0, SHGC: >0.74)
BED 2	WEST	0.9m x 1.5m	E: 600mm A/H: 150mm	ALUMINIUM, SINGLE GLAZED (UVALUE: <=6.0, SHGC: >0.74)

WATER COMMITMENTS

THE APPLICANT MUST COMPLY WITH THE COMMITMENTS LISTED BELOW IN CARRYING OUT THE DEVELOPMENT OF THE DWELLING.

FIXTURES: THE APPLICANT MUST INSTALL SHOWERHEADS WITH A MIN. RATING OF 4 STAR (>4.5<=6L/min).

THE APPLICANT MUST INSTALL TOILET FLUSHING SYSTEMS WITH A MIN. RATING OF 5 STAR. THE APPLICANT MUST INSTALL TAPS WITH A MIN. RATING OF 4 STAR IN THE KITCHEN.

THE APPLICANT MUST INSTALL BASIN TAPS WITH A MIN. RATING OF 4 STAR IN EACH BATHROOM.

ALTERNATIVE THE APPLICANT MUST INSTALL A RAINWATER TANK OF 2,000 LITRES MIN. TO REGULATORY REQUIREMENTS.

TO COLLECT RUNOFF FROM 85m2 ROOF AREA MIN. WATER SOURCE:

THE APPLICANT MUST CONNECT THE RAINWATER TANK TO:

- THE COLD WATER TAP THAT SUPPLIES EACH CLOTHES WASHER:

- AT LEAST ONE OUTDOOR TAP IN THE DEVELOPMENT

MAIN DWELLING BASIX CERTIFICATE COMMITMENTS:

THERMAL COMMITMENTS

THE APPLICANT MUST COMPLY WITH THE COMMITMENTS LISTED BELOW IN CARRYING OUT THE DEVELOPMENT OF THE DWELLING.

FLOOR, WALLS, CEILING/ROOF:

CONSTRUCTION ADD. INSULATION REQ'D. (R-VALUE) OTHER SPECIFICATIONS

FLOOR - CONCRETE SLAB ON GROUND

EXTERNAL WALL: BRICK VENEER 2.94 (OR 3.50 INCLUDING CONSTRUCTION)

EXTERNAL WALL: FRAMED / CLADDED 3.00 (OR 3.50 INCLUDING CONSTRUCTION)

INTERNAL WALL: SHARED WITH GARAGE 1.08 (OR 1.50 INCLUDING CONSTRUCTION)

CEILING & ROOF - FLAT CELLING - 55 (LIP) LINVENTII ATER

CEILING/PITCHED ROOF ROOF - FOIL BACKED BLANKET DARK (SOLAR ABSORBANCE >0.79)

ENERGY COMMITMENTS

THE APPLICANT MUST COMPLY WITH THE COMMITMENTS LISTED BELOW IN CARRYING OUT THE DEVELOPMENT OF THE DWELLING.

THE APPLICANT MUST INSTALL A GAS INSTANTANEOUS SYSTEM WITH A MIN. RATING OF 6 STARS

COOLING THE APPLICANT MUST INSTALL IN AT LEAST 1 LIVING AREA: 1 PHASE AIR CONDITIONING 4.5 STAR (COLD ZONE)

SYSTEM: THE APPLICANT MUST INSTALL IN ALL BEDROOMS: 1 PHASE AIR CONDITIONING 4.5 STAR (COLD ZONE)

THE APPLICANT MUST INSTALL IN AT LEAST 1 LIVING AREA: 1 PHASE AIR CONDITIONING 4.5 STAR (COLD ZONE) HEATING SYSTEM:

THE APPLICANT MUST INSTALL IN ALL BEDROOMS: 1 PHASE AIR CONDITIONING 4.5 STAR (COLD ZONE)

VENTILATION: IN AT LEAST 1 BATHROOM: INDIVIDUAL FAN. DUCTED TO FACADE OR ROOF: MANUAL SWITCH ON/OFF

KITCHEN: INDIVIDUAL FAN, DUCTED TO FACADE OR ROOF; MANUAL SWITCH ON/OFF LAUNDRY: INDIVIDUAL FAN. DUCTED TO FACADE OR ROOF: MANUAL SWITCH ON/OFF

ARTIFICIAL THE APPLICANT MUST ENSURE THAT A MINIMUM OF 80% OF LIGHT FIXTURES ARE FITTED WITH FLOURESCENT

LIGHTING:

OR LIGHT-EMITTING-DIODE (LED) LAMPS

NATURAL THE APPLICANT MUST PROVIDE NATURAL LIGHTING TO THE FOLLOWING; LIGHTING: - AT LEAST 3 BATHROOMS/TOILETS

THE APPLICANT MUST INSTALL A FIXED OUTDOOR CLOTHES DRYING LINE OTHER:

EACH REFRIGERATOR SPACE MSUT BE CONSTRUCTED SO THAT IS WELL VENTILATED

GLAZING REQUIREMENTS

THE APPLICANT MUST INSTALL ALL PROPOSED WINDOWS, GLAZED DOORS & SHADING DEVICES AS LISTED BELOW.

WINDOW / DOOR	ORIENTATION	SIZE	SHADING	TYPE
ENS	NORTH	0.9m x 0.9m	E: 600mm A/H: 150mm	ALUMINIUM, SINGLE GLAZED (UVALUE: <=6.0, SHGC: >0.74)
MAIN BED	NORTH	1.8m x 1.5m	E: 600mm A/H: 150mm	ALUMINIUM, SINGLE GLAZED (UVALUE: <=6.0, SHGC: >0.74)
LIVING	NORTH	2.0m x 2.1m	E: 600mm A/H: 150mm	ALUMINIUM, DOUBLE GLAZED (UVALUE: <=2.5, SHGC: >0.60)
LIVING	EAST	1.8m x 1.8m	E: 600mm A/H: 150mm	ALUMINIUM, DOUBLE GLAZED (UVALUE: <=2.5, SHGC: >060)
BED 2	EAST	1.5m x 1.5m	E: 600mm A/H: 150mm	ALUMINIUM, SINGLE GLAZED (UVALUE: <=6.0, SHGC: >0.74)
WC	EAST	0.9m x 0.6m	E: 600mm A/H: 150mm	ALUMINIUM, SINGLE GLAZED (UVALUE: <=6.0, SHGC: >0.74)
BATHROOM	EAST	0.9m x 1.5m	E: 600mm A/H: 150mm	ALUMINIUM, SINGLE GLAZED (UVALUE: <=6.0, SHGC: >0.74)
BED 3 (x2)	SOUTH	1.8m x 0.6m	E: 1300mm A/H: 0mm	ALUMINIUM, SINGLE GLAZED (UVALUE: <=6.0, SHGC: >0.74)

WATER COMMITMENTS

THE APPLICANT MUST COMPLY WITH THE COMMITMENTS LISTED BELOW IN CARRYING OUT THE DEVELOPMENT OF THE DWELLING.

FIXTURES: THE APPLICANT MUST INSTALL SHOWERHEADS WITH A MIN RATING OF & STAR (>& 5<=61 /min)

THE APPLICANT MUST INSTALL TOILET FLUSHING SYSTEMS WITH A MIN. RATING OF 4 STAR.

THE APPLICANT MUST INSTALL TAPS WITH A MIN. RATING OF 4 STAR IN THE KITCHEN THE APPLICANT MUST INSTALL BASIN TAPS WITH A MIN. RATING OF 4 STAR IN EACH BATHROOM.

ALTERNATIVE THE APPLICANT MUST INSTALL A RAINWATER TANK OF 2,000 LITRES MIN. TO REGULATORY REQUIREMENTS.

TO COLLECT RUNOFF FROM 163m2 ROOF AREA MIN. WATER SOURCE:

THE APPLICANT MUST CONNECT THE RAINWATER TANK TO:

- THE COLD WATER TAP THAT SUPPLIES EACH CLOTHES WASHER; - AT LEAST ONE OUTDOOR TAP IN THE DEVELOPMENT.

FINAL SUBMISSION

Date Description

11/07/24 ISSUED FOR QUOTING 6/09/24 |SSUED FOR QUOTING 30/09/24 FINAL SUBMISSION

NOTE:

ALL DRAWINGS TO BE READ IN CONJUCTION WITH

ALL SHEETS TO THIS SET OF PLANS

SEPERATE SPECIFICATION DOCUMENTS STRUCTURAL ENGINEERS DOCUMENTATION

PCA DOCUMENTS (WHERE APPLICABLE) - ALL RELEVANT CODES, STANDARDS &

BUILDING DESIGNERS ASSOCIATION OF AUSTRALIA

LYNCH BUILDING GROUP WOODS

> HOUSE & ATTACHED GRANNY FLAT AT LOT 24 MARSHFIELD LANE, MUDGEE



POSTAL: PO BOX 1298 Mudgee NSW 2850 CONTACT US:

† 02 6372 6054 projects@lynchbuildinggroup.com.au w www.lvnchbuildinggroup.com.au

Drawing Title: BASIX CERTIFICATE COMMITMENTS

Sheet 08 of 08 Design LBG Drawina Number Drawn G HACKETT

Check J.LYNCH

0535 - A08

Revision С