DELIVERY PROGRAM 2022/23-2025/26 OPERATIONAL PLAN 2022/23

Mid-Western Regional Council

MID-WESTERN REGIONAL COUNCIL



Contents

Welcome3	Expenditure1
Message from the Mayor4	Performance Measures1
Message from the General Manager5	Cash Reserves2
Your Council6	Key Themes in Community Strategic Plan2
Integrated Planning and Reporting7	Looking After Our Community2
Organisation Structure	Protecting Our Natural Environment7
Operational Plan Highlights9	Building A Strong Local Economy9
Financial Statements by Nature10	Connecting Our Region10
Revenue12	Good Government12
Revenue Policy13	Glossary14
Borrowings16	

MID-WESTERN REGIONAL COUNCIL


Address 86 Market St, Mudgee, NSW 2850 council@midwestern.nsw.gov.au **Email**

Telephone 02 6378 2850 Fax

02 6378 2815

Mayor **General Manager** Brad Cam

Councillor Des Kennedy



ACKNOWLEDGEMENT OF COUNTRY

Mid-Western Regional Council acknowledges the Wiradjuri people, the traditional custodians of the Wiradjuri Nation, we acknowledge people from other nations and language groups who have now made the Mid-Western Region their home, along with the descendants of the Wiradjuri Nation.

Welcome

More than 25,000 people call the Mid-Western Region home.

One of regional NSW's fastest growing areas, the region is the gateway to the Central West and Far West regions of the state. Just over 3 hours drive from Sydney and Newcastle, it is easily accessible and centrally located to other major regional centres.

Gulgong, Kandos, Mudgee and Rylstone townships are alive with visitors and families. The region has open spaces, parks and sporting facilities for activities and a large number of events held each year. Local markets celebrate culture by way of local produce and artisan creativity.

A key feature of the region's economy is its diversity. Business and investment is driven by five major industry sectors – agriculture, mining, construction, tourism and retail.

Each of these industries continues to provide job opportunities. The quality and diversity of the local labour force provides the region with a competitive edge.

Whilst the current labour force provides access to a wide range of skills and education levels, the future growth expected in the region will continue to increase the demand for new skills and qualifications.

Skilled workers such as engineers, builders, tradespeople, childcare and health professionals are likely to be in highest demand in the next three to five years.

Visitors to the region experience a real country community with heart, soul and spirit. Locals love the place they call home and are happy to share the surroundings with 691,000 visitors each year.

¹Gross Regional Product



Major Towns and Centres



Mudgee, Gulgong, Kandos and Rylstone

Major Industries



Agriculture, Mining, Tourism, Retail and Construction

Competitive Advantages



- Diverse and growing economic base
- Centrally located to Sydney, Newcastle and major regional centres in NSW
- Regular coach and air services
- Skilled workforce
- Strong business services sector
- Great lifestyle benefits
- Thriving tourism, arts and cultural sectors
- Adequate water supply

Message from the Mayor



I am proud to present the 2022/23 Operational Plan, the first for an all new Council, and one that sets out a clear path for Council spending over the next 12 months.

This budget represents \$91 million in capital expenditure with particular consideration given to maintaining existing service levels to our community. Population growth and meeting existing and future demand is a key consideration in this budget as well as the long term plan for Council. In contrast to other regional centres, our population continues to grow, with a 0.7% population increase between 2020 -2021, as well as a 4.9% increase in registered businesses. Over the next 12 months. Council has committed to the

following major projects to service this growth and our existing community:

- \$3.3 million towards the expansion of Mudgee Landfill
- \$2.9 million towards the Mudgee
 Headworks Water Augmentation to
 increase the Water Treatment Plant
 capacity to cater for town growth
- \$2.8 million towards the extension of the Mudgee Water Distribution Project to ensure water distribution mains are in place to meet new development
- \$2.75 million for the expansion of the Mudgee Valley Park and \$365,200 for the Rylstone Caravan Park upgrade to provide more beds and accommodate the growing tourism demand

It's fantastic to see a number of major projects reach completion, like the Mudgee Regional Art Gallery, and those soon to reach completion, like Glen Willow Stage Two, and I am pleased to confirm \$3 million has been committed towards the Glen Willow bridge looping to Putta Bucca Road.

This Operational Plan is the first of the new Council, elected in December 2021. The Council will serve a reduced term of less than three years after the previous Council term was extended to five years following the delay of Local Government Elections due to the COVID-19 pandemic.

We're certainly in a sound position as we look to the next 12 months, thanks to the diligence of our Finance Department. Your feedback on this plan is encouraged and submissions should be made to Council's General Manager during the 28-day public exhibition period.

DES KENNEDY

MAYOR

Message from the General Manager



This year's Operational Plan is accompanied by an all new Delivery Program 2022/23 – 2025/26 and the Towards 2040 Community Plan.

The Community Plan is Council's highest level strategic plan that has been created after months of extensive consultation with the community on where we are and where we would like to be. The Delivery Program is a four year plan that sets out actions to achieve these goals and the Operational Plan is an annual budget accounting for financials set aside for these projects and activities.

This year's Operational
Plan demonstrates a
strong commitment
to maintain existing
service levels across
Council's 70 business
units. As part of this,
Council continues
to maintain
and upgrade
infrastructure. One
example of this is a
\$4.4 million

commitment to the Rylstone and Kandos Sewer Augmentation to replace aged infrastructure and meet new EPA regulations.

Roads have always been, and continue to be, a major priority for Council with one of the goals in our Community Plan to deliver a high quality road network that is safe and efficient. To achieve this, Council has committed the following:

- \$2.3 million towards Hill End Road safety improvements
- \$1.7 million towards the seal extension of Coxs Creek Road
- \$1.3 million towards the Munghorn Gap road realignment and safety upgrade
- \$1.5 million towards the seal extension of Queens Pinch Road

As we plan for the future growth of our region some important documents have been funded for review including the Recreation Strategy and the Mudgee and Gulgong Urban Release Strategy. A further \$100,000 has been allocated towards an

Active Travel Network Plan, which will include the planning of cycleways and shared pathways to promote recreational walking and cycling.

The Operational Plan has been developed with consideration to Community Plan Proposals submitted by residents. Residents put forward a variety of submissions and Council has delivered on some of these requests with \$20,000 set aside for improvements to the Rylstone River Walk, and \$100,000 this year and \$216,000 ongoing annually for the Mid-Western Youth Services Program to provide youth-focused activities and events across the region.

Following the adoption of this Operational Plan, we will provide quarterly reporting on our progress, in addition to the Annual Report to outline achievements for the 2021/22 year.



Your Council

Mid-Western Regional Council is represented by nine Councillors including a Mayor elected every two years from within.

Councillors are usually elected to a four year term, however this current term has been shortened to less than three years (due to the postponement of the 2020 election to 2021 because of the pandemic). The elections that occurred in December 2021 saw 52 candidates nominated to serve the Mid-Western Region, with Councillors Des Kennedy, Paul Cavalier, Katie Dicker, Alex Karavas, Sam Paine, Robbie Palmer, Phil Stoddart, Peter Shelley, and Percy Thompson elected.

Council elected Clr Kennedy as Mayor, and Clr Paine as Deputy Mayor for the period January 2022 to January 2024.

The next mayor and deputy mayor election will occur in February 2024 with the term running until September 2024, when the next general election of councillors will be held.




















Integrated Planning and Reporting

The Mid-Western Region *Towards 2040* Community Plan is Council's highest level strategic plan and sets out the community's vision for the future - where we are, where we want to be and how we will get there. The Plan represents an opportunity to create and foster community based goals, values and aspirations - to drive a sustainable community that reconciles the economic, social, environmental and civic leadership priorities for the region.

TWO PLANS IN ONE

Delivery Program – Operational Plan

The Community Plan is supported by a four year Delivery Program; a Resourcing Strategy identifying the assets, people and funds required; an annual Operational Plan; and an end of term report on achievements. This suite of documents collectively forms Council's Integrated Planning and Reporting (IP&R) Framework.

The Delivery Program details all of the principal activities Council will undertake to achieve the goals established in the Community Plan. It has a fixed four year term aligned with the local government election cycle and is reviewed by the incoming Council within 9 months of an election.

The Operational Plan has been integrated into the Delivery Program and sets out the projects and activities to which Council is committed to over the coming financial year, with measures, time-frames, and responsibilities identified.

RELATIONSHIP OF THE VARIOUS PLANS IN THE INTEGRATED, PLANNING AND REPORTING FRAMEWORK

······ STRATEGIES ······

Community Strategic Plan Objectives





ACTIONS

TOWARDS 2040 INTEGRATED PLANNING AND REPORTING FRAMEWORK



Organisation Structure



Operational Plan Highlights



ROADS, BRIDGES AND FOOTPATHS

Council will invest \$30 million in roads, bridges and footpaths capital works in 2022/23:

- \$6.3 million as part of the three year \$25.6 million Dixons Long Point Crossing project
- \$3 million for the Bridge to Putta Bucca Road
- \$2.25 million for the last year of a four year \$5.18 million upgrade of Bylong Valley Way
- \$2.3 million for the final year of a \$4.97 million safety upgrade to Hill End Road
- \$1.3 million for the final year of a four year \$6.82 million upgrade of Wollar Road at Munghorn Gap
- \$5 million for seal extension works on local roads
- \$2 million for resheeting on unsealed local roads
- \$303,000 for footpaths works



SPORTS AND RECREATION INFRASTRUCTURE

- \$3.1 million as part of the two year \$5.7 million Putta Bucca Training Camp Facility
- \$700,000 for the Flirtation Hill Mudgee Plan works
- \$550,000 for refurbishments for field one at Glen Willow Regional Sporting Complex
- \$159,000 for an equipment upgrade at Robertson Park



ARTS AND CULTURE

 \$523,000 for completion of the \$8.1 million Mudgee Region Gallery and Cultural Precinct



WATER SUPPLY

- \$2.9 million for the Mudgee Water Headworks upgrade to meet future demand
- 2.8 million for the Mudgee Water Distribution to meet demands due to new development



CARAVAN PARKS

- \$2.75 million for the completion of the \$7.4 million expansion of the Mudgee Valley Park
- \$420,000 for the Cudgegong Waters Caravan Park kiosk and office
- \$365,000 for the completion of the \$449,000 upgrade at Rylstone Caravan Park amenities and grounds

Financial Statements by Nature

This table provides a summary of Council's budgeted income and expenditure for 2022/23 to 2025/26.

More detailed information on income and expenditure is provided in the following pages.

FINANCIAL ASSUMPTIONS

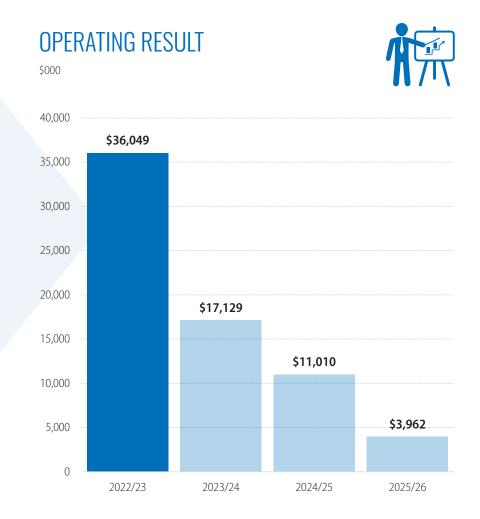
The 2022/23 budget projects total operating expenditure of \$79 million, and a capital works program of \$91 million. It shows a consistently sound financial position, and is structured around a financially sustainable long term position, whilst also increasing investment in renewal of existing infrastructure.

Council will be maintaining existing service levels whilst completing large multi-year grant funded capital projects and revising strategies in recreation and active travel networks to plan for the future.

The budget provides for a 0.7% increase in ordinary rates yield for the 2022/23 year, in line with the rate cap determined by the NSW Independent Pricing and Regulatory Tribunal (IPART).

\$'000s	2022/23	2023/24	2024/25	2025/26
Income				
Rates and Annual Charges	44,657	45,479	46,619	47,787
User Charges & Fees	16,740	17,263	17,661	17,969
Interest & Investment Revenue	1,404	1,314	1,253	1,312
Other Revenues	3,116	3,383	3,456	3,534
Grants & Contributions provided for Operating Purposes	9,928	13,934	14,718	15,313
Grants & Contributions provided for Capital Purposes	39,299	17,491	10,569	2,729
Total Income	115,144	98,865	94,275	88,645
Expenditure				
Employee Benefits & Oncosts	31,891	32,718	33,469	34,196
Borrowing Costs	651	718	681	641
Materials & Contracts	18,504	16,880	17,566	17,540
Depreciation & Amortisation	19,502	19,760	20,091	20,091
Impairment	0	0	0	0
Other Expenses	9,185	8,479	8,666	8,873
Net losses (gain) from the disposal of assets	(637)	3,182	2,793	3,341
Total Expenditure	79,096	81,736	83,265	84,683
Net Operating Result	36,049	17,129	11,010	3,962
Operating Result excluding Capital Grants & Contributions	(3,250)	(362)	441	1,233

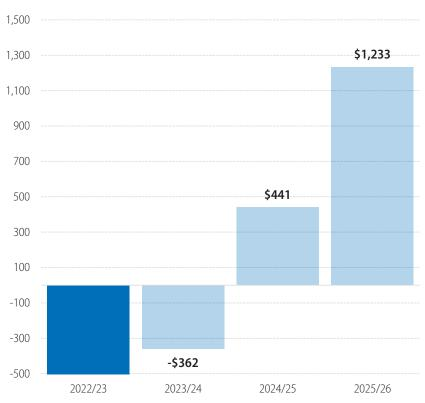
Financial statements by nature (cont'd)



OPERATING RESULT BEFORE CAPITAL

\$000





Revenue

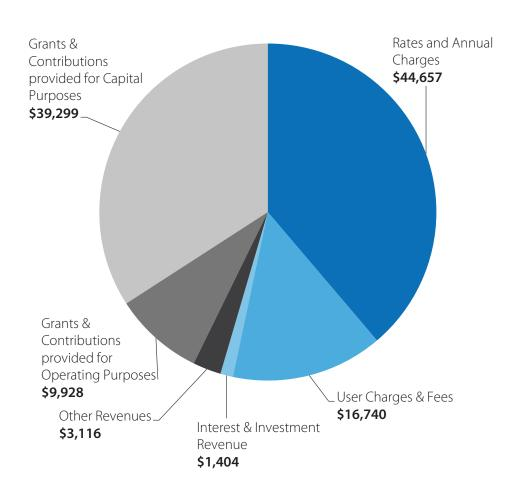
INCOME

Council receives money in the form of rates on residential, business, mining and farmland properties; interest on investment; government grants and subsidies; contributions from major industry; annual chargews for services like water, sewer and waste; and user charges and fees.

Council's primary source of income is from Rates and Annual Charges of \$44.7 million or 40% of total income.

Council generates a significant portion of revenue from fees and charges associated with the provision of services and facilities such as swimming pools; contract works; planning and building regulation; water consumption; and waste management. This amounts to \$16.7 million or 15% of total revenue.

Grants and contributions from Government and Industry continue to be an important funding source for provision of services to, and maintenance and construction of infrastructure for the community. Council estimates to receive a total of \$39 million or 34% in grants and contributions for 2022/23.



Total Income 2022/23 = \$115,144 ('000s)

Revenue Policy

RATES

The total income that can be raised from levying rates on property is capped by IPART, which has determined that NSW Council's may increase general income from rates by a maximum of 0.7% in 2022/23. The proposed rate model applies the full IPART capped increase of 0.7% evenly across all rating categories.

Rate assessments are based upon property valuations (ad valorem), with minimum amounts applied where appropriate. No base amounts apply to the proposed rate structure. Annual rate liability shall be calculated based on the latest valuations received from the NSW Valuer General. Upon registration of a new strata plan or deposited plan Council will re-rate the property(s) from the commencement of the following quarter of the rating year.

For rating purposes, land in the Mid-Western Region is categorised as Farmland, Residential, Business or Mining with further subcategories existing for Residential and Business.

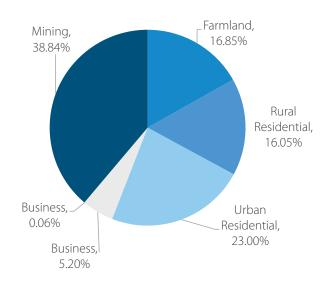
In February 2020 Council received from the NSW Valuer General updated land valuations with a base date of 1/7/2019 for all properties within our Local Government Area. The ad valorem amounts and the estimated yields cited in the table are compiled from these updated land values. After this time, Council may be issued with additional valuations as a result of objections or recent subdivision activity which could change the estimated yield from Ordinary rates.

		Minimum	Ad Valorem	Estimated
Category	Sub Category	Amount	(c in \$)	Yield
Farmland		\$713.74	0.445256	\$5,015,163
Rural Residential		\$713.74	0.625755	\$4,779,334
Urban Residential	Urban	\$713.74	0.625755	\$6,845,798
Business		\$713.74	0.845616	\$1,549,180
Business	Rylstone Aeropark	\$234.30	0.291816	\$18,436
Mining		\$713.74	2.240211	\$11,560,645
Estimated Total Yield from	Ordinary rates			\$29,768,556
		· · · · · · · · · · · · · · · · · · ·	· · · · · · · · · · · · · · · · · · ·	

NA:--:---

Ad Valarana

Fatiment and



Estimated Total Yield = \$29,768,556

Revenue Policy (cont'd)

SPECIAL RATES

Council will continue to levy a Special Rate for the Hunter Valley Catchment within the defined area.

Special Rate	Minimum Amount	Ad Valorem (c in \$)	Estimated Yield
Hunter Catchment Contribution	-	0.01	\$67,296
Estimated Total Yield from Special Rates			\$67,296

CHARGES

Council will levy various charges which are incorporated in the attached Fees and Charges schedule.

Water Charges 1.2

This charge will be levied on all rateable and non-rateable properties where the service is available.

Charge Type	Detail	Amount	Estimated Yield
Service Availability	20mm meter	\$173	
	25mm meter	\$270	
	32mm meter	\$443	
	40mm meter	\$692	¢1 704 422
	50mm meter	\$1,081	\$1,794,422
	80mm meter	\$2,768	
	100mm meter	\$4,325	
	150mm meter	\$9,731	
Usage - per kL	Residential	\$3.42	\$4,364,239
	Business	\$3.42	\$992,601
	Raw Water	\$1.41	\$8,852
	Standpipe	\$6.23	\$272,784

In relation to any multi-unit residential development, including any strata development, each unit will be levied a 20mm service availability charge. In relation to vacant land where a water meter is not connected, each property will be levied with a 20mm service availability charge.

² Charges are developed in conjunction with the Water 30 Year Financial Plan, which is compliant with the requirements of the State Government Best Practice Guidelines.

Revenue Policy (cont'd)

DOMESTIC WASTE MANAGEMENT INCLUDING TOWN RECYCLING

This charge will be levied on all rateable and non-rateable properties where the service is available

Charge Type	Detail	Amount	Yield
Service availability	All locations	\$315	\$2,534,196

Where there is more than one service, the annual charge will be multiplied by the number of services.

GENERAL WASTE DISPOSAL

This charge will be levied on all rateable and non-rateable properties. The charge is based on all waste management costs, less the cost of providing domestic waste management services and the cost of street and parks litter bins.

				Estimated
Charge Typ	oe	Detail	Amount	Yield
Service avai	lability	All locations	\$238	\$3,477,025

Where there is more than one service, the annual charge will be multiplied by the number of services¹.

BUSINESS WASTE MANAGEMENT INCLUDING TOWN RECYCLING

This charge will be levied on all rateable and non-rateable properties where the service is available.

Charge Type	Detail	Amount	Yield
Service availability	All locations	\$244	\$170,124

Where there is more than one service, the annual charge will be multiplied by the number of services.

SEWERAGE CHARGES

Estimated

This charge will be levied on all rateable and non-rateable properties where the service is available².

Charge Type	Detail	Amount	Estimated Yield
Service availability	Residential	\$944	\$6,850,013
	Non-Residential	\$527	\$367,557
Usage - Non Residential	Based on kLs of water that would reasonably be deemed to enter MWRC sewer schemes	\$3.02	\$725,437
Liquid Trade Waste	Category 1 Discharger	\$104	\$800
- Annual Charge	Category 2 Discharger	\$207	\$22,000
	Large Discharger	\$680	\$0
	Industrial Discharger	205-680	\$0
	Re-inspection Fee	\$100	\$0
Liquid Trade Waste - Category 1 without appropriate equipment	Per kilolitre	\$1.91	\$0
Liquid Trade Waste - Category 2 with appropriate equipment	Per kilolitre	\$1.91	\$30,573
Liquid Trade Waste - Category 2 without appropriate equipment	Per kilolitre	\$17.50	\$0

Except certain farmland property that can identify in the manner required by Council that they have a landholding that is comprised of multiple adjoining assessments, but with a lesser number of residences than assessments. They will be levied a charge for each residence on that holding.

² Charges are developed in conjunction with the Sewer 30 Year Financial Plan, which is compliant with the requirements of the State Government Best Practice Guidelines.

Borrowings

PROPOSED BORROWINGS

It is Council's intention to borrow money to support the following programmed works:

Project	Fund	2021/22	2022/23	2023/24	2024/25	2025/26
Solar Array	General	-	\$4,000,000	-	-	-
Mudgee Valley Park Expansion	General	5,000,000	\$2,400,000	-	-	-
New Tip Cell Construction	Waste	-	\$3,272,000	-	-	-
Rylstone & Kandos Sewer Augmentation	Sewer	-	-	\$5,000,000	-	-
West Mudgee Water Augmentation Extension	Water	-	-	-	\$3,000,000	-
Total		\$5,000,000	\$9,672,000	\$5,000,000	\$3,000,000	\$0

Funds are to be sourced from lending authorities approved by the Office of Local Government in accordance with the Ministerial Order on Borrowings. Security is in the form of a charge over Council's consolidated funds and income from any source.

Borrowings (cont'd)

EXISTING BORROWINGS

Purpose	Bank	Original Amount	Drawdown Date	Rate	Term	Annual Repayments	Maturity Date	Principal Out- standing at 30 June 2022	Proposed 2022/23	Proposed 2023/24	Proposed 2024/25	Proposed 2025/26
Water Fund - Mudgee Augmentation Project	CDA		29/06/2004			\$325,538	29/4/2024	\$600,893	\$310,072			1013/10
Water Fund - Mudgee Augmentation Project	CBA	\$900,000	10/06/2005	5.93% 2	20 years	\$76,934	28/4/2025	\$208,598	\$143,081	\$73,639		
General Fund - Saleyards Lane Subdivision ¹	TCorp	\$1,000,000	8/11/2019	2.02%	10 years	\$110,942	8/11/2029	\$768,515	\$672,615	\$574,768	\$474,935	\$373,074
General Fund - Swimming Pools	NAB	\$4,467,000	14/02/2013	5.52%	10 years	\$577,924	28/10/2022	\$281,180				
Sewer Fund - Mudgee Augmentation	NAB	\$9,765,844	14/02/2013	2.68% 2	20 years	\$841,050	31/12/2031	\$7,013,106	\$6,392,992	\$5,757,485	\$5,103,066	\$4,431,039
Total	\$	19,767,844				\$1,932,388		\$8,872,293	\$7,518,760	\$6,405,892	\$5,578,000	\$4,804,113

¹ Saleyards Lane Subdivision Loan proudly funded by the NSW Government's Low Cost Loans Initiative – enabling Council to receive a 50 per cent reimbursement of loan interest.

Expenditure

EXPENDITURE

Council continues to invest as much money as possible into the renewal of existing infrastructure to ensure it is in a satisfactory and serviceable condition.

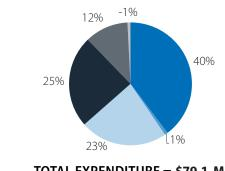
Council also continues to invest in new infrastructure to meet the demands of a growing community.

Council's major operating cash outflows include \$31.9 million (40%) employee benefits and oncosts for approximately 357 full time equivalent employees; materials and contractors \$18.5 million (23%); and other expenses such as electricity \$1.6 million, NSW RFS Levy \$1 million and insurances \$1.1 million.

ASSET MANAGEMENT

Council owns and maintains over half a billion dollars' worth of infrastructure including roads, parks, buildings, swimming pools, sports grounds, stormwater drainage, water and sewer networks, footpaths, buildings, and waste management facilities. These assets, which are used by the community every day, deteriorate over time, and require ongoing maintenance and renewal or replacement to keep them in a satisfactory condition.

OPERATING EXPENDITURE BEFORE CAPITAL



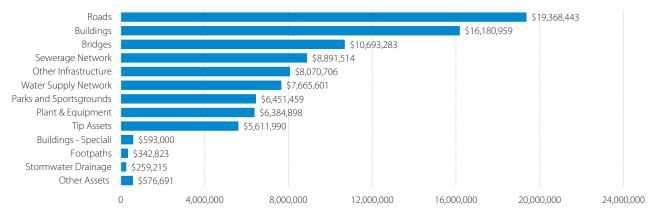
TOTAL EXPENDITURE = \$79.1 M

- Employee costsBorrowing costsDepreciation and amortisationOther expenses
- Materials and contracts Loss on disposal of assets

CAPITAL EXPENDITURE (\$000)



CAPITAL EXPENDITURE BY ASSET TYPE (\$000)



Performance Measures

OPERATING PERFORMANCE RATIO

This ratio measures operating expenditure against operating revenue. It is important to distinguish that this ratio is focusing on operating performance and hence capital grants and contributions, fair value adjustments and reversal of revaluation decrements are excluded.

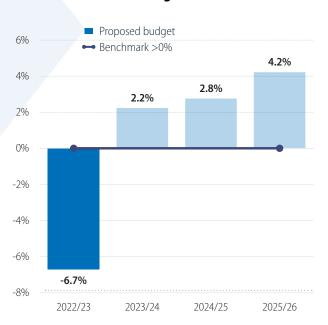
OWN SOURCE OPERATING REVENUE RATIO

This ratio measures fiscal flexibility. It is the degree of reliance on external funding sources such as operating grants and contributions. Council's financial flexibility is improved by a higher level of own source revenue.

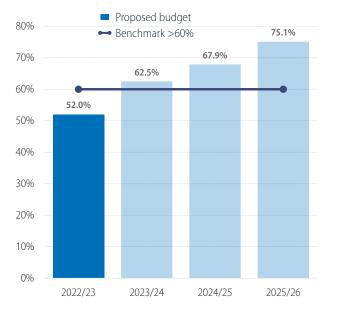
BUILDINGS AND INFRASTRUCTURE ASSET RENEWAL RATIO

This ratio assesses the rate at which assets are being renewed against the rate at which they are depreciating.

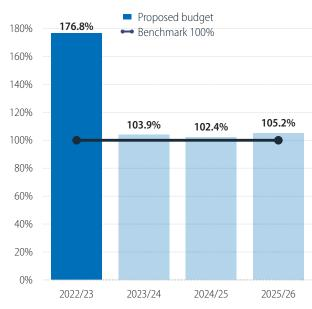
The benchmark is greater than 0%.



The benchmark is equal to or greater than 60%.



The benchmark is 100%.



^{*}All ratios exclude Water and Sewer funds as per the fit for future (FFTF) benchmarking.

Cash Reserves

INTERNALLY RESTRICTED RESERVES BALANCES

Internally Restricted Reserves are funds that Council has determined to use for a specific purpose. Council may resolve to change the purpose of these funds.

Closing Balance (\$'000)	Estimated 2021/22	Proposed 2022/23	Proposed 2023/24	Proposed 2024/25	Proposed 2025/26
Internal Reserves					
Employee Leave Entitlements	3,195	3,297	3,400	3,506	3,613
Land Development	1,151	4,442	4,442	4,442	4,442
Election	76	156	236	66	146
Plant Replacement	6,510	4,066	4,217	3,807	3,664
Asset Replacement	3,730	2,678	3,178	3,951	4,748
Capital Program	4,291	1,339	2,281	3,249	4,206
Livestock Exchange	34	34	34	34	34
State Roads Warranty	388	388	388	388	388
Future Fund	1,120	1,470	1,870	2,270	2,670
Community Plan	395	-	-	-	-
Seal Extension Program	2,239	1,554	1,154	754	354
Other Internal Restrictions	5,615	-	-	-	-
Total Internal Reserves	23,129	19,425	21,202	22,467	24,267

Cash Reserves (cont'd)

EXTERNALLY RESTRICTED RESERVES BALANCES

Externally Restricted Reserves are where legislation governs the use of the funds. These funds must be spent for the specific purpose defined and cannot be used by Council for general operations.

Closing Balance (\$'000)	Estimated 2021/22	Proposed 2022/23	Proposed 2023/24	Proposed 2024/25	Proposed 2025/26
External Reserves					
Waste	3,515	1,652	1,029	775	1,389
Sewer	11,243	6,634	593	1,779	2,683
Water	8,383	7,816	5,515	2,938	554
Community Services	77	77	77	77	77
Community Tenancy Scheme - Walter & Denison St Units	262	309	357	405	455
Family Day Care	99	56	12	-0	-0
Bequest - Simpkins Park	101	101	101	101	101
Community Transport Vehicle Replacement	310	310	310	310	310
Public Road Closure Compensation	1,080	1,080	1,080	1,080	1,080
Total External Reserves	25,070	18,035	9,073	7,465	6,648
TOTAL INTERNAL AND EXTERNAL RESERVES	48,199	37,460	30,275	29,932	30,915

Cash Reserves (cont'd)

OTHER EXTERNAL RESTRICTIONS

Council receives other income such as developer contributions and grant funding that must be used for the specific purpose in which it was received.

Closing Balance (\$'000)	Estimated 2021/22	Proposed 2022/23	Proposed 2023/24	Proposed 2024/25	Proposed 2025/26
Other External Restrictions					
Developer Contributions	5,418	5,000	5,277	5,558	5,846
Development Servicing Plan Water Supply	7,751	3,756	2,867	3,516	1,830
Development Servicing Plan Sewerage	4,206	3,451	1,224	1,502	1,786
Voluntary Planning Agreements	4,199	4,695	5,301	6,074	6,865
Total Developer Contributions	21,574	16,903	14,669	16,650	16,327
Unspent Funds					
Unspent Grants	550	597	645	694	744
Contract Liabilities	12,688	12,688	12,688	12,688	12,688
Total Unspent Funds	13,238	13,285	13,333	13,382	13,432
TOTAL OTHER RESTRICTIONS	34,812	30,188	28,002	30,032	29,759

Key Themes in Community Strategic Plan

The Towards 2040 Community Plan sets out the community vision for the future - where we are, where we want to be, how we will get there and how we know that we are there.

The Plan represents an opportunity for Council and the community to strategically create and foster sustainable communities that reflect local values and aspirations. It allows the community to define and reconcile the economic, social, cultural and environmental priorities for the region.

The Towards 2040 Community Plan was developed following an extensive consultation process in which over 1,500 residents participated in varying forms.

The key strategies and priorities identified are outlined below.

- 1.1 A safe and healthy community
- 1.2 Vibrant towns and villages
- 1.3 Effective and efficient delivery of infrastructure
- 1.4 Meet the diverse needs of the community and create a sense of belonging
- 3.1 A prosperous and diversified economy
- 3.2 An attractive business and economic environment
- 3.3 A range of rewarding and fulfilling career opportunities to attract and retain residents



- 2.1 Protect and enhance our natural environment
- 2.2 Provide total water cycle management
- 2.3 Live in a clean and environmentally sustainable way

- 4.1 High quality road network that is safe and efficient
- 4.2 Efficient connection of the region to major towns and cities
- 4.3 An active travel network within the region

- 5.1 Strong civic leadership
- 5.2 Good communications and engagement
- 5.3 An effective and efficient organisation

Looking After Our Community

Our planning framework of goals, strategies, and actions is built around five key themes.



LOOKING AFTER OUR COMMUNITY

Vibrant towns and villages with a rich history, a safe and healthy community, and strong sense of community pride
- a great place for families.



1.1

A safe and healthy community



1.2

Vibrant towns and villages



1.3

Effective and efficient delivery of infrastructure

1.4

Meet the diverse needs of the community and create a sense of belonging

Fire Protection – RFS

PLANNING STRATEGIES AND ACTIONS

Strategy 1.1.4

Work with key partners and the community to reduce crime, antisocial behaviour and improve community health and safety.

→ Work effectively with State Agency partners to maintain and enhance public safety.

Project

Participate in review of Emergency Plan as required.





Fire Protection – RFS | Budget

OPERATING EXPENDITURE

\$'000	2022/23	2023/24	2024/25	2025/26
Income				
Rates & Annual Charges	(6)	(6)	(6)	(7)
User Charges & Fees	0	0	0	0
Interest & Investment Revenue	0	0	0	0
Other Revenues	0	0	0	0
Grants & Contributions - Operating	370	378	388	397
Grants & Contributions - Capital	8,591	0	0	0
Gain (Loss) on Disposal of Assets	0	0	0	0
Total Income	8,955	372	381	391
Expenditure				
Employee Benefits & Oncosts	58	60	61	63
Borrowing Costs	0	0	0	0
Materials & Contracts	230	195	199	204
Depreciation & Amortisation	150	150	150	150
Other Expenses	946	957	976	1,000
Total Expenditure	1,384	1,361	1,387	1,417
Net Operating Surplus (Deficit)	7,571	(989)	(1,006)	(1,026)

Animal Control

PLANNING STRATEGIES AND ACTIONS

Strategy 1.1.4

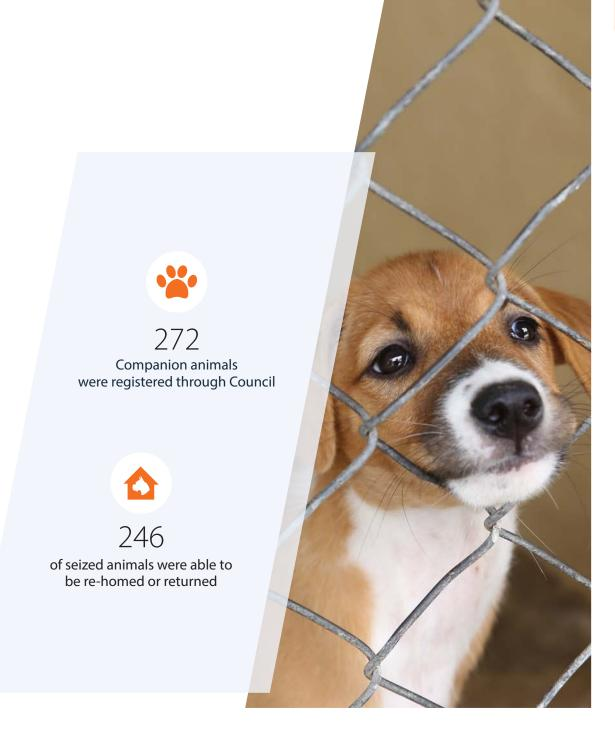
Work with key partners and the community to reduce crime, anti-social behaviour and improve community health and safety.

→ Effective animal control regulation.

Strategy 2.1.4

Control invasive plant and animal species.

→ Collaborate with agencies to manage feral animals.



Animal Control | Budget

OPERATING EXPENDITURE

\$'000	2022/23	2023/24	2024/25	2025/26
Income				
Rates & Annual Charges	0	0	0	0
User Charges & Fees	8	8	8	8
Interest & Investment Revenue	0	0	0	0
Other Revenues	77	78	79	81
Grants & Contributions - Operating	0	0	0	0
Grants & Contributions - Capital	0	0	0	0
Gain (Loss) on Disposal of Assets	0	0	0	0
Total Income	85	86	88	90
Expenditure				
Employee Benefits & Oncosts	185	188	192	196
Borrowing Costs	0	0	0	0
Materials & Contracts	67	67	69	70
Depreciation & Amortisation	5	5	5	5
Other Expenses	4	4	5	5
Total Expenditure	261	266	271	276
Net Operating Surplus (Deficit)	(176)	(180)	(183)	(187)



Emergency Services | Budget

PLANNING STRATEGIES AND ACTIONS

Strategy 1.1.4

Work with key partners and the community to reduce crime, antisocial behaviour and improve community health and safety.

→ Work effectively with State Agency partners to maintain and enhance public safety.

Project

Participate in review of Emergency Plan as required.



\$50k

Council's expected NSW SES levy



\$71k

Council's expected **NSW Fire and** Rescue Levy



Emergency Services | Budget

OPERATING EXPENDITURE

\$'000	2022/23	2023/24	2024/25	2025/26
Income				
Rates & Annual Charges	(1)	(1)	(1)	(1)
User Charges & Fees	0	0	0	0
Interest & Investment Revenue	0	0	0	0
Other Revenues	0	0	0	0
Grants & Contributions - Operating	79	0	0	0
Grants & Contributions - Capital	0	0	0	0
Gain (Loss) on Disposal of Assets	0	0	0	0
Total Income	78	(1)	(1)	(1)
Expenditure				
Employee Benefits & Oncosts	13	14	14	14
Borrowing Costs	0	0	0	0
Materials & Contracts	80	1	1	1
Depreciation & Amortisation	18	18	18	18
Other Expenses	124	127	130	133
Total Expenditure	235	159	162	166
Net Operating Surplus (Deficit)	(157)	(160)	(163)	(167)



Public Order and Safety Order

PLANNING STRATEGIES AND ACTIONS

Strategy 1.1.4

Work with key partners and the community to reduce crime, antisocial behaviour and improve community health and safety.


- Support and implement programs which aim to reduce antisocial behaviour.
- → Maintain clean and attractive streets and public spaces where people feel safe.



Public Order and Safety Order | Budget

OPERATING EXPENDITURE

\$'000	2022/23	2023/24	2024/25	2025/26
Income				
Rates & Annual Charges	0	0	0	0
User Charges & Fees	2	2	2	2
Interest & Investment Revenue	0	0	0	0
Other Revenues	57	58	59	60
Grants & Contributions - Operating	0	0	0	0
Grants & Contributions - Capital	0	0	0	0
Gain (Loss) on Disposal of Assets	0	0	0	0
Total Income	59	60	61	62
Expenditure				
Employee Benefits & Oncosts	179	183	186	190
Borrowing Costs	0	0	0	0
Materials & Contracts	13	13	13	13
Depreciation & Amortisation	1	1	1	1
Other Expenses	2	2	2	2
Total Expenditure	195	198	202	206
Net Operating Surplus (Deficit)	(136)	(139)	(141)	(144)



Public Health

PLANNING STRATEGIES AND ACTIONS

Strategy 1.1.4

Work with key partners and the community to reduce crime, antisocial behaviour and improve community health and safety.

→ Effective public health regulation and continuing education.



138

Fixed food premises inspected each year



Temporary food stalls inspected each year



Public Health | Budget

OPERATING EXPENDITURE

\$'000	2022/23	2023/24	2024/25	2025/26
Income				
Rates & Annual Charges	0	0	0	0
User Charges & Fees	140	141	144	147
Interest & Investment Revenue	0	0	0	0
Other Revenues	0	0	0	0
Grants & Contributions - Operating	0	0	0	0
Grants & Contributions - Capital	0	0	0	0
Gain (Loss) on Disposal of Assets	0	0	0	0
Total Income	140	141	144	147
Expenditure				
Employee Benefits & Oncosts	264	270	275	281
Borrowing Costs	0	0	0	0
Materials & Contracts	5	5	5	5
Depreciation & Amortisation	0	0	0	0
Other Expenses	46	46	47	48
Total Expenditure	315	321	327	334
Net Operating Surplus (Deficit)	(175)	(179)	(183)	(186)



Health Other

PLANNING STRATEGIES AND ACTIONS

Strategy 1.1.2

Work with key partners and the community to lobby for effective health services in our region.

Explore funding opportunities for improved health services and work in partnership with Western Local Area Health Network to promote health projects.

Strategy 1.1.3

Support networks, programs and facilities which promote health and wellbeing and encourage healthy lifestyles.

→ Promote and support programs aimed at increasing community health and wellbeing.



\$5.7k

Assistance provided to support rural doctors



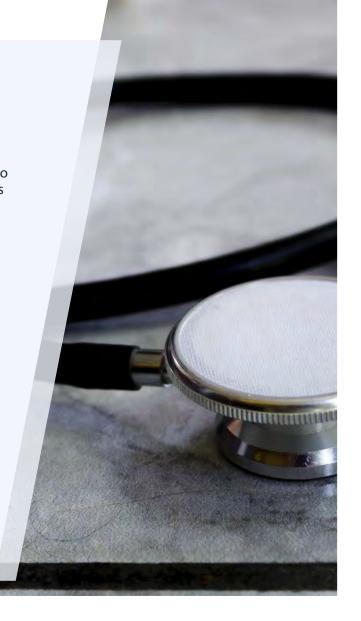
\$6.5k

University of Wollongong scholarship



\$30k

Healthy Communities program



Health Other | Budget

OPERATING EXPENDITURE

\$'000	2022/23	2023/24	2024/25	2025/26
Income				
Rates & Annual Charges	0	0	0	0
User Charges & Fees	0	0	0	0
Interest & Investment Revenue	0	0	0	0
Other Revenues	0	0	0	0
Grants & Contributions - Operating	0	0	0	0
Grants & Contributions - Capital	0	0	0	0
Gain (Loss) on Disposal of Assets	0	0	0	0
Total Income	0	0	0	0
Expenditure				
Employee Benefits & Oncosts	0	0	0	0
Borrowing Costs	0	0	0	0
Materials & Contracts	36	36	37	38
Depreciation & Amortisation	0	0	0	0
Other Expenses	7	7	7	7
Total Expenditure	42	43	43	44
Net Operating Surplus (Deficit)	(42)	(43)	(43)	(44)



Community Services Administration

PLANNING STRATEGIES AND ACTIONS

Strategy 1.2.4

Maintain and promote the aesthetic appeal of the towns and villages within the region.

→ Maintain and beautify civic open space and street access areas within towns and villages in the region.

Strategy 1.4.1

Support programs which strengthen the relationships between the range of community groups.

- → Work with lead agencies to ensure adequate provision of a range of services.
- → Promote volunteering through the community.



Community Services Administration | Budget

\$'000	2022/23	2023/24	2024/25	2025/26
Income				
Rates & Annual Charges	0	0	0	0
User Charges & Fees	0	0	0	0
Interest & Investment Revenue	0	0	0	0
Other Revenues	97	99	102	104
Grants & Contributions - Operating	236	128	130	133
Grants & Contributions - Capital	0	0	0	0
Gain (Loss) on Disposal of Assets	0	0	0	0
Total Income	333	227	232	237
Expenditure				
Employee Benefits & Oncosts	397	314	321	327
Borrowing Costs	0	0	0	0
Materials & Contracts	39	65	25	26
Depreciation & Amortisation	0	0	0	0
Other Expenses	56	50	52	53
Total Expenditure	492	429	397	406
Net Operating Surplus (Deficit)	(159)	(202)	(166)	(169)



Family Day Care

PLANNING STRATEGIES AND ACTIONS

Strategy 1.1.1

Maintain the provision of high quality, accessible community services that meet the needs of our community.

Provide comprehensive community support programs that embrace social justice, access and equity.

Project

Provide a Family Day Care Service.



Educators serving our region



Did you know?

Family Day Care services the Mid-Western Region, as well as Wellington




Children enrolled



Family Day Care | Budget

\$'000	2022/23	2023/24	2024/25	2025/26
Income				
Rates & Annual Charges	0	0	0	0
User Charges & Fees	106	107	109	112
Interest & Investment Revenue	0	0	0	0
Other Revenues	2	2	2	2
Grants & Contributions - Operating	510	515	525	537
Grants & Contributions - Capital	0	0	0	0
Gain (Loss) on Disposal of Assets	0	0	0	0
Total Income	618	624	637	651
Expenditure				
Employee Benefits & Oncosts	167	171	175	179
Borrowing Costs	0	0	0	0
Materials & Contracts	15	15	15	16
Depreciation & Amortisation	0	0	0	0
Other Expenses	474	478	488	499
Total Expenditure	655	664	678	694
Net Operating Surplus (Deficit)	(37)	(40)	(41)	(43)



Youth Services

PLANNING STRATEGIES AND ACTIONS

Strategy 1.4.1

Support programs which strengthen the relationships between the range of community groups.

Provide youth representation through the Youth Council.



Youth Services | Budget

\$'000	2022/23	2023/24	2024/25	2025/26
Income				
Rates & Annual Charges	0	0	0	0
User Charges & Fees	0	0	0	0
Interest & Investment Revenue	0	0	0	0
Other Revenues	0	0	0	0
Grants & Contributions - Operating	2	2	2	2
Grants & Contributions - Capital	0	0	0	0
Gain (Loss) on Disposal of Assets	0	0	0	0
Total Income	2	2	2	2
Expenditure				
Employee Benefits & Oncosts	104	106	108	110
Borrowing Costs	0	0	0	0
Materials & Contracts	212	110	108	106
Depreciation & Amortisation	0	0	0	0
Other Expenses	3	3	3	3
Total Expenditure	318	218	219	219
Net Operating Surplus (Deficit)	(316)	(216)	(216)	(216)



Aged and Disabled

PLANNING STRATEGIES AND ACTIONS

Strategy 1.1.1

Maintain the provision of high quality, accessible community services that meet the needs of our community.

→ Provide comprehensive community support programs that embrace social justice, access and equity.

Strategy 1.4.1

Support programs which strengthen the relationships between the range of community groups.

Provide meaningful employment to members of the disabled community.

Strategy 1.4.3

Provide equitable access to a range of places and spaces for all in the community.

→ Public facilities to be accessible.



9,451

Number of Meals on Wheels delivered in 2020/21*



4,753

Number of Community Transport trips completed in 2020/21



360,000+

kilometres travelled by **Community Transport**

* main, sweet, roast, sandwich, soup



Aged and Disabled | Budget

\$'000	2022/23	2023/24	2024/25	2025/26
Income				
Rates & Annual Charges	0	0	0	0
User Charges & Fees	145	147	151	154
Interest & Investment Revenue	0	0	0	0
Other Revenues	356	363	372	381
Grants & Contributions - Operating	508	519	532	545
Grants & Contributions - Capital	0	0	0	0
Gain (Loss) on Disposal of Assets	10	10	10	11
Total Income	1,019	1,040	1,064	1,090
Expenditure				
Employee Benefits & Oncosts	480	490	499	509
Borrowing Costs	0	0	0	0
Materials & Contracts	207	210	214	220
Depreciation & Amortisation	38	38	38	38
Other Expenses	364	372	381	390
Total Expenditure	1,089	1,109	1,133	1,158
Net Operating Surplus (Deficit)	(70)	(70)	(69)	(67)



Housing

PLANNING STRATEGIES AND ACTIONS

Strategy 1.2.3

Make available diverse, sustainable, adaptable and affordable housing options through effective land use planning.

→ Promote affordable housing options across the region.

Project

Provide funding to lease emergency housing for women and children leaving family violence.



\$97k

Partnering with Housing Plus for crisis accommodation in the region



Number of Council owned low cost units provided in the region



Housing | Budget

\$'000	2022/23	2023/24	2024/25	2025/26
Income				
Rates & Annual Charges	0	0	0	0
User Charges & Fees	0	0	0	0
Interest & Investment Revenue	0	0	0	0
Other Revenues	65	66	67	69
Grants & Contributions - Operating	0	0	0	0
Grants & Contributions - Capital	0	0	0	0
Gain (Loss) on Disposal of Assets	0	0	0	0
Total Income	65	66	67	69
Expenditure				
Employee Benefits & Oncosts	0	0	0	0
Borrowing Costs	0	0	0	0
Materials & Contracts	19	18	19	19
Depreciation & Amortisation	28	28	28	28
Other Expenses	98	100	103	105
Total Expenditure	145	147	150	153
Net Operating Surplus (Deficit)	(80)	(81)	(82)	(84)



Town Planning

PLANNING STRATEGIES AND ACTIONS

Strategy 1.2.1

Respect and enhance the historic character of our region and heritage value of our towns and villages.

- Review Development Control Plan.
- Heritage advisory services and heritage conservation.
- Support and assist preservation of important historical sites in the region.

Strategy 1.2.3

Make available diverse, sustainable, adaptable and affordable housing options through effective land use planning.

→ Ongoing monitoring of land release and development.



432

Development Applications assessed in 2020/21



Town Planning (cont'd)

PLANNING STRATEGIES AND ACTIONS

Strategy 1.2.4


Maintain and promote the aesthetic appeal of the towns and villages within the region.

→ Application of appropriate building and development controls to protect and enhance the natural and built environment in the region.



\$28.9k

Funding for local heritage conservation



Town Planning | Budget

\$'000	2022/23	2023/24	2024/25	2025/26
Income				
Rates & Annual Charges	0	0	0	0
User Charges & Fees	298	304	312	320
Interest & Investment Revenue	0	0	0	0
Other Revenues	0	0	0	0
Grants & Contributions - Operating	12	12	12	12
Grants & Contributions - Capital	0	0	0	0
Gain (Loss) on Disposal of Assets	0	0	0	0
Total Income	309	316	324	332
Expenditure				
Employee Benefits & Oncosts	1,338	1,365	1,391	1,419
Borrowing Costs	0	0	0	0
Materials & Contracts	241	192	195	199
Depreciation & Amortisation	0	0	0	0
Other Expenses	290	294	301	308
Total Expenditure	1,869	1,851	1,888	1,927
Net Operating Surplus (Deficit)	(1,559)	(1,535)	(1,564)	(1,595)



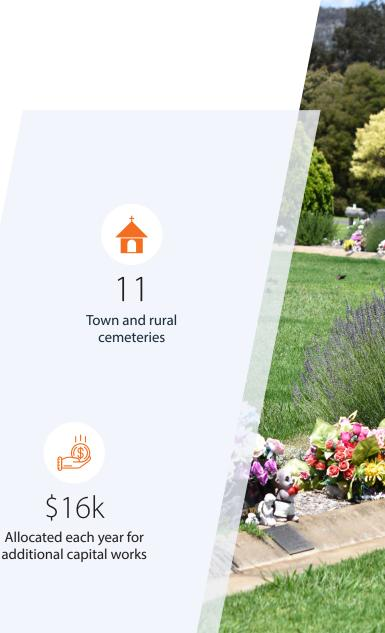
Public Cemeteries

PLANNING STRATEGIES AND ACTIONS

Strategy 1.3.1

Provide infrastructure and services to cater for the current and future needs of our community.

→ Manage and maintain cemeteries throughout the region.



additional capital works

Public Cemeteries | Budget

OPERATING EXPENDITURE

\$'000	2022/23	2023/24	2024/25	2025/26
Income				
Rates & Annual Charges	0	0	0	0
User Charges & Fees	300	303	309	316
Interest & Investment Revenue	0	0	0	0
Other Revenues	0	0	0	0
Grants & Contributions - Operating	0	0	0	0
Grants & Contributions - Capital	0	0	0	0
Gain (Loss) on Disposal of Assets	0	0	0	0
Total Income	300	303	309	316
Expenditure				
Employee Benefits & Oncosts	283	288	294	300
Borrowing Costs	0	0	0	0
Materials & Contracts	210	212	217	222
Depreciation & Amortisation	49	50	50	50
Other Expenses	117	118	120	123
Total Expenditure	659	668	681	694
Net Operating Surplus (Deficit)	(359)	(365)	(372)	(378)

\$'000	2022/23	2023/24	2024/25	2025/26
Gulgong Cemetery Road Upgrade	30	0	0	0
Cemetery Capital Program	16	17	17	17
Total	46	17	17	17


Public Conveniences

PLANNING STRATEGIES AND ACTIONS

Strategy 1.3.1

Provide infrastructure and services to cater for the current and future needs of our community.

→ Manage and maintain sportsgrounds, parks, reserves and playgrounds across the region.



Public Conveniences | Budget

OPERATING EXPENDITURE

\$'000	2022/23	2023/24	2024/25	2025/26
Income	'			
Rates & Annual Charges	0	0	0	0
User Charges & Fees	0	0	0	0
Interest & Investment Revenue	0	0	0	0
Other Revenues	0	0	0	0
Grants & Contributions - Operating	0	0	0	0
Grants & Contributions - Capital	0	0	50	0
Gain (Loss) on Disposal of Assets	0	0	0	0
Total Income	0	0	50	0
Expenditure				
Employee Benefits & Oncosts	0	0	0	0
Borrowing Costs	0	0	0	0
Materials & Contracts	71	72	73	75
Depreciation & Amortisation	9	9	10	10
Other Expenses	3	3	3	3
Total Expenditure	83	84	87	88
Net Operating Surplus (Deficit)	(83)	(84)	(37)	(88)

\$'000	2022/23	2023/24	2024/25	2025/26
Public Toilets - Mudgee Riverside Walking Track	0	0	100	0
Public Toilets - Rotary Park Kandos Upgrade	98	0	0	0
Public Toilets - Capital Upgrades - Budget Only	0	99	101	103
Total	98	99	201	103

Public Libraries

PLANNING STRATEGIES AND ACTIONS

Strategy 1.1.1

Maintain the provision of high quality, accessible community services that meet the needs of our community.

→ Provide customer focused library and information services.



Libraries in the Mid-Western Region



76,000+

Books borrowed
each year



Mobile Library

Servicing Cooks Gap | Ulan | Cooyal Wollar | Hargraves | Lue | Ilford Goolma



Public Libraries | Budget

OPERATING EXPENDITURE

\$'000	2022/23	2023/24	2024/25	2025/26
Income				
Rates & Annual Charges	0	0	0	0
User Charges & Fees	7	7	7	8
Interest & Investment Revenue	0	0	0	0
Other Revenues	34	35	36	36
Grants & Contributions - Operating	127	128	131	133
Grants & Contributions - Capital	0	0	0	0
Gain (Loss) on Disposal of Assets	0	0	0	0
Total Income	168	170	174	177
Expenditure				
Employee Benefits & Oncosts	831	844	861	878
Borrowing Costs	0	0	0	0
Materials & Contracts	215	219	223	228
Depreciation & Amortisation	236	240	245	245
Other Expenses	93	94	96	98
Total Expenditure	1,375	1,397	1,425	1,450
Net Operating Surplus (Deficit)	(1,207)	(1,227)	(1,252)	(1,272)

\$ '000	2022/23	2023/24	2024/25	2025/26
Library Books	95	95	97	99
Total	95	95	97	99

Community Centres

PLANNING STRATEGIES AND ACTIONS

Strategy 1.4.2

Support arts and cultural development across the region.

→ Provision of meeting and exhibition space.

Project

Promote the use of community buildings and make available at reasonable cost.



Community Centres | Budget

OPERATING EXPENDITURE

\$'000	2022/23	2023/24	2024/25	2025/26
Income	·			
Rates & Annual Charges	0	0	0	0
User Charges & Fees	0	0	0	0
Interest & Investment Revenue	0	0	0	0
Other Revenues	0	0	0	0
Grants & Contributions - Operating	0	0	0	0
Grants & Contributions - Capital	0	0	0	0
Gain (Loss) on Disposal of Assets	0	0	0	0
Total Income	0	0	0	0
Expenditure				
Employee Benefits & Oncosts	0	0	0	0
Borrowing Costs	0	0	0	0
Materials & Contracts	64	64	66	67
Depreciation & Amortisation	16	16	16	16
Other Expenses	24	24	24	25
Total Expenditure	103	104	106	108
Net Operating Surplus (Deficit)	(103)	(104)	(106)	(108)

\$ '000	2022/23	2023/24	2024/25	2025/26
Hargraves Court House Building - External Works	57	0	0	0
70 Court Street - Refurbishment Works	80	0	0	0
Total	137	0	0	0

Public Halls

PLANNING STRATEGIES AND ACTIONS

Strategy 1.3.1

Provide infrastructure and services to cater for the current and future needs of our community.

→ Manage, plan and maintain buildings and other assets across the region.

Strategy 1.4.2

Support arts and cultural development across the region.

→ Provision of meeting and exhibition space.

Project

Promote the use of community buildings and make available at reasonable cost.

Strategy 1.4.3

Provide equitable access to a range of places and spaces for all in the community.

- → Public facilities to be accessible.
- → Coordinate the provision of local community centres and halls for community use.



\$40k Mudgee Town Hall Upgrades



\$40k

Kandos Library and Hall **Upgrades**



Public Halls | Budget

OPERATING EXPENDITURE

\$'000	2022/23	2023/24	2024/25	2025/26
Income				
Rates & Annual Charges	0	0	0	0
User Charges & Fees	12	12	12	12
Interest & Investment Revenue	0	0	0	0
Other Revenues	54	55	56	57
Grants & Contributions - Operating	0	0	0	0
Grants & Contributions - Capital	20	0	0	0
Gain (Loss) on Disposal of Assets	(6)	0	0	0
Total Income	80	66	68	69
Expenditure				
Employee Benefits & Oncosts	0	0	0	0
Borrowing Costs	0	0	0	0
Materials & Contracts	105	106	109	111
Depreciation & Amortisation	192	194	196	196
Other Expenses	216	219	223	228
Total Expenditure	513	519	528	535
Net Operating Surplus (Deficit)	(433)	(453)	(460)	(466)

\$'000	2022/23	2023/24	2024/25	2025/26
Town Hall Theatre - Dressing Room Amenities Upgrade	40	0	0	0
Goolma Hall - Flooring & Window Refurb	20	0	0	0
Gulgong Men'S Shed - External Wall Replacement	35	0	0	0
Kandos Community Hall - Flooring Refurbishment	30	0	0	0
Rylstone Showground - Amenities Change Room Upgrade	45	0	0	0
Kandos Hall & Library - Toilets	40	0	0	0
Capital Upgrade - Rylstone Guide Hall Roof Replacement	25	0	0	0
Town Hall - External Brickwork	50	0	0	0
Cap Upgrd-Community Bld-Budget Only	0	278	283	290
Total	285	278	283	290

Swimming Pools

PLANNING STRATEGIES AND ACTIONS

Strategy 1.3.1

Provide infrastructure and services to cater for the current and future needs of our community.

→ Maintain and operate swimming pool centres across the region.

Project

Maintain and operate swimming pool facilities at Mudgee, Gulgong and Kandos in accordance with adopted service levels.

Project

Undertake capital upgrades and renewals to swimming pool facilities as per Capital Works Program.



pools operating in Mudgee, Gulgong and Kandos



115,000 estimated swimmers each year to attend Council's pools



\$105k

for capital upgrades each year to keep pool assets in good condition



Swimming Pools | Budget

OPERATING EXPENDITURE

\$'000	2022/23	2023/24	2024/25	2025/26
Income				
Rates & Annual Charges	0	0	0	0
User Charges & Fees	277	280	286	292
Interest & Investment Revenue	0	0	0	0
Other Revenues	13	13	13	13
Grants & Contributions - Operating	45	0	0	0
Grants & Contributions - Capital	0	0	0	0
Gain (Loss) on Disposal of Assets	0	0	0	0
Total Income	335	293	299	306
Expenditure				
Employee Benefits & Oncosts	655	668	681	695
Borrowing Costs	0	0	0	0
Materials & Contracts	500	413	421	430
Depreciation & Amortisation	238	239	241	241
Other Expenses	421	425	434	444
Total Expenditure	1,813	1,745	1,776	1,809
Net Operating Surplus (Deficit)	(1,478)	(1,452)	(1,478)	(1,504)

\$'000	2022/23	2023/24	2024/25	2025/26
Lighting Upgrade - Pools	50	0	0	0
Pool Shade Program	46	0	0	0
Kandos Pool - Externa Works	55	0	0	0
Gulgong/ Kandos Pool - Lockers	10	0	0	0
Cap Upgrd- Swimming Pools Budget Only	(0)	106	108	111
Total	161	106	108	111

Sporting Grounds

PLANNING STRATEGIES AND ACTIONS

Strategy 1.3.1

Provide infrastructure and services to cater for the current and future needs of our community.

- Review asset management plans and underpin with financial strategy.
- → Manage and maintain sportsgrounds, parks, reserves and playgrounds across the region.
- → Manage, plan and maintain buildings and other assets across the region.

\$7.4m Total project value of Putta Bucca Training



\$550k¹ Field 1 refurbishment at Glen Willow Sporting Complex



Number of sports grounds across the region



¹ Note: Review of Council's Recreation Strategy to meet community needs and industry trends

Sporting Grounds | Budget

OPERATING EXPENDITURE

\$'000	2022/23	2023/24	2024/25	2025/26
Income				
Rates & Annual Charges	0	0	0	0
User Charges & Fees	239	241	246	252
Interest & Investment Revenue	0	0	0	0
Other Revenues	38	38	39	40
Grants & Contributions - Operating	5	0	0	0
Grants & Contributions - Capital	3,938	2,853	628	0
Gain (Loss) on Disposal of Assets	(23)	(23)	(24)	(24)
Total Income	4,197	3,110	889	268
Expenditure				
Employee Benefits & Oncosts	713	727	741	756
Borrowing Costs	0	0	0	0
Materials & Contracts	1,535	1,483	1,497	1,531
Depreciation & Amortisation	697	711	712	712
Other Expenses	558	564	575	588
Total Expenditure	3,503	3,485	3,525	3,587
Net Operating Surplus (Deficit)	694	(375)	(2,636)	(3,319)

\$'000	2022/23	2023/24	2024/25	2025/26
Mudgee Showground - Equestrian Arena Shelter	0	0	500	0
Rylstone Showground Arena - Upgrade	30	300	0	0
Victoria Park Gulgong - Road And Car Park Seal	85	0	0	0
Victoria Park Gulgong - Storage Shed (Requires Grant)	30	0	0	0
Victoria Park Gulgong - Shot Put/Discus Replacement	25	0	0	0
Victoria Park Mudgee - Sight Screens & Seating	70	0	0	0
Mudgee Showgrounds - Road Rehab And Fencing	75	0	0	0
Walkers Oval Carpark Upgrades	20	0	0	0
Mudgee Showgrounds - Pathway Improvements	40	0	0	0
Putta Bucca Training Camp Facility - Stage3 (Requires Grant)	1,166	1,762	0	0
Putta Bucca Training Camp Facility -Stage 2	1,000	914	0	0
Putta Bucca Training Camp Facility - Stage 1	946	0	0	0
Rylstone & Kandos Dog Park	90	0	0	0
Glen Willow - Network Access Fibre Connectivity	120	0	0	0
Victoria Park Gulgong- Grandstand Improvements	20	0	0	0
Clandulla Recreation Park Amenities	120	0	0	0
Glen Willow Field One Refurbishment	550	0	0	0
Gulgong Tennis Courts	130	0	0	0
Capital Upgrade - Billy Dunn Grandstand	0	0	100	0
Victoria Park Mudgee - Fencing	60	0	0	0
Glen Willow Netball Area Bubbler (Requires Grant)	10	0	0	0
Mudgee Showground Tree Planting (Requires Grant)	20	0	0	0
Glen Willow Sports Ground Upgrades	300	0	0	0
Active Parks - Glen Willow Accessible Amenities Building	103	0	0	0
Total	5,010	2,976	600	0

Parks and Gardens

PLANNING STRATEGIES AND ACTIONS

Strategy 1.1.4

Work with key partners and the community to reduce crime, antisocial behaviour and improve community health and safety.

Support and implement programs which aim to reduce antisocial behaviour.

Project

Increase lighting and other safety initiatives in parks and gardens as per Capital Works Program.

Strategy 1.2.4

Maintain and promote the aesthetic appeal of the towns and villages within the region.

→ Maintain and beautify civic open spaces and street access areas within towns and villages in the region.

Strategy 1.3.1

Provide infrastructure and services to cater for the current and future needs of our community.

- Review asset management plans and underpin with financial strategy.
- → Manage and maintain sportsgrounds, parks, reserves and playgrounds across the region.



\$700k

Flirtation Hill Mudgee Master Plan works



\$159k Upgrade of Robertson Park Playground



70
Parks located across our region



Parks and Gardens | Budget

OPERATING EXPENDITURE

\$'000	2022/23	2023/24	2024/25	2025/26
Income				
Rates & Annual Charges	0	0	0	0
User Charges & Fees	3	3	3	3
Interest & Investment Revenue	0	0	0	0
Other Revenues	245	247	252	258
Grants & Contributions - Operating	0	0	0	0
Grants & Contributions - Capital	1,051	0	0	50
Gain (Loss) on Disposal of Assets	(47)	(23)	(24)	(24)
Total Income	1,252	227	231	286
Expenditure				
Employee Benefits & Oncosts	1,459	1,487	1,517	1,548
Borrowing Costs	0	0	0	0
Materials & Contracts	730	695	693	709
Depreciation & Amortisation	337	342	348	348
Other Expenses	209	212	216	221
Total Expenditure	2,735	2,736	2,774	2,825
Net Operating Surplus (Deficit)	(1,484)	(2,509)	(2,542)	(2,539)

CAPITAL EXPENDITURE

\$'000

7 000	2022/23	2025/2:	202 1,23	2025,20
Playground - Broadview Estate	0	100	0	0
Flirtation Hill Mudgee - Master Plan Works	700	0	0	0
Passive Park Signage Replacement	21	0	7	0
Mudgee Riverside - Walking Track Improvements	35	0	0	0
Bridge And Steps Replacement - Rylstone Common	40	0	0	0
Lawson Park Mudgee -Irrigation Renewal	30	0	0	0
Coronation Park Gulgong - Irrigation Renewal	30	0	0	0
Coronation Park Fence	35	0	0	0
Clandulla Mountain Bike Trail Development (Requires Grant)	645	0	0	0
Red Hill Capital Works	263	0	0	0
Irrigation Renewal Program	0	62	63	64
Playground Shading Program	152	34	34	35
Memorial Park Mudgee - Irrigation Renewal	20	0	0	0
Gilbey Park - Fencing	10	0	0	0
Apex Park Gulgong - Irrigation Renewal	20	0	0	0
Rotunda Park Kandos - Irrigation Renewal	21	0	0	0
Rylstone River Walk - Improvement	20	0	0	0
Sculptures Across The Region	27	27	28	29
Shade Sail - Mudgee Dog Park	12	12	0	0
Jack Tindale Park - Upgrade	40	0	0	0
Playground Equipment Upgrade - Budget Only	0	160	164	167
Playground - Broadhead Estate	0	100	0	0
Robertson Park - Equipment Upgrade	159	0	0	0
Mudgee Riverside Walking Track Playground	0	0	0	100
Red Hill - Pathway And Landscaping Upgrade	40	0	0	0
Total	2,320	495	296	395
* Project is dependent on successful grant funding				

2022/23 2023/24 2024/25 2025/26

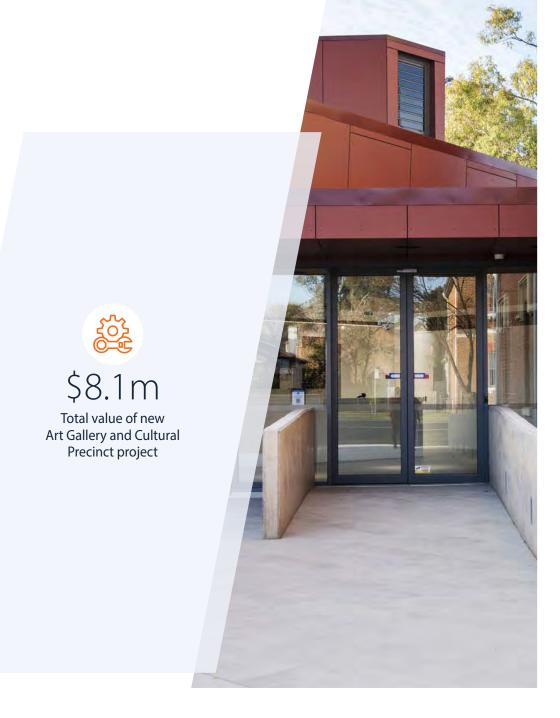
Art Galleries

PLANNING STRATEGIES AND ACTIONS

Strategy 1.4.2

Support arts and cultural development across the region.

- → Arts and cultural events promotion.
- → Provision of meeting and exhibition space.



Art Galleries | Budget

OPERATING EXPENDITURE

\$'000	2022/23	2023/24	2024/25	2025/26
Income				
Rates & Annual Charges	0	0	0	0
User Charges & Fees	20	20	21	21
Interest & Investment Revenue	0	0	0	0
Other Revenues	0	0	0	0
Grants & Contributions - Operating	50	51	52	54
Grants & Contributions - Capital	189	0	0	0
Gain (Loss) on Disposal of Assets	0	0	0	0
Total Income	259	71	73	75
Expenditure				
Employee Benefits & Oncosts	291	297	303	309
Borrowing Costs	0	0	0	0
Materials & Contracts	245	247	252	258
Depreciation & Amortisation	104	104	104	104
Other Expenses	98	99	101	104
Total Expenditure	738	747	760	774
Net Operating Surplus (Deficit)	(479)	(675)	(687)	(699)

\$'000	2022/23	2023/24	2024/25	2025/26
Art Gallery Facility	523	0	0	0
Total	523	0	0	0

Building Control

PLANNING STRATEGIES AND ACTIONS

Strategy 1.2.4

Maintain and promote the aesthetic appeal of the towns and villages within the region.

→ Application of appropriate building and development controls to protect and enhance the natural and built environment in the region.



248

Complying Development and Construction Certificate applications assessed in 2020/21



Did you know

If your premises has a swimming pool, you are required under the Swimming Pool Act 1992 to register it and obtain a valid pool compliance certificate prior to the sale or lease of the property



Swimming pool compliance certificates assessed and inspected in 2020/21



Building Control | Budget

\$'000	2022/23	2023/24	2024/25	2025/26
Income				
Rates & Annual Charges	0	0	0	0
User Charges & Fees	252	255	260	266
Interest & Investment Revenue	0	0	0	0
Other Revenues	47	47	48	49
Grants & Contributions - Operating	0	0	0	0
Grants & Contributions - Capital	0	0	0	0
Gain (Loss) on Disposal of Assets	0	0	0	0
Total Income	299	302	308	315
Expenditure				
Employee Benefits & Oncosts	1,061	1,082	1,104	1,108
Borrowing Costs	0	0	0	0
Materials & Contracts	63	64	65	67
Depreciation & Amortisation	0	0	0	0
Other Expenses	101	102	104	107
Total Expenditure	1,226	1,248	1,273	1,281
Net Operating Surplus (Deficit)	(927)	(946)	(965)	(966)



Urban Roads – Local (CBD streetscapes)

PLANNING STRATEGIES AND ACTIONS

Strategy 1.2.4

Maintain and promote the aesthetic appeal of the towns and villages within the region.

→ Maintain and beautify civic open spaces and street access areas within towns and villages in the region.

Project

Continue ongoing program of street beautification and tree planting.



CBD streetscape maintenance in 2022/23




\$120k

Town approach maintenance



\$7k Streetscape bins



Urban Roads - Local | Budget

\$'000	2022/23	2023/24	2024/25	2025/26
Income				
Rates & Annual Charges	0	0	0	0
User Charges & Fees	0	0	0	0
Interest & Investment Revenue	0	0	0	0
Other Revenues	0	0	0	0
Grants & Contributions - Operating	0	0	0	0
Grants & Contributions - Capital	0	0	0	0
Gain (Loss) on Disposal of Assets	0	0	0	0
Total Income	0	0	0	0
Expenditure				
Employee Benefits & Oncosts	262	267	273	278
Borrowing Costs	0	0	0	0
Materials & Contracts	225	227	231	237
Depreciation & Amortisation	0	0	0	0
Other Expenses	11	12	12	12
Total Expenditure	498	505	516	527
Net Operating Surplus (Deficit)	(498)	(505)	(516)	(527)



Protecting Our Natural Environment

Our planning framework of goals, strategies, and actions is built around five key themes.





2.1

Protect and enhance our natural environment



2.2

Provide total water cycle management

2.3

Live in a clean and environmentally sustainable way

Invasive Species

PLANNING STRATEGIES AND ACTIONS

Strategy 2.1.4

Control invasive plant and animal species.

→ Effective weeds management.

Project

Effective monitoring and management of priority weeds across the region.

Project

Ongoing community education on invasive species.

Project

Undertake weed control on roadsides and Council land.



820 Properties inspected in 2020/21



2,144

kilometres sprayed for invasive species in our region each year



Top 4

invasive species weeds affecting our region:

Serrated Tussock, Blackberry, Sticky Nightshade and Blue Heliotrope



Invasive Species | Budget

OPERATING EXPENDITURE

\$'000	2022/23	2023/24	2024/25	2025/26
Income				
Rates & Annual Charges	0	0	0	0
User Charges & Fees	0	0	0	0
Interest & Investment Revenue	0	0	0	0
Other Revenues	0	0	0	0
Grants & Contributions - Operating	202	204	208	212
Grants & Contributions - Capital	0	0	0	0
Gain (Loss) on Disposal of Assets	0	0	0	0
Total Income	202	204	208	212
Expenditure				
Employee Benefits & Oncosts	514	524	535	546
Borrowing Costs	0	0	0	0
Materials & Contracts	103	105	107	109
Depreciation & Amortisation	0	0	0	0
Other Expenses	47	48	49	50
Total Expenditure	664	677	690	705
Net Operating Surplus (Deficit)	(463)	(473)	(483)	(492)



Domestic Waste Management

PLANNING STRATEGIES AND ACTIONS

Strategy 2.3.1

Educate, promote and support the community in implementing waste minimisation strategies.

- Promote a philosophy of Reduce, Reuse, Recycle.
- Provide a domestic recycling and waste services for all residents through kerbside collection and rural waste transfer stations.

Project

Provide education on waste minimisation.

Project

Provide kerbside services and local recycling facilities.

Strategy 2.3.2

Work regionally to implement strategies that will enhance environmental outcomes in regards to waste management and minimisation.

- Participate in regional procurement contracts for waste services that provided added value.
- Participate in regional investigations for collaborative solutions to problem wastes types.



8,000

Households receive a weekly kerbside waste collection



Food Organics and Garden Organics collection is in its third year of service



>2,500

tonnes of FOGO collected for processing and diverted from landfill



Domestic Waste Management | Budget

OPERATING EXPENDITURE

\$'000	2022/23	2023/24	2024/25	2025/26
Income	·			
Rates & Annual Charges	2,607	2,700	2,802	2,880
User Charges & Fees	53	53	55	56
Interest & Investment Revenue	0	0	0	0
Other Revenues	0	0	0	0
Grants & Contributions - Operating	0	0	0	0
Grants & Contributions - Capital	0	0	0	0
Gain (Loss) on Disposal of Assets	0	0	0	0
Total Income	2,660	2,753	2,856	2,936
Expenditure				
Employee Benefits & Oncosts	161	164	168	172
Borrowing Costs	0	0	0	0
Materials & Contracts	1,015	1,025	1,046	1,069
Depreciation & Amortisation	0	0	0	0
Other Expenses	1,883	1,899	1,931	1,965
Total Expenditure	3,059	3,088	3,144	3,206
Net Operating Surplus (Deficit)	(399)	(334)	(288)	(270)



Other Waste Management

PLANNING STRATEGIES AND ACTIONS

Strategy 1.4.1

Support programs which strengthen the relationships between the range of community groups.

Provide meaningful employment to members of the disabled community.

Strategy 2.3.1

Educate, promote and support the community in implementing waste minimisation strategies.

- → Promote a philosophy of Reduce, Reuse, Recycle.
- → Provide a domestic recycling and waste services for all residents through kerbside collection and rural waste transfer stations.

Strategy 2.3.2

Work regionally to implement strategies that will enhance environmental outcomes in regards to waste management and minimisation.

- → Participate in regional procurement contracts for waste services that provided added value.
- → Participate in regional investigations for collaborative solutions to problem wastes types.



Other Waste Management | Budget

OPERATING EXPENDITURE

\$'000	2022/23	2023/24	2024/25	2025/26
Income				
Rates & Annual Charges	3,601	3,795	3,992	4,115
User Charges & Fees	3,108	3,138	3,195	3,116
Interest & Investment Revenue	41	34	38	55
Other Revenues	580	586	598	611
Grants & Contributions - Operating	366	370	377	386
Grants & Contributions - Capital	0	0	0	0
Gain (Loss) on Disposal of Assets	0	0	0	0
Total Income	7,697	7,924	8,200	8,283
Expenditure				
Employee Benefits & Oncosts	2,728	2,786	2,853	2,921
Borrowing Costs	23	23	23	24
Materials & Contracts	2,004	1,961	2,001	2,046
Depreciation & Amortisation	309	373	403	403
Other Expenses	1,018	1,029	1,050	1,074
Total Expenditure	6,081	6,173	6,331	6,469
Net Operating Surplus (Deficit)	1,616	1,751	1,869	1,815

\$'000	2022/23	2023/24	2024/25	2025/26
Hooklift Bins	0	0	65	0
New Weighbridge And Office	0	0	1,000	0
Recycling Plant Upgrades	0	550	0	0
Waste Sites Rehabilitation	2,340	650	150	155
New Recycling Bins	30	0	0	0
New Tip Cell Construction	3,272	200	0	0
Mudgee Waste Depot Upgrades	53	38	39	41
Rural Waste Depot Upgrades	340	185	0	190
Total	6,035	1,623	1,254	386

Street Cleaning

PLANNING STRATEGIES AND ACTIONS

Strategy 1.1.4

Work with key partners and the community to reduce crime, anti social behaviour and improve community safety.

→ Maintain clean and attractive streets and public spaces where people feel safe.

Project

Regular street cleaning and litter collection in town centres.



Rosmech

Street Cleaning | Budget

OPERATING EXPENDITURE

\$'000	2022/23	2023/24	2024/25	2025/26
Income				
Rates & Annual Charges	0	0	0	0
User Charges & Fees	0	0	0	0
Interest & Investment Revenue	0	0	0	0
Other Revenues	0	0	0	0
Grants & Contributions - Operating	0	0	0	0
Grants & Contributions - Capital	0	0	0	0
Gain (Loss) on Disposal of Assets	0	0	0	0
Total Income	0	0	0	0
Expenditure				
Employee Benefits & Oncosts	149	152	155	158
Borrowing Costs	0	0	0	0
Materials & Contracts	106	108	110	112
Depreciation & Amortisation	0	0	0	0
Other Expenses	97	98	100	102
Total Expenditure	352	357	364	372
Net Operating Surplus (Deficit)	(352)	(357)	(364)	(372)



Storm Water Drainage

PLANNING STRATEGIES AND ACTIONS

Strategy 2.2.5

Provide a water and sewer network that balances asset conditions with available resources and community needs.

Identify and plan future maintenance, renewals and upgrades for Council's stormwater assets.

Project

Effectively maintain existing drainage network including built infrastructure and overland drainage reserves.

Project

Update Mudgee Flood Study and Flood Management Plan.

Project

Identify and undertake culvert replacement and causeway improve program.



Storm Water Drainage | Budget

OPERATING EXPENDITURE

\$'000	2022/23	2023/24	2024/25	2025/26
Income				
Rates & Annual Charges	0	0	0	0
User Charges & Fees	0	0	0	0
Interest & Investment Revenue	0	0	0	0
Other Revenues	0	0	0	0
Grants & Contributions - Operating	0	0	0	0
Grants & Contributions - Capital	0	0	0	0
Gain (Loss) on Disposal of Assets	0	0	0	0
Total Income	0	0	0	0
Expenditure				
Employee Benefits & Oncosts	319	326	333	339
Borrowing Costs	0	0	0	0
Materials & Contracts	639	423	432	441
Depreciation & Amortisation	474	476	477	477
Other Expenses	222	225	229	234
Total Expenditure	1,655	1,449	1,470	1,492
Net Operating Surplus (Deficit)	(1,655)	(1,449)	(1,470)	(1,492)

\$'000	2022/23	2023/24	2024/25	2025/26
Drainage Capital Improvements	259	262	267	273
Total	259	262	267	273

Environmental Protection

PLANNING STRATEGIES AND ACTIONS

Strategy 2.1.1

Ensure land use planning and management enhances and protects biodiversity and natural heritage.

→ Manage environmental and cultural factors impacted by physical works on Council lands.

Strategy 2.1.3

Raise community awareness of environmental and biodiversity issues.

- Deliver projects which work towards protecting biodiversity and regeneration of native environment.
- → Work with schools to promote environmental awareness amongst students.



Capital works committed for Putta Bucca Wetlands



Environmental Protection (cont'd)

PLANNING STRATEGIES AND ACTIONS

Strategy 2.2.3

Protect and improve catchments across the region by supporting relevant agencies.

- Support relevant agencies with implementation of regional plans.
- → Continue riparian rehabilitation program along waterways.

Strategy 2.3.3

Support programs that create environmental awareness and promote sustainable living.

→ Build community awareness through environmental education.



Project highlights

Riverbed regeneration
Urban stream weed control
National Tree Day
Threatened species
seed bank
Community
education



Environmental Protection | Budget

OPERATING EXPENDITURE

\$'000	2022/23	2023/24	2024/25	2025/26
Income				
Rates & Annual Charges	0	0	0	0
User Charges & Fees	0	0	0	0
Interest & Investment Revenue	0	0	0	0
Other Revenues	33	33	34	34
Grants & Contributions - Operating	33	0	0	0
Grants & Contributions - Capital	399	0	0	0
Gain (Loss) on Disposal of Assets	0	0	0	0
Total Income	464	33	34	34
Expenditure				
Employee Benefits & Oncosts	141	144	147	150
Borrowing Costs	0	0	0	0
Materials & Contracts	188	155	158	161
Depreciation & Amortisation	0	0	0	0
Other Expenses	0	0	0	0
Total Expenditure	329	299	305	311
Net Operating Surplus (Deficit)	136	(267)	(271)	(276)

\$'000	2022/23	2023/24	2024/25	2025/26
Putta Bucca Wetlands Infrastructure - Capital	374	0	0	0
Putta Bucca Wetlands -Pathways And Car				
	25	0	0	0
Park (Requires Grant)				
Putta Bucca Wetlands Toilet	95	0	0	0
Putta Bucca Wetlands Capital	17	17	18	18
Total	511	17	18	18

^{*} Project is dependent on successful grant funding

Water Supply

PLANNING STRATEGIES AND ACTIONS

Strategy 2.2.1

Identify and implement innovative water conservation and sustainable water usage management practices.

- **→** Encourage reduced water consumption through Best Practice Pricing.
- → Implement water conservation and reuse programs.

Strategy 2.2.2

Maintain and manage water quantity and quality.

- → Achieve NSW Government Best Practice Management of Water Supply and Sewerage.
- → Identify and plan future maintenance, renewals and upgrades for Council's water supply infrastructure.



\$122m

Gross replacement value of water assets at 30 June 2021





317km water infrastructure

\$1.1m

invested to continue water main replacements



water treatment plants



Water Supply | Budget

OPERATING EXPENDITURE

\$'000	2022/23	2023/24	2024/25	2025/26
Income				
Rates & Annual Charges	1,740	1,782	1,826	1,880
User Charges & Fees	6,143	6,536	6,712	6,909
Interest & Investment Revenue	188	144	132	126
Other Revenues	2	2	2	2
Grants & Contributions - Operating	0	0	0	0
Grants & Contributions - Capital	876	0	0	0
Gain (Loss) on Disposal of Assets	(70)	(70)	(72)	(73)
Total Income	8,880	8,394	8,600	8,843
Expenditure				
Employee Benefits & Oncosts	2,121	2,168	2,220	2,274
Borrowing Costs	46	47	48	49
Materials & Contracts	1,723	1,597	1,629	1,665
Depreciation & Amortisation	1,949	1,959	2,055	2,055
Other Expenses	2,664	2,569	2,621	2,680
Total Expenditure	8,503	8,340	8,572	8,723
Net Operating Surplus (Deficit)	376	55	28	120

\$'000	2022/23	2023/24	2024/25	2025/26
Water Treatment Plant - Renewals	120	123	124	125
Raw Water Systems Renewals	21	22	22	23
Water Reservoir - Flirtation Hill Mudgee	0	105	0	105
Water Reservoir - Flirtation Hill Gulgong	0	0	250	2,000
Water Reservoir - Budget Only	0	1,525	0	0
Water Pump Station - Capital Renewals	175	101	101	102
Water Mains - Capital Budget Only	1,080	1,100	1,080	1,100
Water Telemetry	0	150	0	0
Water Augmentation - Rylstone & Kandos	500	2,500	3,000	0
Water Augmentation - West Mudgee Extension	2,800	0	3,000	3,280
Water Augmentation - Mudgee Headworks	2,872	0	0	0
Water New Connections	97	99	101	103
Total	7,666	5,724	7,678	6,838

Sewerage Services

PLANNING STRATEGIES AND ACTIONS

Strategy 2.2.1

Identify and implement innovative water conservation and sustainable water usage management practices.

- → Encourage reduced water consumption through Best Practice Pricing.
- Implement water conservation and reuse programs.

Strategy 2.2.2

Maintain and manage water quantity and quality.

Achieve NSW Government Best Practice Management of Water Supply and Sewerage.

Strategy 2.2.4

Maintain and manage waste water quality to meet Environmental Protection Agency (EPA) standards.

- Identify and plan future maintenance, renewals and upgrades for Council's sewerage treatment infrastructure.
- Improve and develop treatment options to ensure quality of waste water meets EPA standards.
- → Achieve NSW Government Best Practice Management of Water Supply and Sewerage.



\$120m

Gross replacement value of water assets at 30 June 2021



247km

Sewer infrastructure



\$4.4m

Rylstone and Kandos Sewer Augmentation



sewer treatment plants

Sewerage Services | Budget

OPERATING EXPENDITURE

\$'000	2022/23	2023/24	2024/25	2025/26
Income				
Rates & Annual Charges	7,192	7,391	7,594	7,823
User Charges & Fees	788	808	829	853
Interest & Investment Revenue	183	133	60	86
Other Revenues	35	35	36	37
Grants & Contributions - Operating	0	0	0	0
Grants & Contributions - Capital	720	0	0	0
Gain (Loss) on Disposal of Assets	(159)	(161)	(164)	(168)
Total Income	8,758	8,207	8,356	8,631
Expenditure				
Employee Benefits & Oncosts	1,840	1,879	1,924	1,971
Borrowing Costs	190	192	196	200
Materials & Contracts	1,419	1,001	1,020	1,041
Depreciation & Amortisation	1,668	1,779	1,787	1,787
Other Expenses	2,365	2,389	2,436	2,491
Total Expenditure	7,482	7,240	7,363	7,490
Net Operating Surplus (Deficit)	1,276	968	993	1,140

\$'000	2022/23	2023/24	2024/25	2025/26
Sewer Treatment Works - Gulgong Stp Spill-				
	30	0	0	0
way				
Sewer Treatment Works - Renewals	62	64	65	67
Decommission Old Rylstone/Kandos Stw	0	0	0	200
Sewer Pump Station - Racecourse Mudgee	125	0	0	0
Sewer Pump Station - Capital Renewals	1,130	77	79	80
Rising Main Ulan Rd To Putta Bucca	387	0	0	0
Sewer Mains - Capital Budget Only	1,745	950	970	1,000
Sewer Telemetry	0	150	0	49
Sewer Augmentation - Mudgee	1,000	2,500	0	0
Sewer Augmentation - Rylstone & Kandos	4,375	12,000	0	0
Sewer New Connections	38	38	39	40
Total	8,892	15,779	1,153	1,436

Building A Strong Local Economy

Our planning framework of goals, strategies, and actions is built around five key themes.



BUILDING A STRONG LOCAL ECONOMY

A prosperous and diversified economy delivering lifestyle benefits to the community through employment, income and sustainable economic growth



3.1

A prosperous and diversified economy



3.2

An attractive business and economic environment



A range of rewarding and fulfilling career opportunities to attract and retail residents

Caravan Parks

PLANNING STRATEGIES AND ACTIONS

Strategy 3.1.1

Support the attraction and retention of a diverse range of businesses and industries.

→ Promote the region to target businesses that complement key local industries.



\$795k

Upgrade to Cudgegong Waters Park kiosk, office and public toilets



\$2.75m

Completing the expansion of Mudgee Valley Park



Council owned caravan parks



Caravan Parks | Budget

OPERATING EXPENDITURE

\$'000	2022/23	2023/24	2024/25	2025/26
Income				
Rates & Annual Charges	0	0	0	0
User Charges & Fees	2,450	2,480	2,529	2,586
Interest & Investment Revenue	0	0	0	0
Other Revenues	156	168	181	185
Grants & Contributions - Operating	0	0	0	0
Grants & Contributions - Capital	877	0	0	0
Gain (Loss) on Disposal of Assets	0	0	0	0
Total Income	3,484	2,647	2,710	2,771
Expenditure				
Employee Benefits & Oncosts	585	596	608	620
Borrowing Costs	369	336	306	273
Materials & Contracts	427	425	433	443
Depreciation & Amortisation	241	241	241	241
Other Expenses	267	270	275	282
Total Expenditure	1,889	1,868	1,863	1,858
Net Operating Surplus (Deficit)	1,595	780	847	912

\$'000	2022/23	2023/24	2024/25	2025/26
Mudgee Valley Park - Shade Over Pool	0	22	0	0
Mudgee Valley Park - Caretaker House Renovation	0	50	0	0
Mudgee Valley Park Expansion Roads	350	0	0	0
Cudgegong Waters - Public Toilets	375	0	0	0
Mudgee Valley Park Expansion	2,400	0	0	0
Cudgegong Waters Park House	230	0	0	0
Cudgegong Waters Park Camp Kitchen (Requires Grant)	60	0	0	0
Rylstone Caravan Park - Capital	365	0	0	0
Cudgegong Waters Caravan Park - Kiosk & Office	420	0	0	0
Total	4,200	72	0	0

^{*} Project is dependent on successful grant funding

Tourism and Area Promotions

PLANNING STRATEGIES AND ACTIONS

Strategy 1.4.2

Support arts and cultural development across the region.

Arts and cultural events promotion.

Strategy 3.1.1

Support the attraction and retention of a diverse range of businesses and industries.

- → Work with Mudgee Region Tourism (MRT) to identify target markets and promote the region.
- Develop existing events in the region and attract new event proponents to hold major events and festivals in the region.



Tourism and Area Promotions | Budget

OPERATING EXPENDITURE

\$'000	2022/23	2023/24	2024/25	2025/26
Income	·			
Rates & Annual Charges	0	0	0	0
User Charges & Fees	(46)	(46)	(47)	(48)
Interest & Investment Revenue	0	0	0	0
Other Revenues	493	497	507	519
Grants & Contributions - Operating	185	135	136	195
Grants & Contributions - Capital	0	0	0	0
Gain (Loss) on Disposal of Assets	0	0	0	0
Total Income	632	587	596	665
Expenditure				
Employee Benefits & Oncosts	99	101	104	106
Borrowing Costs	0	0	0	0
Materials & Contracts	1,649	1,656	1,674	1,573
Depreciation & Amortisation	3	6	8	8
Other Expenses	283	286	291	296
Total Expenditure	2,035	2,049	2,076	1,982
Net Operating Surplus (Deficit)	(1,403)	(1,463)	(1,480)	(1,317)

\$'000	2022/23	2023/24	2024/25	2025/26
Digital Signage	81	82	84	86
Total	81	82	84	86

Industrial Development Promotion

PLANNING STRATEGIES AND ACTIONS

Strategy 3.1.1

Support the attraction and retention of a diverse range of businesses and industries.

- Promote the region to target businesses that complement key local industries.
- → Work with business and industry groups to facilitate business development workshops for existing businesses in the region.
- → Establish a process of capturing and monitoring relevant economic data to identify opportunities, trends and needs of local businesses.
- → Work with the community to identify economic development opportunities.

Strategy 3.1.2

Encourage the development of a skilled and flexible workforce to satisfy local industry and business requirements.

- → Work with business and industry groups to identify the main skills shortage areas.
- → Encourage workers to move to the region for employment opportunities where skills shortages exist.



Industrial Development Promotion (cont'd)

PLANNING STRATEGIES AND ACTIONS

Strategy 3.2.1

Promote the region as a great place to live, work, invest and visit.

Provide brand leadership, market the region's competitive advantages and investment opportunities.

Strategy 3.2.2

Provide leadership on economic development initiatives and identify resources and infrastructure required to drive investment and economic growth in the region.

Promote the development of infrastructure at the Mudgee Airport as an opportunity for business expansion in the aviation industry.

Strategy 3.3.1

Support projects that create new jobs in the region and help to build a diverse and multi-skilled workforce.

→ Work with lead agencies for employment to identify trends and discuss issues impacting employment.

Strategy 3.3.2

Build strong linkages with institutions providing education, training and employment pathways in the region.

→ Work with key stakeholders for education in the region to identify opportunities for economic growth.



Industry action plans

Key industry action plans for the future



Industrial Development Promotion | Budget

OPERATING EXPENDITURE

\$'000	2022/23	2023/24	2024/25	2025/26
Income				
Rates & Annual Charges	0	0	0	0
User Charges & Fees	0	0	0	0
Interest & Investment Revenue	0	0	0	0
Other Revenues	0	0	0	0
Grants & Contributions - Operating	10	0	0	0
Grants & Contributions - Capital	0	0	0	0
Gain (Loss) on Disposal of Assets	0	0	0	0
Total Income	10	0	0	0
Expenditure				
Employee Benefits & Oncosts	6	6	6	6
Borrowing Costs	0	0	0	0
Materials & Contracts	45	35	36	36
Depreciation & Amortisation	0	0	0	0
Other Expenses	298	301	307	314
Total Expenditure	348	341	348	356
Net Operating Surplus (Deficit)	(338)	(341)	(348)	(356)



Saleyards and Markets

PLANNING STRATEGIES AND ACTIONS

Strategy 3.1.1

Support the attraction and retention of a diverse range of businesses and industries.

Promote the region to target businesses that complement key local industries.



5,000 sheep sold each year



\$11k replace post and rails



Saleyards and Markets | Budget

OPERATING EXPENDITURE

\$'000	2022/23	2023/24	2024/25	2025/26
Income				
Rates & Annual Charges	(0)	(0)	(0)	(0)
User Charges & Fees	313	316	322	329
Interest & Investment Revenue	0	0	0	0
Other Revenues	1	1	1	1
Grants & Contributions - Operating	0	0	0	0
Grants & Contributions - Capital	0	0	0	0
Gain (Loss) on Disposal of Assets	0	0	0	0
Total Income	313	316	322	330
Expenditure				
Employee Benefits & Oncosts	92	93	95	97
Borrowing Costs	0	0	0	0
Materials & Contracts	67	68	69	71
Depreciation & Amortisation	74	74	74	74
Other Expenses	110	111	113	115
Total Expenditure	343	346	352	358
Net Operating Surplus (Deficit)	(30)	(30)	(29)	(28)

\$'000	2022/23	2023/24	2024/25	2025/26
Saleyards - Post And Rail Replacement	11	11	11	11
Total	11	11	11	11

Real Estate Development

PLANNING STRATEGIES AND ACTIONS

Strategy 3.2.1

Promote the region as a great place to live, work, invest and visit.

Provide brand leadership, market the region's competitive advantages and investment opportunities.

Strategy 5.3.3

Prudently manage risks associated with all Council activities.

Provide long term financial sustainability through sound financial management.



\$705k property rental revenue anticipated



Real Estate Development | Budget

OPERATING EXPENDITURE

\$'000	2022/23	2023/24	2024/25	2025/26
Income				
Rates & Annual Charges	0	0	0	0
User Charges & Fees	0	0	0	0
Interest & Investment Revenue	0	0	0	0
Other Revenues	706	713	727	743
Grants & Contributions - Operating	0	0	0	0
Grants & Contributions - Capital	0	0	0	0
Gain (Loss) on Disposal of Assets	4,025	0	0	0
Total Income	4,731	713	727	743
Expenditure				
Employee Benefits & Oncosts	0	0	0	0
Borrowing Costs	0	0	0	0
Materials & Contracts	207	48	49	50
Depreciation & Amortisation	86	86	86	86
Other Expenses	28	28	29	30
Total Expenditure	321	162	163	165
Net Operating Surplus (Deficit)	4,410	551	564	578



Connecting Our Region

Our planning framework of goals, strategies, and actions is built around five key themes.



CONNECTING OUR REGION

Linking towns and villages across our region, and connecting our region to the rest of NSW



4.1

High quality road network that is safe and efficient



4.2

Efficient connection of the region to major towns and cities



An active travel network within the region

Urban Roads - Local

PLANNING STRATEGIES AND ACTIONS

Strategy 4.1.1

Provide traffic management solutions that promote safer local roads and minimise traffic congestion.

- → Work with Transport for NSW to improve road safety.
- Regulate effective and appropriate user activities on the road network.
- → Participate in relevant regional transport committees and working parties.

Strategy 4.1.2

Provide a roads network that balances asset conditions with available resources and community needs.

Implement the works program in accordance with the Roads Asset Management Plan.





\$362k

Operating Expenditure: surface repair, linemarking, inspections, sign and guidepost maintenance, litter collection and vegetation control



\$1.4 m resealing, pavement rehabilitation, widening and guardrail installation



Urban Roads – Local | Budget

OPERATING EXPENDITURE

\$'000	2022/23	2023/24	2024/25	2025/26
Income				
Rates & Annual Charges	0	0	0	0
User Charges & Fees	0	0	0	0
Interest & Investment Revenue	0	0	0	0
Other Revenues	0	0	0	0
Grants & Contributions - Operating	0	0	0	0
Grants & Contributions - Capital	0	0	0	0
Gain (Loss) on Disposal of Assets	0	0	0	0
Total Income	0	0	0	0
Expenditure				
Employee Benefits & Oncosts	262	267	273	278
Borrowing Costs	0	0	0	0
Materials & Contracts	225	227	231	237
Depreciation & Amortisation	0	0	0	0
Other Expenses	11	12	12	12
Total Expenditure	498	505	516	527
Net Operating Surplus (Deficit)	(498)	(505)	(516)	(527)

CAPITAL EXPENDITURE

\$'000	2022/23	2023/24	2024/25	2025/26
Urban Roads Land Matters Capital	15	15	15	16
Kerb And Gutter Replacement Kandos & Rylstone	100	0	0	0
Urban Sealing - Bruce Road	402	0	0	0
Resheeting - Urban Roads	11	11	11	11
Urban Reseals - Tongbong Street Rylstone	14	0	0	0
Urban Reseals - Short Street - Rylstone	18	0	0	0
Urban Reseals - Louee Street Rylstone	36	0	0	0
Urban Reseals - Cudgegong Street Rylstone	21	0	0	0
Urban Reseals - Rayner Street Mudgee	10	0	0	0
Urban Reseals - Mulgoa Way Mudgee	15	0	0	0
Urban Reseals - Menchin Street Mudgee	13	0	0	0
Urban Reseals - Lang Street Mudgee	15	0	0	0
Urban Reseals - Horatio Street Mudgee	20	0	0	0
Urban Reseals - Hardy Crescent Mudgee	19	0	0	0
Urban Reseals - Grant Street Mudgee	10	0	0	0
Urban Reseals - Cassin Lane Mudgee	10	0	0	0
Urban Reseals - Mclachlan Street - Kandos	12	0	0	0
Urban Reseals - Crown Street Kandos	21	0	0	0
Urban Reseals - Bent Street Kandos	22	0	0	0
Urban Reseals - Wynella Street Gulgong	14	0	0	0
Urban Reseals - Nandoura Street Gulgong	27	0	0	0
Urban Reseals - Anderson Street Gulgong	16	0	0	0
Urban Rehab - Short Street	30	0	0	0
Urban Rehab - Lovejoy Street Mudgee	30	0	0	0
Urban Rehab - Lawson/Short Street Intersection Mudgee	105	0	0	0
Urban Rehab - Broadhead Rd Springfl	150	0	0	0
Urban Heavy Patching	21	21	22	22
Urban Roads Kerb & Gutter Capital	17	17	18	18
Urban Road Rehabs - Budget Only	0	281	329	318
Urban Reseals - Saleyards Ln Gulgong	14	0	0	0
Urban Reseals - Inglis St Mudgee	32	0	0	0
Urban Reseal - Mortimer Street Mudgee	39	0	0	0
Urban Reseal - Medley Street	10	0	0	0
Urban Reseals - Jacques Street Kandos	39	0	0	0
Reseal - Henry Bayley Drive	23	0	0	0
Urban Reseal - Dabee Rd	12	0	0	0
Urban Reseals - Barnett Street Wollar	13	0	0	0
Urban Reseals - Barigan Street Wollar	14	0	0	0
Urban Reseals - Belmore St Mudgee	15	0	0	0
Urban Reseals - Budget Only	0	675	689	704
Streetscape - Street Bins	7	7	7	7
Street Scape Improvements	31	31	31	32
<u>Total</u>	1,443	1,059	1,122	1,129
* Project is dependent on successful grant funding				

^{&#}x27; Project is dependent on successful grant funding

Urban Roads – Regional

PLANNING STRATEGIES AND ACTIONS

Strategy 4.1.1


Provide traffic management solutions that promote safer local roads and minimise traffic congestion.

- → Work with Transport for NSW to improve road safety.
- Regulate effective and appropriate user activities on the road network.
- → Participate in relevant regional transport committees and working parties.

Strategy 4.1.2

Provide a roads network that balances asset conditions with available resources and community needs.

Implement the works program in accordance with the Roads Asset Management Plan.



Urban Roads – Regional | Budget

OPERATING EXPENDITURE

\$'000	2022/23	2023/24	2024/25	2025/26
Income				
Rates & Annual Charges	0	0	0	0
User Charges & Fees	0	0	0	0
Interest & Investment Revenue	0	0	0	0
Other Revenues	0	0	0	0
Grants & Contributions - Operating	0	0	0	0
Grants & Contributions - Capital	0	0	0	0
Gain (Loss) on Disposal of Assets	0	0	0	0
Total Income	0	0	0	0
Expenditure				
Employee Benefits & Oncosts	0	0	0	0
Borrowing Costs	0	0	0	0
Materials & Contracts	0	0	0	0
Depreciation & Amortisation	20	20	20	20
Other Expenses	0	0	0	0
Total Expenditure	20	20	20	20
Net Operating Surplus (Deficit)	(20)	(20)	(20)	(20)

Sealed Rural Roads – Local

PLANNING STRATEGIES AND ACTIONS

Strategy 4.1.2

Provide a roads network that balances asset conditions with available resources and community needs.

Implement the works program in accordance with the Roads Asset Management Plan.

Project

Maintain local road network in accordance with established levels of service.







Sealed Rural Roads – Local | Budget

OPERATING EXPENDITURE

\$'000	2022/23	2023/24	2024/25	2025/26
Income				
Rates & Annual Charges	0	0	0	0
User Charges & Fees	0	0	0	0
Interest & Investment Revenue	0	0	0	0
Other Revenues	0	0	0	0
Grants & Contributions - Operating	2,157	2,429	2,912	2,934
Grants & Contributions - Capital	0	0	0	0
Gain (Loss) on Disposal of Assets	(400)	(404)	(412)	(421)
Total Income	1,757	2,025	2,500	2,513
Expenditure				
Employee Benefits & Oncosts	860	1,041	1,063	1,085
Borrowing Costs	0	0	0	0
Materials & Contracts	890	735	753	773
Depreciation & Amortisation	1,835	1,835	1,843	1,843
Other Expenses	385	389	397	406
Total Expenditure	3,970	4,000	4,056	4,107
Net Operating Surplus (Deficit)	(2,212)	(1,975)	(1,555)	(1,594)

\$'000	2022/23	2023/24	2024/25	2025/26
Rural Sealed Road Land Matters	11	11	11	11
Rural Reseals - Camerons Road Runnings	3	0	0	0
Rural Reseals - White Cedars Road Totnesva	27	0	0	0
Rural Reseals - Pyangle Road Lue	7	0	0	0
Rural Reseals - Linburn Lane	142	0	0	0
Rural Reseals - Kaludabah Road Cullenbo	34	0	0	0
Rural Reseals - Grevillea Grove Rylstone	15	0	0	0
Rural Reseal - Campbells Creek Road Windeyer	139	0	0	0
Heavy Patching	48	49	50	51
Rural Rehab - Henry Lawson Dr	339	0	0	0
Rural Rehab - Cudgegong Rd Carwell	520	0	0	0
Rural Rehab - Lue Road Mountknow	500	0	0	0
Rural Sealed Road Rehab & Widening - Budget Only	710	1,372	1,711	1,722
Rural Reseal - Brogans Creek Rd Clandull	34	0	0	0
Rural Reseal - Botobolar Rd	148	0	0	0
Rural Reseal - Cudgegong Rd	192	0	0	0
Rural Reseal - Windeyer Rd Grattai	110	0	0	0
Rural Reseal - Yarrawonga Rd	171	0	0	0
Rural Reseal - Lue Rd	436	0	0	0
Rural Sealed Roads Reseals Budget Only	0	1,490	1,653	1,669
Total	3,586	2,922	3,425	3,454

Sealed Rural Roads – Regional

PLANNING STRATEGIES AND ACTIONS

Strategy 4.1.1

Provide traffic management solutions that promote safer local roads and minimise traffic congestion.

- → Work with Transport for NSW to improve road safety.
- Regulate effective and appropriate user activities on the road network.
- → Participate in relevant regional transport committees and working parties.

Strategy 4.1.2

Provide a roads network that balances asset conditions with available resources and community needs.

→ Implement the works program in accordance with the Roads Asset Management Plan.





\$1.1m

Operating Expenditure: surface repair, linemarking, inspections, sign and guidepost maintenance, litter collection and vegetation control





Sealed Rural Roads – Regional | Budget

OPERATING EXPENDITURE

\$'000	2022/23	2023/24	2024/25	2025/26
Income				
Rates & Annual Charges	0	0	0	0
User Charges & Fees	0	0	0	0
Interest & Investment Revenue	0	0	0	0
Other Revenues	0	0	0	0
Grants & Contributions - Operating	2,222	2,257	2,282	2,321
Grants & Contributions - Capital	4,969	400	400	400
Gain (Loss) on Disposal of Assets	(1,425)	(1,439)	(1,468)	(1,501)
Total Income	5,766	1,219	1,215	1,220
Expenditure				
Employee Benefits & Oncosts	306	396	406	416
Borrowing Costs	0	0	0	0
Materials & Contracts	440	492	501	512
Depreciation & Amortisation	1,412	1,412	1,412	1,412
Other Expenses	383	387	395	404
Total Expenditure	2,542	2,687	2,714	2,744
Net Operating Surplus (Deficit)	3,225	(1,469)	(1,500)	(1,524)

\$ '000	2022/23	2023/24	2024/25	2025/26
Rural Sealed Regional Road Land Matters Capital	3	3	3	3
Bvw Upgrade Rnsw 2080	2,251	0	0	0
Hill End Road Safety Improvements	2,275	0	0	0
Munghorn Gap Realignment & Upgrade	1,321	0	0	0
Rural Sealed Regional Road Repair Program	796	800	800	800
Rural Sealed Regional Road Capital - Budget Only	0	748	751	764
Total	6,646	1,551	1,554	1,567

^{*} Project is dependent on successful grant funding

Unsealed Rural Roads – Local

PLANNING STRATEGIES AND ACTIONS

Strategy 4.1.2

Provide a roads network that balances asset conditions with available resources and community needs.

Implement the works program in accordance with the Roads Asset Management Plan.



Unsealed Rural Roads – Local | Budget

OPERATING EXPENDITURE

\$'000	2022/23	2023/24	2024/25	2025/26
Income				
Rates & Annual Charges	0	0	0	0
User Charges & Fees	0	0	0	0
Interest & Investment Revenue	0	0	0	0
Other Revenues	0	0	0	0
Grants & Contributions - Operating	345	1,326	1,346	1,366
Grants & Contributions - Capital	4,150	0	0	0
Gain (Loss) on Disposal of Assets	(814)	(828)	(845)	(857)
Total Income	3,680	498	501	508
Expenditure				
Employee Benefits & Oncosts	842	859	876	894
Borrowing Costs	0	0	0	0
Materials & Contracts	911	920	938	959
Depreciation & Amortisation	2,261	2,261	2,261	2,261
Other Expenses	281	286	292	296
Total Expenditure	4,295	4,326	4,367	4,410
Net Operating Surplus (Deficit)	(615)	(3,828)	(3,866)	(3,901)

\$'000	2022/23	2023/24	2024/25	2025/26
Unsealed Roads Land Matters Capital	15	15	16	16
Seal Extension Program - Budget Only	0	400	400	400
Resheeting	2,056	2,091	2,133	2,179
Seal Extension - Botobolar Rd	1,774	0	0	0
Seal Extension - Coxs Creek Rd	1,700	0	0	0
Seal Extension - Queens Pinch Rd	1,547	0	0	0
Total	7,092	2,506	2,549	2,595

Bridges Rural Roads – Local

PLANNING STRATEGIES AND ACTIONS

Strategy 4.1.2

Provide a roads network that balances asset conditions with available resources and community needs.

Implement the works program in accordance with the Roads Asset Management Plan.

Project

Upgrade and renewal of local bridges in accordance with Capital Works Program.



Bridge from Glen Willow to Putta Bucca Road



Bridges Rural Roads – Local | Budget

OPERATING EXPENDITURE

\$'000	2022/23	2023/24	2024/25	2025/26
Income		'	'	
Rates & Annual Charges	0	0	0	0
User Charges & Fees	0	0	0	0
Interest & Investment Revenue	0	0	0	0
Other Revenues	0	0	0	0
Grants & Contributions - Operating	0	0	0	0
Grants & Contributions - Capital	10,257	12,052	7,262	0
Gain (Loss) on Disposal of Assets	0	0	0	0
Total Income	10,257	12,052	7,262	0
Expenditure				
Employee Benefits & Oncosts	73	74	76	77
Borrowing Costs	0	0	0	0
Materials & Contracts	141	143	146	149
Depreciation & Amortisation	804	804	935	935
Other Expenses	0	0	0	0
Total Expenditure	1,018	1,021	1,157	1,162
Net Operating Surplus (Deficit)	9,239	11,031	6,105	(1,162)

\$ '000	2022/23	2023/24	2024/25	2025/26
Bridge To Putta Bucca Road	3,008	0	0	0
Dixons Long Point Crossing	6,299	12,052	7,262	0
Goodiman Creek Bridge Replacement	950	0	0	0
Total	10,257	12,052	7,262	0

Bridges Rural Roads – Regional

PLANNING STRATEGIES AND ACTIONS

Strategy 4.1.2

Provide a roads network that balances asset conditions with available resources and community needs.

Implement the works program in accordance with the Roads Asset Management Plan.

Project

Upgrade and renewal of local bridges in accordance with Capital Works Program.



68
Bridges rural regional roads



\$56k

Operating Expenditure: surface repair, linemarking, inspections, sign and guidepost maintenance, litter collection and vegetation control



Bridges Rural Roads – Regional | Budget

OPERATING EXPENDITURE

\$'000	2022/23	2023/24	2024/25	2025/26
Income				
Rates & Annual Charges	0	0	0	0
User Charges & Fees	0	0	0	0
Interest & Investment Revenue	0	0	0	0
Other Revenues	0	0	0	0
Grants & Contributions - Operating	125	126	129	132
Grants & Contributions - Capital	0	0	0	0
Gain (Loss) on Disposal of Assets	0	0	0	0
Total Income	125	126	129	132
Expenditure				
Employee Benefits & Oncosts	46	47	48	49
Borrowing Costs	0	0	0	0
Materials & Contracts	10	9	9	9
Depreciation & Amortisation	508	508	508	508
Other Expenses	0	0	0	0
Total Expenditure	564	564	565	566
Net Operating Surplus (Deficit)	(439)	(438)	(436)	(434)

\$ '000	2022/23	2023/24	2024/25	2025/26
Regional Road Bridge Capital	62	62	64	65
Total	62	62	64	65

Ulan Road Strategy – Regional

PLANNING STRATEGIES AND ACTIONS

Strategy 4.1.2

Provide a roads network that balances asset conditions with available resources and community needs.

Implement the works program in accordance with the Roads Asset Management Plan.

Project

Implementation of the Ulan Road Strategy.





Ulan Road Strategy – Regional | Budget

OPERATING EXPENDITURE

\$'000	2022/23	2023/24	2024/25	2025/26
Income				
Rates & Annual Charges	0	0	0	0
User Charges & Fees	0	0	0	0
Interest & Investment Revenue	0	0	0	0
Other Revenues	0	0	0	0
Grants & Contributions - Operating	608	311	317	641
Grants & Contributions - Capital	0	0	0	0
Gain (Loss) on Disposal of Assets	0	0	0	0
Total Income	608	311	317	641
Expenditure				
Employee Benefits & Oncosts	0	0	0	0
Borrowing Costs	0	0	0	0
Materials & Contracts	32	32	32	33
Depreciation & Amortisation	0	0	0	0
Other Expenses	41	42	43	44
Total Expenditure	73	74	75	77
Net Operating Surplus (Deficit)	535	237	242	564

\$'000	2022/23	2023/24	2024/25	2025/26
Ulan Road - Cope Rd To Ulan Wollar Rd	300	0	0	316
Ulan Road - Rehabs, Widening And Conforming				
	235	237	242	247
Reseals - Budget				
Total	535	237	242	563

Footpaths

PLANNING STRATEGIES AND ACTIONS

Strategy 4.3.1

Develop and enhance walking and cycling networks across the region.

→ Implement the Pedestrian Access Mobility Plan (PAMP).

Project

Upgrade and renewal of footpaths and cycleways in accordance with Capital Works Program.

Project

Maintain existing footpath and cycleway network in accordance with established levels of service.



Footpaths | Budget

OPERATING EXPENDITURE

\$'000	2022/23	2023/24	2024/25	2025/26
Income				
Rates & Annual Charges	0	0	0	0
User Charges & Fees	0	0	0	0
Interest & Investment Revenue	0	0	0	0
Other Revenues	0	0	0	0
Grants & Contributions - Operating	0	0	0	0
Grants & Contributions - Capital	0	0	0	0
Gain (Loss) on Disposal of Assets	(31)	(31)	(31)	(32)
Total Income	(31)	(31)	(31)	(32)
Expenditure				
Employee Benefits & Oncosts	37	37	38	39
Borrowing Costs	0	0	0	0
Materials & Contracts	135	36	37	37
Depreciation & Amortisation	240	240	240	240
Other Expenses	3	3	4	4
Total Expenditure	415	316	318	319
Net Operating Surplus (Deficit)	(446)	(347)	(349)	(351)

\$'000	2022/23	2023/24	2024/25	2025/26
Pedestrian Access And Mobility Plan Works	162	164	168	171
Footways - Capital Works	141	142	144	147
Total	303	306	312	318

Aerodromes

PLANNING STRATEGIES AND ACTIONS

Strategy 3.2.2

Provide leadership on economic development initiatives and identify resources and infrastructure required to drive investment and economic growth in the region.

Promote the development of infrastructure at the Mudgee
Airport as an opportunity for business expansion in the aviation industry.

Strategy 4.2.1

Develop a regional transport network in partnership with government agencies that grows with the needs of residents and businesses.

→ Support the continuation of commercial passenger services at Mudgee Airport.




4,000 airport landings each year



Fly Pelican

Ongoing support for regular passenger transport service between Sydney and Mudgee



Aerodromes | Budget

OPERATING EXPENDITURE

\$'000	2022/23	2023/24	2024/25	2025/26
Income				
Rates & Annual Charges	0	0	0	0
User Charges & Fees	109	110	112	114
Interest & Investment Revenue	0	0	0	0
Other Revenues	0	0	0	0
Grants & Contributions - Operating	0	0	0	0
Grants & Contributions - Capital	245	0	0	0
Gain (Loss) on Disposal of Assets	0	0	0	0
Total Income	354	110	112	115
Expenditure				
Employee Benefits & Oncosts	162	165	168	172
Borrowing Costs	0	0	0	0
Materials & Contracts	92	87	89	90
Depreciation & Amortisation	167	167	167	167
Other Expenses	181	183	187	191
Total Expenditure	602	602	611	620
Net Operating Surplus (Deficit)	(248)	(492)	(499)	(506)

\$ '000	2022/23	2023/24	2024/25	2025/26
Airport - Drainage Plan Development	0	50	0	0
Airport Hanger And Studio	245	0	0	0
Airport Ambulance Transfer Bay	50	0	0	0
Airport - Aircraft Parking	20	0	0	0
Total	314	50	0	0

^{*} Project is dependent on successful grant funding

Parking Areas

PLANNING STRATEGIES AND ACTIONS

Strategy 4.1.2

Provide a roads network that balances asset conditions with available resources and community needs.

Implement the works program in accordance with the Roads Asset Management Plan.



Parking Areas | Budget

OPERATING EXPENDITURE

\$'000	2022/23	2023/24	2024/25	2025/26
Income				
Rates & Annual Charges	0	0	0	0
User Charges & Fees	0	0	0	0
Interest & Investment Revenue	0	0	0	0
Other Revenues	0	0	0	0
Grants & Contributions - Operating	29	29	30	30
Grants & Contributions - Capital	0	0	0	0
Gain (Loss) on Disposal of Assets	0	0	0	0
Total Income	29	29	30	30
Expenditure				
Employee Benefits & Oncosts	7	7	8	8
Borrowing Costs	0	0	0	0
Materials & Contracts	5	5	5	5
Depreciation & Amortisation	407	407	407	407
Other Expenses	3	3	3	3
Total Expenditure	422	422	423	423
Net Operating Surplus (Deficit)	(393)	(393)	(393)	(393)



Transport for NSW Works – State Roads

PLANNING STRATEGIES AND ACTIONS

Strategy 4.1.1

Provide traffic management solutions that promote safer local roads and minimise traffic congestion.

Work with Transport for NSW to improve road safety.

Strategy 4.1.2

Provide a roads network that balances asset conditions with available resources and community needs.

Implement the works program in accordance with the Roads Asset Management Plan.



Transport for NSW

Delivering upgrades to State highways in partnership with **Transport for NSW**



Transport for NSW Works – State Roads | Budget

OPERATING EXPENDITURE

\$'000	2022/23	2023/24	2024/25	2025/26
Income		'		
Rates & Annual Charges	0	0	0	0
User Charges & Fees	4,252	4,295	4,380	4,479
Interest & Investment Revenue	0	0	0	0
Other Revenues	0	0	0	0
Grants & Contributions - Operating	0	0	0	0
Grants & Contributions - Capital	0	0	0	0
Gain (Loss) on Disposal of Assets	0	0	0	0
Total Income	4,252	4,295	4,380	4,479
Expenditure				
Employee Benefits & Oncosts	684	699	717	735
Borrowing Costs	0	0	0	0
Materials & Contracts	3,289	3,311	3,375	3,449
Depreciation & Amortisation	0	0	0	0
Other Expenses	165	167	170	174
Total Expenditure	4,138	4,177	4,261	4,358
Net Operating Surplus (Deficit)	114	118	119	121



Street Lighting

PLANNING STRATEGIES AND ACTIONS

Strategy 2.3.4

Consider technologies in Council's facilities, infrastructure and service delivery to reduce our ecological footprint.

→ Implement alternative energy and sustainable technologies in physical works and service delivery.

Project

Work with Endeavour Energy to obtain funds for LED Street Lighting Retrofit in Kandos and Rylstone.

Project

Consider opportunities for alternative energy and sustainable technologies (such as solar panel installation) as part of the Capital Works Program.



Street Lighting | Budget

OPERATING EXPENDITURE

\$'000	2022/23	2023/24	2024/25	2025/26
Income				
Rates & Annual Charges	0	0	0	0
User Charges & Fees	0	0	0	0
Interest & Investment Revenue	0	0	0	0
Other Revenues	0	0	0	0
Grants & Contributions - Operating	37	38	38	39
Grants & Contributions - Capital	0	0	0	0
Gain (Loss) on Disposal of Assets	0	0	0	0
Total Income	37	38	38	39
Expenditure				
Employee Benefits & Oncosts	2	2	2	2
Borrowing Costs	0	0	0	0
Materials & Contracts	6	6	6	6
Depreciation & Amortisation	1	1	1	1
Other Expenses	239	242	246	252
Total Expenditure	248	251	256	261
Net Operating Surplus (Deficit)	(211)	(213)	(217)	(222)



Good Government

Our planning framework of goals, strategies, and actions is built around five key themes.



GOOD GOVERNMENT

A strong council that is representative of the community and effective in meeting the needs of our people



5.1

Strong civic leadership



5.2

Good communications and engagement

5.3

A range of rewarding and fulfilling career opportunities to attract and retain residents

Governance

PLANNING STRATEGIES AND ACTIONS

Strategy 1.1.3

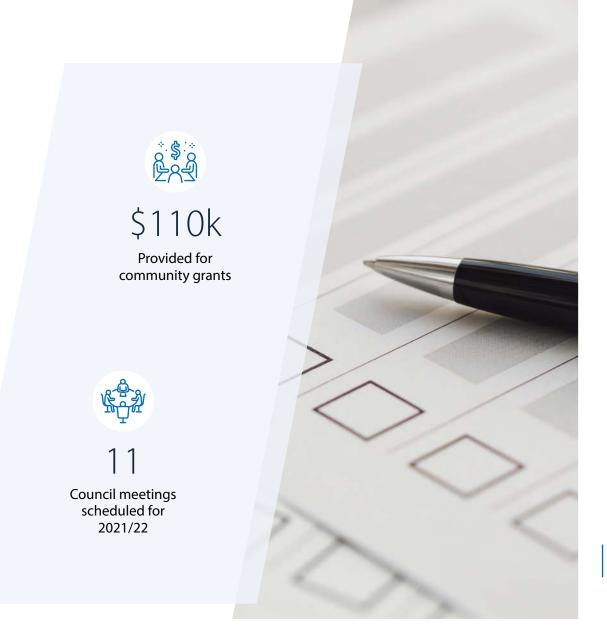
Support networks, programs and facilities which promote health and wellbeing and encourage healthy lifestyles.

Provide financial assistance in accordance with Council's community grants program policy.

Strategy 5.1.2

Provide accountable and transparent decision making for the community.

- → Ongoing review and enhancement of government framework.
- → Provide professional development opportunities to support elected members in fulfilling their obligations as councillors.
- Hold awareness sessions for potential candidates in the six months leading up to each Council election and ensure information packages are available.



Governance (cont'd)

PLANNING STRATEGIES AND ACTIONS

Strategy 5.2.2

Encourage community access and participation in Council decision making.

Provide opportunities and make it easy for the community to participate in and influence decision making.

Strategy 5.3.1

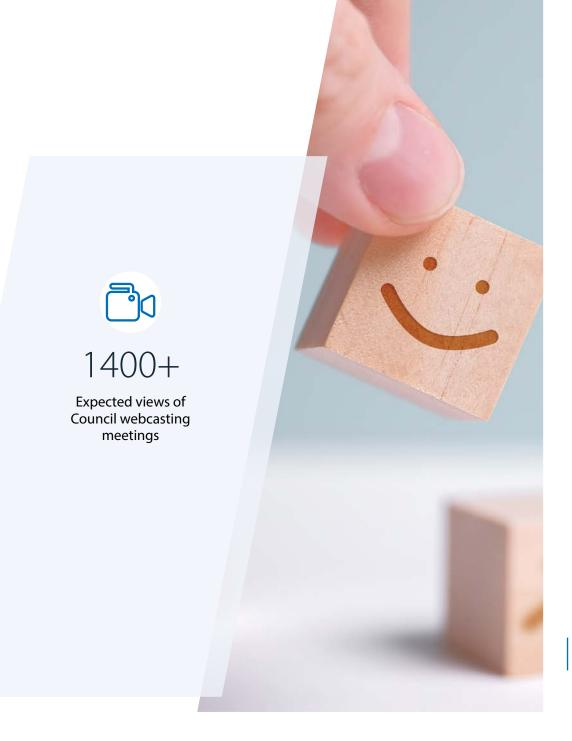
Pursue excellence in service delivery.

→ Benchmark Council's service delivery against relevant organisations.

Strategy 5.3.3

Prudently manage risks associated with all Council activities.

- → Monitor and review Council's policies and strategies.
- → Monitor and review Council's risks.



Governance | Budget

OPERATING EXPENDITURE

\$'000	2022/23	2023/24	2024/25	2025/26
Income				
Rates & Annual Charges	0	0	0	0
User Charges & Fees	0	0	0	0
Interest & Investment Revenue	0	0	0	0
Other Revenues	120	121	123	126
Grants & Contributions - Operating	104	105	108	110
Grants & Contributions - Capital	0	0	0	0
Gain (Loss) on Disposal of Assets	0	0	0	0
Total Income	224	226	231	236
Expenditure				
Employee Benefits & Oncosts	63	64	65	66
Borrowing Costs	0	0	0	0
Materials & Contracts	135	138	391	144
Depreciation & Amortisation	0	0	0	0
Other Expenses	620	578	588	595
Total Expenditure	818	780	1,044	806
Net Operating Surplus (Deficit)	(593)	(554)	(813)	(570)



Corporate Support

PLANNING STRATEGIES AND ACTIONS

Strategy 1.1.2

Work with key partners and the community to lobby for effective health services in our region.

Explore funding opportunities for improved health services and work in partnership with Western Local Area Health Network to promote health projects.

Strategy 1.1.4

Work with key partners and the community to reduce crime, antisocial behaviour and improve community safety.

Support and implement programs which aim to reduce antisocial behaviour.

Strategy 1.2.2


Work with key stakeholders to minimise the impacts of state significant development in the region.

- → Monitor employment and population growth.
- → Meet regularly with mining companies.
- → Work with key stakeholders to address issues and mitigate impacts associated with state significant developments.

Strategy 1.4.1

Support programs which strengthen the relationships between the range of community groups.

Provide meaningful employment to members of the disabled community.



PLANNING STRATEGIES AND ACTIONS

Strategy 2.2.1

Identify and implement innovative water conservation and sustainable water usage management practices.

- → Work to secure water for agriculture and urban use.
- → Play an active role in the Cudgegong Valley and Macquarie Valley User Group.

Strategy 2.3.4

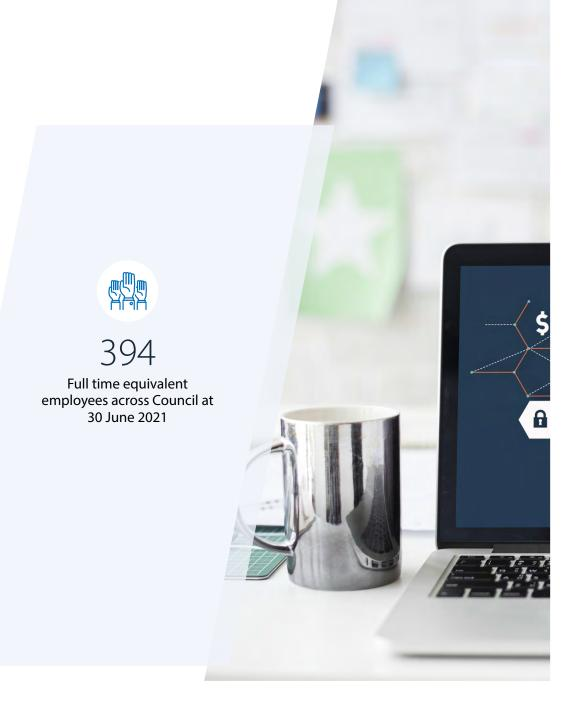
Consider technologies in Council's facilities, infrastructure and service delivery to reduce our ecological footprint.

Implement alternative energy and sustainable technologies in physical works and service delivery.

Strategy 3.2.2

Provide leadership on economic development initiatives and identify resources and infrastructure required to drive investment and economic growth in the region.

→ Lobby State and Federal Government on infrastructure needs of local businesses including transport and communications linkages.



PLANNING STRATEGIES AND ACTIONS

Strategy 3.2.3

Support the expansion of essential infrastructure and services to match business and industry developments in the region.

→ Lobby State and Federal Government for expanded health and education services.

Strategy 4.1.2

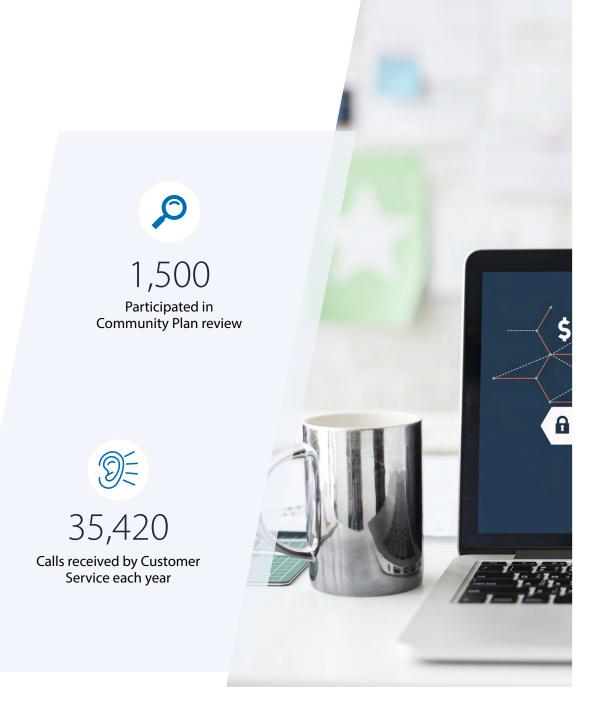
Provide a roads network that balances asset conditions with available resources and community needs.

→ Pursue additional funding for upgrading of roads infrastructure.

Strategy 4.2.1

Develop a regional transport network in partnership with government agencies that grows with the needs of residents and businesses.

- → Support the continuation of commercial passenger services at Mudgee Airport.
- Lobby for improved highway linkages along the Great Western Highway and Bells Line.



PLANNING STRATEGIES AND ACTIONS

Strategy 4.2.2

Create a communication network that services the needs of residents and businesses.

Pursue improved broadband and mobile coverage with Government and major service providers.

Strategy 5.1.1

Provide clear strategic direction through the Community Plan, Delivery Program and Operational Plan.

→ Ensure actions of the Operational Plan and Delivery Program are completed on time, on budget and meets performance criteria.

Strategy 5.1.2

Provide accountable and transparent decision making for the community.

→ Ongoing review and enhancement of government framework.

Strategy 5.1.3

Provide strong representation for the community at Regional, State and Federal level.

→ Continue to lobby State and Federal Government on all matters that are of relevance to the region.

Strategy 5.2.1

Improve communications between Council and the community and create awareness of Council's roles and responsibilities.

- → Publish monthly editions of Community News.
- → Provide an up to date and functional website.
- Regularly report to the community in a variety of interesting ways.
- → Operate and maintain a community works request system that provides timely and accurate information and responses.
- → Educate the community on Council's roles and responsibilities.



PLANNING STRATEGIES AND ACTIONS

Strategy 5.2.2

Encourage community access and participation in Council decision making.

- → Seek feedback on policy development and local issues.
- → Provide opportunities and make it easy for the community to participate in and influence decision making.

Strategy 5.3.1

Pursue excellence in service delivery.

- → Benchmark Council's service delivery against relevant organisations.
- → Monitor community expectations regarding service
- → Provide a responsive customer service function.

Strategy 5.3.2

Provide a positive and supporting working environment for employees.

- Attract, retain and develop a skilled workforce.
- → Provide a safe, healthy and non-discriminatory working environment.

Strategy 5.3.3

Prudently manage risks associated with all Council activities.

- → Monitor and review Council's policies and strategies.
- Monitor and review Council's risks.



Corporate Support | Budget

OPERATING EXPENDITURE

\$'000	2022/23	2023/24	2024/25	2025/26
Income				
Rates & Annual Charges	0	0	0	0
User Charges & Fees	197	200	204	209
Interest & Investment Revenue	0	0	0	0
Other Revenues	5,223	5,173	5,284	5,407
Grants & Contributions - Operating	96	97	99	101
Grants & Contributions - Capital	0	0	0	0
Gain (Loss) on Disposal of Assets	0	0	0	0
Total Income	5,516	5,470	5,588	5,718
Expenditure				
Employee Benefits & Oncosts	8,192	8,483	8,708	8,881
Borrowing Costs	23	13	11	9
Materials & Contracts	1,417	1,278	1,332	1,318
Depreciation & Amortisation	557	572	586	586
Other Expenses	3,073	3,075	3,140	3,212
Total Expenditure	13,262	13,421	13,778	14,007
Net Operating Surplus (Deficit)	(7,746)	(7,951)	(8,190)	(8,290)

\$'000	2022/23	2023/24	2024/25	2025/26
It - Papercut Secure Printing	25	0	0	0
It Corporate Software	80	81	83	85
It - Network Upgrades	198	0	0	0
It Special Projects	28	29	29	30
Mudgee Admin Building - Painting And				
	27	0	0	0
Repairs				
Mudgee Admin Building Extension	700	0	0	0
Buildings Master Key System	131	0	0	0
Old Police Station Capital	50	0	0	0
Corporate Buildings Upgrade Budget Only	0	305	311	318
Total	1,240	415	423	433

Mid-Western Operations

PLANNING STRATEGIES AND ACTIONS

Strategy 5.3.4

Pursue efficiencies and ongoing business improvement.

- → Provide effective and efficient internal support functions.
- → Ensure strategic and asset management plans are underpinned by sound financial strategies.

Project

Consider the full life cycle costs associated with the investment in new assets, with a focus on capital investment and existing assets.



86%

Road assets assessed as either in satisfactory, good or excellent condition



Mid-Western Operations | Budget

OPERATING EXPENDITURE

\$'000	2022/23	2023/24	2024/25	2025/26
Income				
Rates & Annual Charges	0	0	0	0
User Charges & Fees	0	0	0	0
Interest & Investment Revenue	0	0	0	0
Other Revenues	1,283	1,296	1,323	1,352
Grants & Contributions - Operating	0	0	0	0
Grants & Contributions - Capital	0	0	0	0
Gain (Loss) on Disposal of Assets	0	0	0	0
Total Income	1,283	1,296	1,323	1,352
Expenditure				
Employee Benefits & Oncosts	969	989	1,009	1,030
Borrowing Costs	0	0	0	0
Materials & Contracts	308	315	323	331
Depreciation & Amortisation	0	0	0	0
Other Expenses	69	70	71	73
Total Expenditure	1,345	1,374	1,403	1,433
Net Operating Surplus (Deficit)	(62)	(77)	(81)	(81)



Engineering and Works – Assets

PLANNING STRATEGIES AND ACTIONS

Strategy 5.3.4

Pursue efficiencies and ongoing business improvement

- Provide effective and efficient internal support functions.
- → Ensure strategic and asset management plans are underpinned by sound financial strategies.

Project

Provide effective workshop services for Council fleet.



Engineering and Works – Assets | Budget

OPERATING EXPENDITURE

\$'000	2022/23	2023/24	2024/25	2025/26
Income	<u> </u>			
Rates & Annual Charges	0	0	0	0
User Charges & Fees	0	0	0	0
Interest & Investment Revenue	0	0	0	0
Other Revenues	1,281	1,501	1,518	1,547
Grants & Contributions - Operating	0	0	0	0
Grants & Contributions - Capital	0	0	0	0
Gain (Loss) on Disposal of Assets	(240)	(25)	426	(56)
Total Income	1,041	1,476	1,944	1,491
Expenditure				
Employee Benefits & Oncosts	1,913	1,865	1,905	1,980
Borrowing Costs	0	107	97	87
Materials & Contracts	(4,345)	(4,158)	(4,081)	(4,152)
Depreciation & Amortisation	3,270	3,295	3,320	3,320
Other Expenses	744	27	42	60
Total Expenditure	1,582	1,136	1,284	1,294
Net Operating Surplus (Deficit)	(541)	340	660	197

\$ '000	2022/23	2023/24	2024/25	2025/26
Solar Farm Initiative - Stage 3	7,082	0	0	0
Gulgong Depot - Capital Upgrade	65	0	0	0
Rylstone Depot - Capital Upgrade	80	0	0	0
Plant Purchases	6,270	3,695	4,626	3,943
Total	13,497	3,695	4,626	3,943

Other Business Undertakings

PLANNING STRATEGIES AND ACTIONS

Strategy 5.3.3

Prudently manage risks associated with all Council activities.

Provide long term financial sustainability through sound financial management.

Project

Examine opportunities to raise additional revenue.



\$81k

Estimated value of private works undertaken by Council upon agreement with the landholder on private land



Other Business Undertakings | Budget

OPERATING EXPENDITURE

\$'000	2022/23	2023/24	2024/25	2025/26
Income				
Rates & Annual Charges	0	0	0	0
User Charges & Fees	102	103	105	107
Interest & Investment Revenue	0	0	0	0
Other Revenues	0	0	0	0
Grants & Contributions - Operating	0	0	0	0
Grants & Contributions - Capital	0	0	0	0
Gain (Loss) on Disposal of Assets	0	0	0	0
Total Income	102	103	105	107
Expenditure				
Employee Benefits & Oncosts	23	24	25	25
Borrowing Costs	0	0	0	0
Materials & Contracts	36	36	37	38
Depreciation & Amortisation	0	0	0	0
Other Expenses	22	22	22	23
Total Expenditure	81	82	84	86
Net Operating Surplus (Deficit)	21	20	21	21



General Purpose Income

PLANNING STRATEGIES AND ACTIONS

Strategy 5.3.3

Prudently manage risks associated with all Council activities.

Provide long term financial sustainability through sound financial management.

Project

Review Council's rating structure to identify opportunities to raise additional revenue and options to offset revenue loss.

Project

Identify opportunities to increase revenue from property related investments.

Project

Integration of long term impacts on financial sustainability indicators incorporated into Council decision making process.








General Purpose Income | Budget

OPERATING EXPENDITURE

\$'000	2022/23	2023/24	2024/25	2025/26
Income				
Rates & Annual Charges	29,730	30,026	30,625	31,315
User Charges & Fees	0	0	0	0
Interest & Investment Revenue	872	881	899	919
Other Revenues	0	0	0	0
Grants & Contributions - Operating	1,195	4,503	4,570	4,637
Grants & Contributions - Capital	0	0	0	0
Gain (Loss) on Disposal of Assets	0	0	0	0
Total Income	31,797	35,410	36,094	36,871
Expenditure				
Employee Benefits & Oncosts	0	0	0	0
Borrowing Costs	0	0	0	0
Materials & Contracts	0	0	0	0
Depreciation & Amortisation	0	0	0	0
Other Expenses	93	94	96	98
Total Expenditure	93	94	96	98
Net Operating Surplus (Deficit)	31,704	35,316	35,998	36,773



Developer Contributions

PLANNING STRATEGIES AND ACTIONS

Strategy 4.1.2

Provide a roads network that balances asset conditions with available resources and community needs.

Pursue additional funding for upgrading of roads infrastructure.

Project

Ensure major developers contribute to local road upgrades for the impact of additional development.



Developer Contributions | Budget

OPERATING EXPENDITURE

\$'000	2022/23	2023/24	2024/25	2025/26
Income				
Rates & Annual Charges	0	0	0	0
User Charges & Fees	0	0	0	0
Interest & Investment Revenue	120	121	124	126
Other Revenues	0	0	0	0
Grants & Contributions - Operating	0	0	0	0
Grants & Contributions - Capital	2,164	2,186	2,229	2,279
Gain (Loss) on Disposal of Assets	0	0	0	0
Total Income	2,284	2,307	2,353	2,406
Expenditure				
Employee Benefits & Oncosts	0	0	0	0
Borrowing Costs	0	0	0	0
Materials & Contracts	0	0	0	0
Depreciation & Amortisation	0	0	0	0
Other Expenses	0	0	0	0
Total Expenditure	0	0	0	0
Net Operating Surplus (Deficit)	2,284	2,307	2,353	2,406



Glossary

For each Function (Service), we have included a projected budget setting out the type of income and expenditure and funding expected for the next four years. A simple explanation of each line item contained in the budget summary for each theme is provided here.

Borrowing Costs represents the interest paid by Council on borrowings.

Capital Expenditure reflects the cost of purchasing or constructing new assets and renewing existing infrastructure. Those assets (excluding land) and are then depreciated over the course of their estimated useful life.

Contribution from General Purpose Funds is the total contribution required out of general purpose funds (such as financial assistance grants, ordinary rates, interest on investments) to support the activities undertaken in each theme. For the purposes of the Budgets by Service, this term can also be expanded to include contributions from "unrestricted" Water, Sewer and Waste Funds that would be externally restricted at a consolidated level.

Depreciation & Amortisation reflects the consumption of Council's infrastructure, property, plant& equipment (net of residual values) over the estimated useful life of the asset. Depreciation is calculated using the straight line method.

Employee Benefits & Oncosts incorporates the cost of staff including salaries and wages, superannuation, workers compensation, and training.

Gain or Loss on Disposal of Assets represents the surplus or shortfall of proceeds received from the disposal of assets over their written down value. This typically relates to the sale of land developed by Council or surplus to our needs, and the sale of plant at the end of its useful life.

Grants & Contributions – Capital encompasses the majority of developer contributions including Voluntary Planning Agreements; capital grants provided for specific purposes such as roadwork, water infrastructure, and sporting facilities.

Grants & Contributions – Operating includes both general purpose grants and contributions such as the Financial Assistance Grant and specific purpose grants for services such as bushfire and emergency, environmental Programs, aged & disabled services, noxious weeds management, and roads maintenance.

Interest & Investment Revenue encompasses interest charged by Council on overdue rates and charges, and interest earned on Council's investment portfolio. The majority of interest revenue will appear in Good Government as it forms part of General Purpose Revenue (treasury operations).

Internal Charges are transactions between the different funds and activities of Council, such as contributions from Water and Sewer Fund to General Fund for corporate support, internal plant hire charges, and employee oncosts.

Loan Repayments represents the principal component of loan repayments made by Council to service borrowings.

Materials & Contracts includes expenditure on materials, contractor and consultancy costs, payments for audit services, legal expenses, and operating lease payments.

Glossary (cont'd)

New Loan Borrowings represents new loan funding drawn down by Council.

Non Cash Entries is an adjustment made to the income statement to show the impact of noncash entries such as depreciation.

Other Expenses include payments to other levels of government for the Rural Fire Service and town fire brigades, councillor fees, donations and contributions made to local and regional bodies, election expenses, electricity, insurance premiums, street lighting, and telephone & communications expenditure.

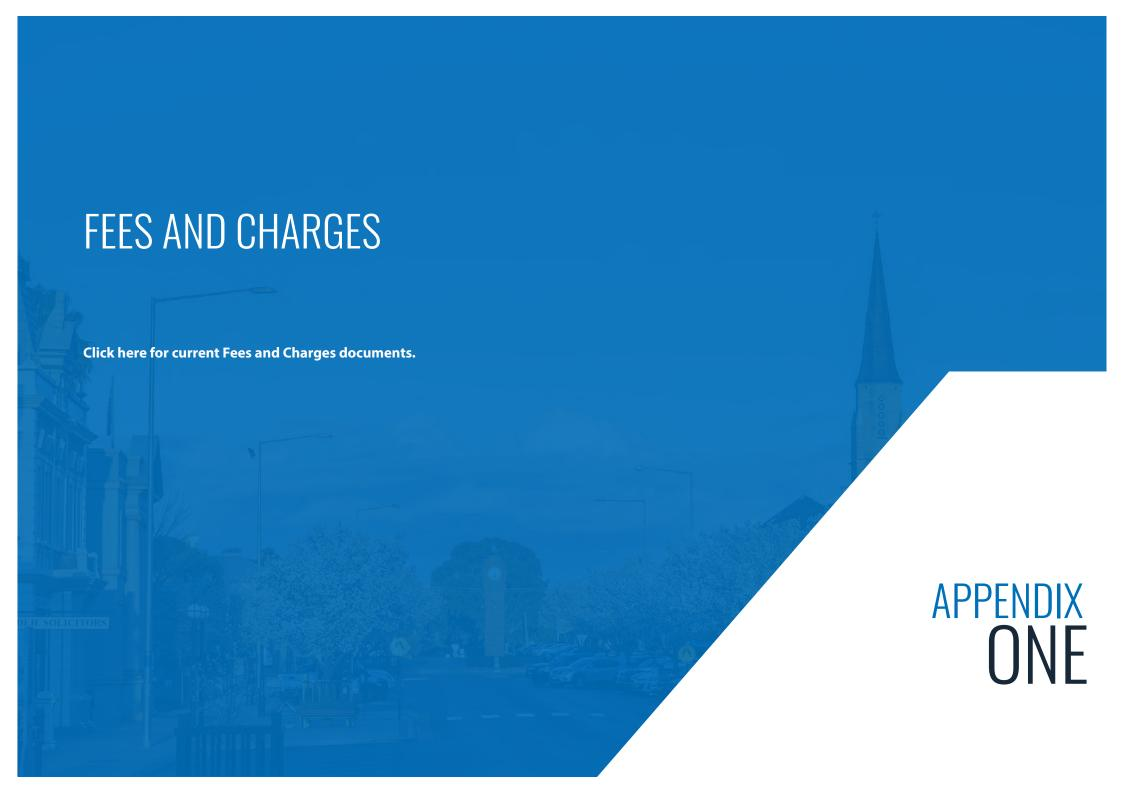
Other Revenues includes fines, insurance claim recoveries, sales income, and rental income from Council properties.

Rates & Annual Charges includes the income generated by Council from the levying of ordinary rates (Farmland, Business, Residential, Mining), and annual charges for the provision of water, sewer and waste management services.

Transfers from Reserves, Developer Contributions & Unexpended Grants represents a transfer from Council's restricted funds (internal and external restrictions), and is usually associated with a specific project for which funds have been set aside.

Transfers to Reserves, Developer Contributions & Unexpended Grants represents transfers made to Council's restricted accounts (internal and external restrictions). For example, all developer contributions received by Council are externally restricted and can only be spent in accordance with the relevant Contributions Plan.

User Charges & Fees includes user charges for water and sewer, statutory fees for planning and building regulation, and other fees and charges for a variety of Council services including aged care, Transport for NSW contracts, waste depot fees, cemeteries and swimming pools.



FEES AND CHARGES MID-WESTERN REGIONAL COUNCIL



Table Of Contents

ADMINISTRATION	5
Administration Services	5
Information Requests	5
Maps & Plans	6
Law Enforcement	6
AIRPORT	7
Mudgee Airport	7
ANIMAL & STOCK CONTROL	8
Companion Animals	8
Stock Impounding	11
BUILDING APPROVALS & CERTIFICATES	11
Construction Certificate & Complying Development Certificates	12
Appointment of Principal Certifier and Building Compliance Inspections	14
Inspections required under the LG Act	16
Appointment of MWRC as the Principal Certifier to replace private certifier	16
Other Building Approvals & Certificates	16
CARAVAN PARKS	20
Mudgee Valley Park	20
CEMETERIES	20
Monumental / Lawn Cemeteries and Rural Cemeteries	20
COMMUNITY BUILDINGS	22
All Community Buildings	23
Gulgong Memorial Hall, Rylstone Memorial Hall, Kandos Community Hall	23
Gulgong Memorial Hall	23
Rylstone Memorial Hall	24
Mudgee Library	24
Mudgee Town Hall Theatre	24
Rural Fire Service	25
Rylstone Amenities Building	25
Mudgee Arts Precinct	25
Rylstone Small Hall	26
COMMUNITY SERVICES	26
Community Transport	26
Family Day Care	27
Meals on Wheels	27
Meals on Wheels – NDIS Participants	28
Meals on Wheels – Full Cost Recovery	28
ENVIRONMENTAL HEALTH	29
Onsite Sewage Management Systems	29

Table Of Contents [continued]

Other Environment	29
Public Health & Food Hygiene	30
Weed Management	33
Environmental Protection	33
FINANCIAL SERVICES	33
Certificates	33
Debt Recovery	34
LIBRARY	36
Library Borrowings	36
LIVESTOCK EXCHANGE	36
Mudgee Saleyards	36
PARKS – ACTIVE & PASSIVE	37
Parks & Gardens	37
Mid-Western Sports Groups	38
Glen Willow Sports Complex	38
Glen Willow Grandstand	39
Glen Willow, not-for-profit sporting groups	40
Glen Willow Soccer/Touch Clubhouse and Netball Clubhouse	40
All Other MWRC Sports Complexes excluding Glen Willow	41
Showground	41
PLANNING & DEVELOPMENT	44
Development Applications	44
Development Consent Modifications	46
Subdivision Applications	48
Public Notification (Advertising)	50
Developer Contributions	51
Planning Enquiries & Documents	52
Land Use Planning	53
Roads & Grids	53
PROPERTY SERVICES	54
Council Road Reserves	54
Roads & Grids	55
Crown Reserves	55
Leases & Licences on Council Owned and Council Managed Crown Land	56
General Administration	56
PRIVATE WORKS	56
Private Works	56
SERVICES – OTHER	56
Ironed Out	56

Table Of Contents [continued]

Ironed Out / Mudgee Recycling	57
SEWERAGE SERVICES	58
Sewerage Annual & User Charges	58
Sewer Trade Waste	60
Sewerage Services Connections & Disconnections	60
SWIMMING POOLS	60
Mudgee, Gulgong & Kandos Swimming Pools	60
TOURISM & ECONOMIC DEVELOPMENT	61
Filming	61
Events	62
Sponsorship	62
WASTE MANAGEMENT	62
Waste Annual Charges	62
Recycling	63
Recycled Products Available for Sale	64
Business Waste Collection – Mudgee & Gulgong	64
Waste Disposal – Mudgee, Gulgong & Kandos	64
Waste Disposal - Waste Transfer Station	66
WATER SUPPLY	67
Water Availability & Usage	67
Water Service Connections & Disconnections	68

		Year 22/23		Drieine
Name	Ref No	Fee	Fee Unit	GST Pricing Policy
		(incl. GST)		roncy

ADMINISTRATION

Administration Services

Photocopying and Printing

Black & White – A4	FC0001	\$0.20	Per page	Υ	DCR
Colour – A4	FC0002	\$1.00	Per page	Υ	DCR
Black & White – A3	FC0003	\$0.30	Per page	Υ	DCR
Colour – A3	FC0004	\$2.00	Per page	Υ	DCR
Transparencies – A4	FC0005	\$1.00	Per page	Υ	DCR

Scanning (to customer email)

Scanning – A4	FC0006	\$1.00	Per page	Υ	DCR
Scanning – A3	FC0007	\$2.00	Per page	Υ	DCR

Faxing

Sent – Local and Interstate	FC0008	\$3.90	First page plus \$1.00 for every page thereafter	Υ	DCR
Sent – International	FC0009	\$16.60	Per page	Υ	DCR
Received	FC0010	\$3.90	First 10 pages plus \$1.10 per page thereafter	Υ	DCR

Laminating

Credit card size	FC0011	\$1.00	Per item	Υ	DCR
A4	FC0012	\$2.00	Per sheet	Υ	DCR
A3	FC0013	\$3.00	Per sheet	Υ	DCR

Processing of Companion Animal Forms

Change of Owner Form	FC0796	\$2.00	N	FCR
Permanent Identification Form	FC0797	\$4.00	N	FCR

Information Requests

All Other Requests for Information

Application Fee	FC0014 Plus AirReq Fee	\$30.00		N	STAT
Processing Charge	FC0015	\$30.00	Per hour	N	STAT
All Other Administration Services Requests	FC0016	\$30.00	Per hour	N	STAT

		Year 22/23			Driging
Name	Ref No	Fee	Fee Unit	GST	Pricing Policy
		(incl. GST)			Toncy

Internal Review of Requests for Information

Request for Review	FC0017	\$40.00	N	STAT
--------------------	--------	---------	---	------

A reduction of up to 50% may be applied for financial hardship or public interest reasons. Refunds may apply as a result of successful internal reviews, and successful applications for amendment of records. Application fees may be waived for internal reviews in relation to the amendment of records.

Maps & Plans

Maps – Paper Prints

Maps held by Council – Where Publicly Available	FC0018	As per plan printing charges below plus \$5 per map		N	DCR
Custom Maps	FC0019	\$140.00	Per map plus printing charges below	N	DCR

Plan Printing – Paper Prints

Plan Printing – A2/A3 – Paper	FC0020	\$15.00	Per sheet for the first 5 sheets, plus \$11 per sheet thereafter	N	DCR
Plan Printing – A1 – Paper	FC0021	\$19.00	Per sheet for the first 5 sheets, plus \$15 per sheet thereafter	N	DCR
Plan Printing – A1 – Film	FC0022	\$28.00	Per sheet for the first 5 sheets, plus \$22 per sheet thereafter	N	DCR
Plan Printing – A0 – Paper	FC0023	\$50.00	Per sheet for the first 5 sheets, plus \$25 per sheet thereafter	N	DCR
Specialised Printing	FC0024	Quotations available upon request for specialised printing or drafting services		N	DCR

Law Enforcement

Impounded Article

Release Fee	FC0025	\$53.00	Per article	N	SUB
	Plus				
	ADMArt				
	RFee				

	Year 22/23				Driging
Name	Ref No	Fee	Fee Unit	GST	Pricing Policy
		(incl. GST)			
Impounding of Abandoned Vehicle	9				
Release Fee – Abandoned Vehicle	FC0026 Plus ADMVe hRFee	\$95 plus towing at cost to relocate vehicle to MWRC Impounding yard		N	DCR
AIRPORT					
Mudgee Airport					
Hangar Rental					
Casual Hangar Rental – weekly	FC0027 Plus AirHRnt Wk	\$123.00		Y	SUB
Includes electricity					
Casual Hangar Rental – daily	FC0028 Plus AirHRnt Day	\$26.00		Y	SUB
Includes electricity	,				
Long Term Hangar Rental	FC0029	By individual lease agreement only		Υ	SUB
Landing Fees					
Landing Fee – Annual Charge greater than 2 tonne	FC0030	\$840.00		Υ	SUB
By agreement only, per aircraft per annum for MWF	RC residents	s private use.			
Landing Fee – Aircraft weight greater than 2 tonne	FC0032	\$15.80	Per tonne	Υ	SUB
Weight measured by Maximum Take Off Weight.					
Landing Fee – Annual Charge less than 2 tonne	FC0033	\$266.00	Per annum	Υ	SUB
For Mid-Western Regional Council residents only					
Landing Fee - Aircraft weight less than 2 tonne	FC0867	\$6.20	Per tonne	Υ	SUB
Weight measured by Maximum Take Off Weight. M	inimum cha	rge of 1 tonne.			
Commercial Flying Schools - Aircraft less than 2 tonne	FC0034	\$2,500.00	Per aircraft, per annum	Υ	SUB
Flight schools may elect to pay either an annual fee	e or per land	ling fee.			
Mudgee Aero Club	FC0035	\$740.00	Per annum	Υ	SUB
for up to five general aviation or ultralight aircraft.					

continued on next page ... Page 7 of 70

		Year 22/23		CCT Pricing
Name	Ref No	Fee	Fee Unit	GST Policy
		(incl. GST)		- Tolloy

Landing Fees [continued]

Passenger Fees	FC0036	\$7.40	Per passenger, per landing	Υ	SUB
RPT operators only					
Care flight, Child Flight, Sydney SLSA Helicopter, Air Ambulance, Angel Flight, Little Wings or RFS NSW or charity flights	FC0037	No charge		Υ	SUB

Other Aerodrome Fees

Parking - Apron (non-hanger)	FC0908	24 hours free, then \$15/day		Υ	
Hire of aerodrome facility	FC0038 Plus AirAero Fac	\$1,225.00	Per day	Υ	SUB
Hire of conference room	FC0039 Plus AIRAer oCon	\$26.00	Per hour	Υ	SUB
Longer rate by negotiation					
Hire of terminal building office	FC0040 Plus AirAero Off	\$20.00	Per hour	Υ	SUB
Longer rate by negotiation					
Hire of terminal building function area	FC0041 Plus AirAero Fun	\$51.00	Per hour	Υ	SUB
Longer rate by negotiation					
Operate Car Rental Business at Airport Advertising and Sign Boards at Airport	FC0042 FC0043	\$755.00 \$307.00	Per annum Per annum	Y Y	SUB SUB
-					

ANIMAL & STOCK CONTROL

Companion Animals

Lifetime Registrations

Dog - Desexed (by relevant age)	FC0044	\$69.00	N	STAT	
Registration fee for a dog desexed by six months of	f age				
Dog - Desexed (by relevant age eligible pensioner)	FC0045	\$29.00	N	STAT	
Dog owned by an eligible pensioner and desexed by six months of age.					

continued on next page ... Page 8 of 70

Name	Ref No	Year 22/23	Fee Unit GS	- Pricin
Name	Rei No	Fee (incl. GST)	ree offit G	Policy
Lifetime Registrations [continued]				
•				
Dog - Desexed (sold by pound/shelter) Desexed dog sold by an eligible pound/shelter	FC0046	\$0.00	N	I STAT
Desexed dog sold by all eligible poulld/shelter				
Dog - Not Desexed or Desexed (after relevant age)	FC0047	\$234.00	N	I STAT
Combined registration fee and additional fee for a	dog not dese	exed by six months of age		
Dog - Not Desexed (not recommended)	FC0812	\$69.00	N	STAT
Dog with written notification from a vet that it should	ld not be des	sexed		
Dog - Not Desexed (recognised breeder)	FC0048	\$69.00	N	I STAT
Dog not desexed and kept by a recognised breede	er for breedin	ng purposes		
Dog - Working	FC0896	\$0.00	N	I STAT
Dog - Service of the State	FC0897	\$0.00	, ·	
Assistance Animal	FC0898	\$0.00	N	_
Cat - Desexed or Not Desexed	FC0871	\$59.00	N	
Desexed or non-desexed cat				
Cat - Eligible Pensioner	FC0872	\$29.00	N	
Desexed cat owned by an eligible pensioner	. 00072	Ψ20100		
	500070	40.00		
Cat - Desexed (sold by pound/shelter)	FC0873	\$0.00	N	I STAT
Desexed cat sold by an eligible pound/shelter				
Cat - Not Desexed (not recommended)	FC0874	\$59.00	N	I STAT
Cat with written notification from a vet that it should	d not be des	exed		
Cat - Not Desexed (recognised breeder)	FC0875	\$59.00	N	I STAT
Cat not desexed and kept by a recognised breede	r for breedin	g purposes		
Registration Late Fee	FC0899	\$19.00	N	I STAT
-9				-
Annual Permit Fees				
Cat not desexed by four months of age	FC0877	\$85.00	N	I STAT
Cat not desexed by 4 months of age				
Dangerous Dog	FC0878	\$206.00	N	STAT
Dog declared to be dangerous				
Restricted Dog	FC0879	\$206.00	N	I STAT
Dog declared to be a restricted breed or restricted	by birth			
Permit Late fee	FC0880	\$19.00	N	I STAT
An additional late fee is applicable if a permit is no				I SIAI
additional rate for is applicable if a permit is no	- paid for by	aajo allor tilo politili roquilo	sin took onoot	
Microchipping				
Microchip Service	FC0049	\$38.00	Y	' SUB
	. 55516	\$55.00		333

		Year 22/23			Pricing
Name	Ref No	Fee (incl. GST)	Fee Unit	GST	Policy
Animal Surrender Fees					
Small Dog or Cat	FC0050 Plus ANISur Smll	\$48.00	Per animal	N	SUB
Medium Dog	FC0051 Plus AniSur Med	\$58.00	Per animal	N	SUB
Large Dog	FC0052 Plus ANISur Lrge	\$79.00	Per animal	N	SUB
Greyhound / Commercial	FC0053 Plus ANISur Comm	\$0.00	Per animal	N	SUB
Collection Fee	FC0054 Plus ANISur Cfee	\$18.00	per animal	N	SUB
Council ranger collection of animal for surrender					
Impound ⁹ Pologo Foos					
Impound & Release Fees					
Release Fees – First Release	FC0055	\$36.00		N	SUB
Release Fees – Second and Subsequent Release	FC0056	\$56.00		N	SUB
Within 12 months of first release					
Sustenance Fee	FC0057	\$24.00	Per day	N	SUB
Trap Hire					
Trap Hire Fee	FC0058 Plus TrapHir e	\$36.00	Per week	Υ	SUB
Trap Hire – Refundable Deposit	FC0059	\$150.00	per trap	N	BOND
Other Animal Control Fees					
Dangerous/Menacing/Restricted Dog Collar – Medium	FC0060	\$40.00	Each	Υ	FCR
Dangerous/Menacing/Restricted Dog Collar – Large	FC0061	\$44.00	Each	Υ	FCR
Dangerous/Menacing/Restricted Dog Collar – Extra Large	FC0062	\$51.00	Each	Υ	FCR
Rehome/Adoption Fee – Cat or Dog	FC0063 Plus AniOth ReHm	\$87.00	Each animal	Y	SUB

		Year 22/23		Driging
Name	Ref No	Fee	Fee Unit	GST Pricing Policy
		(incl. GST)		rondy

Stock Impounding

Stock Impounding

Sale of impounded stock	FC0064	Impounded stock not claimed by owners will be sold at auction and sales proceeds, less any outstanding charges, will be returned to the stock owner if they can be identified		Y	REF
-------------------------	--------	---	--	---	-----

Impounding Fees – First Offence

Sheep, Goats & Pigs	FC0065	\$9.60	Per head	N	DCR
All Other Animals	FC0066	\$38.00	Per head	N	DCR

Impounding Fees – Repeat Offence (within 3 months of the first offence)

Sheep, Goats & Pigs	FC0067	\$12.30	Per head	N	DCR
All Other Animals	FC0068	\$71.00	Per head	N	DCR

Impounding Travel & Labour

Impounding Officer – Travel	FC0069	\$0.85	Per kilometre	N	DCR
Impounding Officer – Labour	FC0070	\$61.00	Per hour	N	DCR
After Hours Callout	FC0071	\$123.00	Per person, per hour.	N	DCR
Minimum charge of 4 hours					

Sustenance

Sheep, Goats & Pigs	FC0072	\$9.60	Per head, per day	N	DCR
All Other Animals	FC0073	\$13.50	Per head, per day	Ν	DCR

Other Stock Impounding Fees

Transport of Impounded Stock	FC0074	At direct cost, plus 10% admin recovery	N	FCR
Damage to Property by Trespassing Stock	FC0075	At direct cost, plus 10% admin recovery	Y	FCR

BUILDING APPROVALS & CERTIFICATES

Where a development consent, complying development certificate or construction certificate was required for the erection of the building and no such consent or certificate was obtained, the fee to be applied is the total sum of each of the relevant building certificate fee, development application fee, complying development certificate fee, and construction certificate fee.

		Year 22/23		Drining
Name	Ref No	Fee	Fee Unit	GST Pricing Policy
		(incl. GST)		1 oney

Construction Certificate & Complying Development Certificates

Building – Class 1

Class 1 fees also apply to Section 68 applications for transportable homes

Less than 100m2	FC0076 Rams CCClas s1	\$444.00		Υ	ROR
Greater than 100m2	FC0077 Rams CCClas s1	\$635.00		Y	ROR
Alterations and additions to a Class 1 dwelling	FC0784 Rams CCClas s1AL	\$444.00		Y	ROR
Residential dual occupancies including construction of a secondary dwelling associated with a new dwelling	FC0785 Rams CCClas s1DU	\$845.00	Per development	Y	ROR

Building – Class 2 to 9

Under 300m2	FC0080 Rams CClass 3569	\$820.00	Υ	ROR
300 to 499m2	FC0081 Rams CClass 3569	\$1,480.00	Υ	ROR
500 to 1,999m2	FC0082 Rams CClass 3569	\$2,140.00	Υ	ROR
2,000m2 and over	FC0083 Rams CClass 3569	\$5,410.00	Υ	ROR

Building – Class 10a

Under 100m2	FC0084 Rams CCClas s10	\$281.00	Per application	Υ	ROR
Include the sum of multiple buildings					
100m2 and above	FC0085 Rams CCClas s10	\$411.00	Per application	Υ	ROR
Include the sum of multiple buildings					

Name	Ref No	Year 22/23 Fee	Fee Unit	GST	Pricing
		(incl. GST)			Policy
Building – Class 10b					
Swimming Pool	FC0088 Rams CCPool s	\$352.00	Per Swimming Pool	Y	ROR
used for the sum of multiple structures e.g 1 fence	and 1 retain	ing wall = 2 x \$155.00			
Other Structures such as fences, retaining walls, masts etc	FC0786 Rams CCOth Struc	\$158.00	Per Structure	Y	ROR
Building – Class 10c					
Private Bushfire Shelter	FC0787 Rams CCClas s10c	\$530.00	Per Shelter	Υ	ROR
General Development Code included CDC approval under Part 4A of the SEPP (Exempt and Complying Codes) 2008	FC0089 Rams CDCGe	B, Home Businesse \$595.00	s, Tents or Mar	quee Y	S ROR
Note: additional inspection fees apply based on nur	nDC nber of insp	pections required dependent on	building classification.		
Container Recycling Facilities Cod	de				
Container Recycling Facilities Coo CDC approval under Part 5B of the SEPP (Exempt and Complying Codes) 2008	FC0090 Rams CDCCR F	\$595.00		Y	ROR
CDC approval under Part 5B of the SEPP	FC0090 Rams CDCCR F		building classification.	Y	ROR
CDC approval under Part 5B of the SEPP (Exempt and Complying Codes) 2008	FC0090 Rams CDCCR F		building classification.	Y	ROR
CDC approval under Part 5B of the SEPP (Exempt and Complying Codes) 2008 Note: additional inspection fees apply based on nur	FC0090 Rams CDCCR F		building classification.	Y	ROR
CDC approval under Part 5B of the SEPP (Exempt and Complying Codes) 2008 Note: additional inspection fees apply based on nur Demolition Code CDC approval under Part 7 of the SEPP (Exempt	FC0090 Rams CDCCR F mber of insp FC0091 Rams CDCDe	pections required dependent on	building classification.		
CDC approval under Part 5B of the SEPP (Exempt and Complying Codes) 2008 Note: additional inspection fees apply based on nur Demolition Code CDC approval under Part 7 of the SEPP (Exempt and Complying Codes) 2008	FC0090 Rams CDCCR F mber of insp FC0091 Rams CDCDe	pections required dependent on	building classification.		

Note: Inspection packages based on number of inspections required dependent on building classification.

Page	13	of	70

Name	Ref No	Year 22/23 Fee (incl. GST)	Fee Unit	GST	Pricing Policy
Assessment of Alternative Fire Solution					

Assessment of Performance Solution – up to 2 separate performance solutions per development	FC0093 Rams BACAs sFire	\$391.00	Y	FCR
Assessment of Performance Solution – 3 or more separate performance solutions per development	FC0094 Rams BACAs sFire	\$740.00	Υ	FCR

Modification of Construction Certificate or Complying Development Certificate

All classes	FC0095 Rams	50% of original application fee	Y	FCR
	BACMo dAll			

Appointment of Principal Certifier and Building Compliance Inspections

Inspection Package Fees where Council is the Principal Certifier

Class 1 – Residential Dwelling under 100m2	FC0096 Rams CCPIDr nDwl	\$460.00	Per dwelling	Υ	REF
Class 1 Residential Dwellings 100m2 and above	FC0788 Rams CCPIDr nDwl	\$635.00		Υ	REF
Residential dwelling alterations/additions	FC0097 Rams BACIns pRes	\$145.00	Per inspection	Υ	REF
To be determined on assessment of proposal at lod	gement of (CC and notification of PCA			
Residential Attached Dual Occupancies	FC0098 Rams CCPIDr nDO	\$1,020.00	Per Development	Υ	REF
Includes mandatory inspections of both dwellings					
Residential Detached Dual Occupancies	FC0099 Rams CCPIDr nDE	\$635.00	Per dwelling	Υ	REF
Class 10a buildings (less than 100m2)	FC0101 Rams CCPIDr nShd	\$291.00	Sum of all new buildings	Υ	REF
Class 10a buildings (100m2 and above)	FC0789 Rams CCPIDr nShd	\$433.00		Y	REF
Sum of all new buildings					

continued on next page ... Page 14 of 70

		Year 22/23		Driging
Name	Ref No	Fee	Fee Unit	GST Pricing Policy
		(incl. GST)		1 oney

Inspection Package Fees where Council is the Principal Certifier [continued]

All Swimming Pools	FC0102 Rams CCPIDr nSwm	\$437.00	Per swimming pool	Υ	REF
Class 10b structures (Fences, retaining walls)	FC0103 Rams CCClas s10b	\$297.00	Per structure	Υ	REF
Residential Units	FC0104 Rams CCPIDr nUnt	\$377.00	Per unit	Υ	REF
Additional building inspections as required greater than 30km from MWRC Mudgee Administration Centre	FC0105 Rams CCPIDr nBI2	\$151.00	Per additional inspection	Υ	REF
Commercial or Industrial Class 2, 3, & 4 – 2,000m2 and under	FC0106 Rams CCPICo m2-4	\$755.00	Per building	Υ	REF
Commercial or Industrial Class 2, 3, & 4 – over 2,000m2	FC0107 Rams CCPICo m2-4	\$930.00	Per building	Υ	REF
Additional inspections required for class 2, 3, &4	FC0108 Rams CCPIC m2-4A	\$174.00	Per inspection	Υ	REF
Commercial or Industrial Class 5-9, 2,000m2 and under	FC0109 Rams CCPIC om5-9	\$785.00	Per building	Υ	REF
Commercial or Industrial Class 5-9 over 2,000m2	FC0110 Rams CCPIC om5-9	\$1,065.00	Per building	Υ	REF
Additional inspections required for Class 5-9	FC0111 Rams CCPIC m5-9A	\$266.00	Per inspection	Υ	REF
Building Inspection for Approvals (older than 5 years)	FC0112 Rams CCPIDr nBI4	\$189.00	Per inspection	Υ	REF

Major Projects Integrated Construction Certificate & Principal Certifying Service

Service includes pre Construction Certificate consultation; processing of Construction Certificate(s), progress inspections; consultations; and processing of Occupation Certificate(s)	FC0113 Rams BACMjr Prj	Cost + 10% + GST. Fee may be varied by up to 50% based on complexity and scale. Quotations available upon request.	Y	FCR
---	---------------------------------	--	---	-----

		Year 22/23		Drieine
Name	Ref No	Fee	Fee Unit	GST Pricing Policy
		(incl. GST)		1 only

Inspections required under the LG Act

Inspection Package Fees

Section 68 Transportable Home	FC0100	\$296.00	Per dwelling	N	REF
	Rams				
	S68Ins				
	pDwl				

Appointment of MWRC as the Principal Certifier to replace private certifier

Inspection Package Fees where Council is not the Principal Certifier

For Class 1 or 10 buildings	FC0114 Rams	\$785.00	Per appointment	Υ	REF
For Class 2 to 9 buildings	FC0115 Rams	\$1,580.00	Per appointment	Υ	REF

Other Building Approvals & Certificates

Application and Inspection Fees for Plumbing & Drainage

Section 68 Application – to be charged for any works involving plumbing and drainage	FC0116 Rams S68Cla ss1a	\$174.00		N	REF
Plus inspection fees as listed below:					
Residential Dwellings	FC0118 Rams S68Ins pDPD	\$312.00	Per dwelling	N	REF
Dual Occupancies	FC0119 Rams S68Ins pDPD	\$312.00	Per dwelling	N	REF
Units	FC0120 Rams S68Ins pUnt	\$312.00	Per unit	N	REF
Alterations and garages	FC0121 Rams S68Ins pshd	\$312.00	Per structure	N	REF
Fee based on extent of works	FC0790 Rams S68Ins pExt	\$145.00	Per inspection	N	REF
Where plumbing and drainage works require less of	r more than	3 inspections			
Commercial or Industrial Class 2 to 9	FC0122 S68Ins pDPD	\$312.00	Per unit	N	REF

continued on next page ... Page 16 of 70

		Year 22/23		Drining
Name	Ref No	Fee	Fee Unit	GST Pricing Policy
		(incl. GST)		1 only

Application and Inspection Fees for Plumbing & Drainage [continued]

Trade waste	FC0123	\$97.00	Per inspection	N	REF
	Rams				
	S68Ins				
	pTrW				

Building Information Certificates

Building Certificate Classes 1 and 10	FC0124 Certs 317AEF ee1	\$250.00	For each dwelling on the allotment	N	STAT
Building Certificate Classes 2 to 9 under 200m2	FC0125 Certs 317AEF ee2	\$250.00	Per building	N	STAT
Building Certificate Classes 2 to 9 200m2 to 2,000m2	FC0126 Certs 317AEF ee2	\$250 plus \$0.50/m2 over 200m2		N	STAT
Building Certificate Classes 2 to 9 over 2,000m2	FC0127 Certs 317AEF ee2	\$1,165 plus \$0.075/m2 over 2,000m2		N	STAT
Building Certificate reinspection	FC0128 Certs BldCrtR ein	\$90.00		N	STAT
Copy of Building Certificate	FC0129 Certs BldInfC opy	\$13.00		N	STAT

Caravan Parks & Camping Grounds

Initial approval inspection fee	FC0130 Rams CampG rdlns	\$13.50	Per site	N	DCR
Initial approval inspection fee – minimum fee for development (less than 12 sites)	FC0131 Rams CampG rdIns	\$119.00	Per site	N	DCR
Approval renewal or continuation inspection fee	FC0132 Rams CampG rdIns	\$13.50	Per site	N	DCR
Approval renewal or continuation inspection fee – minimum fee for development (less than 17 sites)	FC0133 Rams CampG rdIns	\$119.00	Per site	N	DCR
Amended approval fee	FC0134 Plus Carava nPkA	\$76.00		N	DCR

Name	Ref No	Year 22/23 Fee	Fee Unit	GST	Pricing Policy
		(incl. GST)			
Drainage Diagrams					
Drainage Diagram (Council Sewer Mains)	FC0136 Certs Drainag eCS	\$34.00	Per certificate	N	FCR
Manufactured Home Estates					
Home inspection fee	FC0137 Rams MHEH mlnsF	\$13.50	Per unit	N	DCR
Home reinspection fee	FC0138 Rams MHEH mRInsF	\$13.50	Per unit	N	DCR
Associated structure inspection fee	FC0139 Rams MHEAs rtFee	\$13.50	Per unit	N	DCR
Associated structure reinspection fee	FC0140 Rams MHEAs rtRfe	\$13.50	Per unit	N	DCR
Occupation Certificates					
Council registered Occupation Certificates	FC0141 Rams OccCer t1	\$36.00	Per certificate	N	STAT
Occupation Certificates for a change of use with no building works – Involving Class 1 or Class 10 buildings	FC0142 Certs NoBld1- 10	\$166.00	Per use	Υ	FCR
Occupation Certificates for a change of use with no building works – Involving Class 2 – 9 buildings	FC0143 Certs NoBld2- 9	\$291.00	Per use	Y	FCR
Registration of privately issued Occupation Certificates	FC0144 Rams OccPriv C10	\$36.00	Per certificate	N	STAT
Construction Certificates					
Registration of privately issued Construction Certificates	FC0145 Rams OccPriv	\$36.00	Per certificate	N	STAT

GST	Pricing Policy
	Policy
N	FCR
N	FCR
N	REF
N	FCR
N	ROR
N	STAT
Υ	STAT
Υ	STAT
	Y

SwmIns pSec

FC0153 Plus

SwmNt cePub

\$100.00

Notice of Public Swimming Pool

STAT

Ν

		Year 22/23		Drining
Name	Ref No	Fee	Fee Unit	GST Pricing Policy
		(incl. GST)		1 oney

CARAVAN PARKS

Mudgee Valley Park

Accomodation

Cabins	FC0894	Prices are seasonal and available on the website mudgeevalleypark.com.au or by contacting Mudgee Valley Park.	Per cabin	Y	ROR		
A variety of cabins including studio units, one-bedroom cabins and delux two-bedroom cabins.							
Caravans and Camping	FC0895	Prices are seasonal and available on the website mudgeevalleypark.com.au or by contacting Mudgee Valley Park.	Per site	Y	ROR		
Powered and unpowered sites for caravans and camping.							

Amenities

Drying Fee	FC0906	\$5.00	Per 45 min drying cycle	Υ	REF
Washing Fee	FC0905	\$5.00	per wash	Υ	REF

CEMETERIES

Monumental / Lawn Cemeteries and Rural Cemeteries

Land – All Lawn & Monumental Sections

Purchase of Land	FC0155 Plus CemMo nPrch	\$1,415.00		Υ	SUB	
Includes maintenance as per Council works program. No charge for infant under 6 months						
Plot Reservation Marker	FC0156 Plus CemMo nPltR	\$235.00		Υ	DCR	
Temporary marking fee	FC0157 Plus CemMo nTMkF	\$59.00	Per site	Υ	SUB	

Name	Ref No	Year 22/23 Fee (incl. GST)	Fee Unit	GST	Pricing Policy
Interment – All Lawn & Monumen	tal Secti	ions			
Infant (under 6 months)	FC0158 Plus CemIntl nfy	\$288.00		Y	SUB
Child (6 months – 17 years old)	FC0159 Plus CemInt ChId	\$452.00		Y	SUB
Adult (over 18 years old)	FC0160 Plus CemInt Adlt	\$905.00		Y	SUB
Weekends and Public Holidays	FC0161 Plus CemInt WkPH	\$1,385.00		Υ	SUB
Fee to replace standard fees for all age categories.					
Interment – Memorial Tree Beds					
Interment Fee- Single Bed	FC0162 Plus CemInt FeeS	\$81.00		Υ	SUB
Purchase of Land – Single Bed	FC0163 Plus CemInt SpcS	\$244.00		Υ	SUB
Interment Fee – Family	FC0164 Plus CemInt FeeF	\$600.00	Includes 8 plots	Υ	SUB
Purchase of Land – Family	FC0165 Plus CemInt SpcF	\$1,885.00	Includes 8 plots	Y	SUB

Cremations

Plot Purchase- Niche Wall	FC0166 Plus CemCr eAsh	\$281.00	Υ	SUB
Fee includes interment.				
Ashes Interment – existing grave	FC0167 Plus CemCr eAshG	\$145.00	Y	SUB

Headstone – Monumental Section Only (Permits)

Erect stonework around or on grave	FC0168 Plus CemHst	\$71.00	N	۱ :	SUB
	Stne				

continued on next page ... Page 21 of 70

Name	Ref No	Year 22/23 Fee (incl. GST)	Fee Unit	GST Pricing Policy
------	--------	----------------------------------	----------	-----------------------

Headstone - Monumental Section Only (Permits) [continued]

Erect single monument	FC0169 Plus CemHst Sing	\$93.00	N	SUB
Erect double monument – 1 headstone	FC0170 Plus CemHst Db1H	\$167.00	N	SUB
Erect double monument – 2 headstones	FC0171 Plus CemHst Db2H	\$194.00	N	SUB

Plaques

Design, proof and quote for plaque	FC0172 Plus CemPlq Desg	\$75.00	Y	DCR
Standard size 230mm x 160mm. Does not include	actual plaque			
Purchase of plaque	FC0173 Plus CemPlq Prch	At cost	Υ	DCR
Installation of plaque by Council	FC0174 Plus CemPlq Inst	\$93.00	Υ	DCR
Applies to all areas including memorial wall				

Exhumation

Exhumed land maintenance	FC0175 Plus CemEx hLand	\$232.00	Y	SUB
Administrative, contractor and maintenance fee				

COMMUNITY BUILDINGS

<u>Cancellation Terms for Council Venue Hires</u>: If a booking is cancelled **30+ days** from hire then **100%** of fees will be returned, if cancelled **14-29 days** from hire then **50%** of hire fees will be returned & if cancelled **less than 14 days** from hire **0%** hire fees will be returned.

		Year 22/23		Driging
Name	Ref No	Fee	Fee Unit	GST Pricing Policy
		(incl. GST)		1 oney

All Community Buildings

Business Hire – businesses, government agencies, and other for profit organisations

Private Hire – Weddings, parties, private functions

Community Hire - Schools, youth organisations, not for profit community groups

Local Artist status to be determined by relevant Arts Council - Mudgee, Gulgong or Rylstone

The hire and use of Council community buildings is subject to the relevant terms and conditions, which covers aspects such as access, payment terms, and cancellation fees. Prior to entering into a facility hire arrangement, users should review the applicable terms and conditions. A cancellation fee of 50% of the hire fee will apply when less that 14 days notice is provided of cancellation

Security Bonds

Security bond for parties and functions which include the service of alcohol	FC0177	\$550.00	N	BOND	
This bond applies to all community buildings					
Security bond for all weekly hires	FC0178	\$550.00	N	BOND	
This bond applies to all community buildings					
Rylstone Memorial Hall – Twin Town Players	FC0179	\$0.00	N	BOND	
Twin Town Players are exempt from paying security bond for the Rylstone Memorial Hall only.					

Cleaning Fee

Cleaning fee (if additional cleaning is required	FC0887	\$41.00	Per hour	Υ	SUB
following a hire)					

Gulgong Memorial Hall, Rylstone Memorial Hall, Kandos Community Hall

All user groups to supply own materials, and clean facilities after use

Private or Business Hire

Hall hire – half day	FC0181	\$138.00	Maximum of 4 hours	Υ	SUB
Hall hire – daily	FC0182	\$174.00		Υ	SUB
Hall hire – weekly	FC0183	\$470.00		Υ	SUB

Community or Local Artist Hire

Hall hire – half day	FC0184	\$75.00	Maximum of 4 hours	Υ	SUB
Hall hire – daily	FC0185	\$99.00		Υ	SUB
Hall hire – weekly	FC0186	\$256.00		Υ	SUB

Gulgong Memorial Hall

All user groups

Kitchen Hire	FC0187	\$34.00	Per da	v Y	SUB
1 1101101111110		+000		, -	~~-

		Year 22/23		Driging
Name	Ref No	Fee	Fee Unit	GST Pricing Policy
		(incl. GST)		1 oney

Rylstone Memorial Hall

Community or Local Artist Hire

Twin Town Players – Rehearsals	FC0188	No charge	Υ	SUB
--------------------------------	--------	-----------	---	-----

Mudgee Library

Please note: this facility also attracts a security bond.

For further details please refer to 'Community Buildings' security bonds.

Private or Business Hire – Library Meeting Room (large)

Library Meeting Room (large) hire – half day	FC0190	\$97.00	Υ	SUB
Maximum of 4 hours				
Library Meeting Room (large) hire – daily	FC0191	\$184.00 Per day	Υ	SUB

Community Hire – Library Meeting Room (large)

Library Meeting Room (large) hire – half day	FC0192	\$49.00	Υ	SUB
Maximum of 4 hours				
Library Meeting Room (large) hire – daily	FC0193	\$86.00 Per day	Υ	SUB

Library Meeting Room (small)

Private or Business Hire	FC0194	\$12.70	Per hour	Υ	SUB
Community Hire	FC0195	\$6.30	Per hour	Υ	SUB

Mudgee Town Hall Theatre

Private or Business Hire – Auditorium, Green Room & Dressing Room

Upper floor and equipment hire – daily	FC0197	\$715.00	Per day	Υ	SUB
Upper floor and equipment hire – weekly	FC0198	\$2,490.00	Per week	Υ	SUB
Monday to Sunday					

Community Hire – Auditorium, Green Room & Dressing Room

Upper floor and equipment hire – daily	FC0199	\$238.00	Per day	Υ	SUB
Upper floor and equipment hire – half daily	FC0200	\$128.00	Per half day	Υ	SUB
Maximum 4 hours					
Upper floor and equipment hire – weekly	FC0201	\$715.00	Per week	Υ	SUB

Name	Ref No	Year 22/23 Fee (incl. GST)	Fee Unit	GS III	ricing olicy
------	--------	----------------------------------	----------	--------	-----------------

Town Hall Cinema - Ticket Prices

Adult	FC0202	\$15.00	Υ	SUB
Concession	FC0203	\$10.00	Υ	SUB
Child Under 5	FC0204	No charge	Υ	SUB

Rural Fire Service

Brigade Buildings

All user groups other than RFS	FC0205	\$29.00	Per day	Υ	SUB
--------------------------------	--------	---------	---------	---	-----

Rylstone Amenities Building

Please note: this facility also attracts a security bond.

For further details please refer to 'Community Buildings' security bonds.

Private or Business Hire

Building hire – daily	FC0207	\$164.00	Per day	Υ	SUB
Building hire – weekly	FC0208	\$470.00	Per week	Υ	SUB

Community or Local Artist Hire

Building hire – daily	FC0209	\$65.00	Per day	Υ	SUB
Building hire – weekly	FC0210	\$194.00	Per week	Υ	SUB

Mudgee Arts Precinct

Private, Business or Government Hire

Community Gallery Space Hire - Weekly	FC0881	\$510.00	Per week	Υ	SUB
Conference/Seminar Room - Daily	FC0882	\$410.00	Per day	Υ	SUB
Conference/Seminar Room - Weekly	FC0883	\$1,225.00	Per week	Υ	SUB
Technical Suite Hire - Daily	FC0921	\$180.00	Per Day	Υ	
Workshop (Large) Hire - Daily	FC0913 FC0913	\$180.00	Per Day	Υ	
Workshop (Large) Hire - Weekly	FC0915 FC0915	\$900.00	Per Week	Υ	
Workshop (Small) Hire - Daily	FC0917	\$87.00	Per Day	Υ	
Workshop (Small) Hire - Weekly	FC0919 FC0919	\$434.00	Per Week	Υ	

Community or Local Artist Hire

Community Gallery Space Hire - Weekly	FC0884	\$255.00	Per week	Υ	SUB
Conference/Seminar Room - Daily	FC0885	\$205.00	Per day	Υ	SUB
Conference/Seminar Room - Weekly	FC0886	\$615.00	Per week	Υ	SUB

continued on next page ... Page 25 of 70

Name	Ref No	Year 22/23 Fee	Fee Unit	GST	Pricing Policy
		(incl. GST)			

Community or Local Artist Hire [continued]

Technical Suite Hire - Daily	FC0920 FC0920	\$85.00	Per Day	Y
Workshop (Large) Hire - Daily	FC0912	\$85.00	Per Day	Υ
Workshop (Large) Hire - Weekly	FC0914 FC0914	\$425.00	Per Week	Υ
Workshop (Small) Hire - Daily	FC0916	\$44.00	Per Day	Υ
Workshop (Small) Hire - Weekly	FC0918	\$217.00	Per Week	Υ
Workstation Hire - Daily	FC0910	\$20.00	Per Day	Υ
Workstation Hire - Weekly	FC0911	\$100.00	Per Week	Υ

Cultural Development - Workshops and Events

Cultural Workshop Supplies	FC0922	Price as advertised for	Price as advertised	Υ
		each event.	for each event.	

Rylstone Small Hall

Hall hire – daily	FC0892	\$80.00	Per day	Υ	SUB
Hall hire – half day	FC0891	\$65.00	Maximum of 4 hours	Υ	SUB

COMMUNITY SERVICES

Community Transport

Car Transport – Outside of MWRC Region – Single Passenger

Trip – Dubbo, Lithgow or Bathurst	FC0216	\$72.00	N	SUB
Trip – Orange	FC0217	\$102.00	N	SUB
Trip – Penrith	FC0218	\$123.00	N	SUB
Trip – Parramatta	FC0219	\$133.00	N	SUB
Trip – Sydney	FC0220	\$143.00	N	SUB

Car Transport – Outside of MWRC Region – Multiple Passenger

Trip – Dubbo, Lithgow or Bathurst	FC0221	\$51.00	Per client	N	SUB
Trip – Orange	FC0222	\$66.00	Per client	N	SUB
Trip – Penrith	FC0223	\$87.00	Per client	N	SUB
Trip – Parramatta	FC0224	\$92.00	Per client	N	SUB
Trip – Sydney	FC0225	\$102.00	Per client	N	SUB

Car Transport – Within MWRC Region

Zone 1 – Single	FC0226	\$5.50	Town	N	SUB
Zone 1 – Return	FC0227	\$11.00	Town	N	SUB

continued on next page ... Page 26 of 70

Name	Ref No	Year 22/23 Fee	Fee Unit	GST Pricing
		(incl. GST)		Folicy

Car Transport – Within MWRC Region [continued]

Zone 2 – Single	FC0228	\$11.00		N	SUB
Zone 2 – Return	FC0229	\$19.00		N	SUB
Zone 3 – Single	FC0230	\$15.00		N	SUB
Zone 3 – Return	FC0231	\$28.00		N	SUB
Zone 4 – Single	FC0232	\$18.00		N	SUB
Zone 4 – Return	FC0233	\$34.00		N	SUB
Zone 5 – Single	FC0234	\$22.00		N	SUB
Zone 5 – Return	FC0235	\$40.00		Ν	SUB
Zone 6 – Single	FC0236	\$25.00		N	SUB
Zone 6 – Return	FC0237	\$47.00		Ν	SUB
Zone 7 – Single	FC0238	\$26.00		N	SUB
Zone 7 – Return	FC0239	\$52.00		N	SUB
Additional stops during local trips	FC0240	\$2.00	Per stop	N	SUB

Transport for NDIS Participants

Booking fee	FC0241	\$2.00	Per booking	N	FCR
Kilometre rate	FC0242	\$0.72	Per kilometre	Ν	FCR

Transport for Full Cost Passengers

Booking fee	FC0243	\$2.20	Per booking	Υ	FCR
Kilometre rate	FC0244	\$0.80	Per kilometre	Υ	FCR

Passengers not covered under Transport for NSW funding

Point to point levy	FC0245	\$1.10	Per passenger, per	Υ	STAT
			booking		

Family Day Care

Family Day Care

Parents Administration Fee	FC0246	\$1.45	Per hour	N	SUB
Educators Levy	FC0247	\$18.00	Per week	N	SUB
New Family Registration	FC0769	\$50.00	per family	Υ	SUB
One-off charge					

Meals on Wheels

Hot Meals

Main Meal	FC0249	\$7.90	N	SUB
Soup	FC0250	\$4.00	N	SUB

Name		Year 22/23			Pricing
Name	Ref No	Fee (incl. GST)	Fee Unit	GST	Policy
Chilled Meals					
Sweets	FC0251	\$3.70		N	SUB
Frozen Meals					
Main Meal	FC0252	\$7.70		N	SUB
Roasts	FC0253	\$7.90		N	SUB
Sandwiches					
Sandwiches – Non Meat	FC0255	\$3.90		N	SUB
Sandwiches – Meat	FC0256	\$5.10		N	SUB
Meals on Wheels — NDI NDIS plans only cover costs of meal pre Ingredients (one third of the total price p	eparation and delivery (tw		eal).		
Hot Meals					
Main Meal	FC0258	\$8.70		N	DCR
Soup	FC0259	\$4.10		N	DCR
Chilled Meals					
Sweets	FC0260	\$4.10		N	DCR
Frozen Meals					
Main Meal	FC0261	\$8.50		N	DCR
Roasts	FC0262	\$8.70		N	DCR
Sandwiches					
Sandwiches – Non Meat	FC0264	\$4.10		N	DCR
Sandwiches – Meat	FC0265	\$5.60		N	DCR
Meals on Wheels – Full	Cost Recovery	,			
Hot Meals					
Main Meal	EC0266	\$10.00		N	DCB

Main Meal	FC0266	\$10.00	N	DCR
Soup	FC0267	\$4.00	N	DCR

Chilled Meals

Sweets	FC0268	\$5.00	N	DCR
Sweets	1 00200	Ψ3.00	I N	DOIL

Name	Ref No	Year 22/23 Fee Fee Unit (incl. GST)	GST	Pricing Policy
Frozen Meals				
Main Meal	FC0269	\$9.60	N	DCR
Roasts	FC0270	\$9.80	N	DCR
Sandwiches				
Sandwiches – Non Meat	FC0272	\$8.00	N	DCR

\$8.00

ENVIRONMENTAL HEALTH

Onsite Sewage Management Systems

Inspection frequency: High risk -1 every 2 years; Medium risk -1 every 4 years; Low risk -1 every 5 years. Risk categories are determined at initial inspection.

FC0273

Septic Systems

Sandwiches – Meat

Section 68 application to install new system, including inspection	FC0274 Rams S68Sep tic	\$486.00		N	ROR
Modification to a Section 68 approval to install	FC0275 Rams EnHSe pMod	\$174.00		N	DCR
Where the design of an approved system is modified	ed				
Septic Registration Fee	FC0276 Rams SepticR eg	\$27.00	Per assessment	N	DCR
Approval to Operate renewal for existing Onsite Septic systems	FC0277 Rams S68Ins pSep	\$145.00	Per assessment	N	DCR
Inspection of existing systems requiring a new App	roval to Ope	erate			

Other Environment

Bushfire Hazard Assessment

Bushfire Attack Level (BAL) Certificate for Complying Development Application (for either Council or Privately certified CDC's)	FC0279 Plus EnHBs hCDA	\$358.00	Y	DCR
Bushfire Hazard Assessment for DA/CC/CDC	FC0280 Rams EnHBs hDACD	\$585.00	Y	DCR

DCR

		Year 22/23		Drining
Name	Ref No	Fee	Fee Unit	GST Pricing Policy
		(incl. GST)		loney

Public Health & Food Hygiene

Mortuaries & Undertakers

Registration of Mortuary	FC0281 Plus s609Re g	\$140.00	N	DCR
Inspection	FC0282 Plus s609Ins p	\$145.00	N	DCR
Approval to operate as an Undertaker	FC0283 Plus s609Ap prv	\$140.00	N	DCR
Exhumation	FC0284 Plus EnHMrt Exhm	\$340.00	N	DCR
Application for burial on private land	FC0285 Plus EnHMrt Burl	\$151.00	N	DCR

Business Premises

New registration – barbers, hairdresser, beauticians (Non skin penetration procedures)	FC0286 Plus EnHPr mNwRg	\$100.00		N	DCR
New registration – skin penetration	FC0287 Plus SkinPR eg	\$100.00		N	DCR
Inspections – Low Risk premises (barber, hairdresser, beautician)	FC0288 Plus CATCG ENRL	\$162.00	Per inspection	N	DCR
Inspections – High Risk premises (skin penetration, tattoo, waxing)	FC0289 Plus SkinPln sp	\$217.00	Per inspection	N	DCR
Inspections – street traders	FC0290 Rams sttrader	\$162.00	Per inspection	N	DCR

Food Inspections

Food inspection charges – Low Risk premises (including Home Based Food businesses)	FC0292 Plus FoodRi skC	\$162.00	Per inspection	N	DCR
Food inspection charges – Medium Risk premises	FC0293 Plus FoodRi skB	\$217.00	Per inspection	N	DCR

continued on next page ... Page 30 of 70

		Year 22/23		OCT Pricing
Name	Ref No	Fee	Fee Unit	GST Policy
		(incl. GST)		rondy

Food Inspections [continued]

Food inspection charges – High Risk premises	FC0294 Plus FoodRi skA	\$217.00	Per inspection	N	DCR
Inspections exceeding 1 hour	FC0295 Plus EnHFdI Exc1	\$81.00	For each additional half hour or part thereof	N	DCR
Reinspection fee due to unhygienic conditions	FC0297 Plus FoodRe insp	As per re-inspection, 50% of the original inspection fee based upon the property risk rating (low, medium or high)		N	DCR
Service of Food Premises Improvement Notice	FC0298 Plus FoodIm pNot	\$330.00	Per Improvement Notice	N	STAT

Mobile Vending Vehicles and Temporary Stalls in a Public Place

Section 68 application for Low Risk Food or non- food sales as a Temporary trader operating on Community land or in a Public Place (does not include registration fee) - one off event approval	FC0888	\$40.00	Per event	N	STAT
Section 68 application for a Temporary trader operating on Community land or in a Public Place (does not include registration fee) - annual approval	FC0296 Rams ENHFd Vs68	\$153.00	Per application	N	DCR

Other Public Health Fees

Cooling Towers - Inspection fee	FC0903	\$212.00	N	DCR
Cooling Towers - Notification fee	FC0902	\$115.00	N	DCR
Public Swimming Pools & Spas - Inspection fee	FC0901 PLUS PoolSp alns	\$212.00	N	DCR
Public Swimming Pools & Spas - Notification fee	FC0900	\$100.00	N	DCR
Resuscitation chart	FC0299 Plus EnHPH FResC	\$33.00	Y	DCR
Accommodation overflow inspections	FC0300 Plus Overflo W	\$119.00	N	ROR

Business Use of the Footpath

New application	FC0302 Plus FPathP	\$119.00	N	ROR
	R			

continued on next page ... Page 31 of 70

Name	Ref No	Year 22/23 Fee (incl. GST)	Fee Unit	GST	Pricing Policy
Business Use of the Footpath [co	ontinued]				
Annual renewal fee	FC0303 Plus FPathP rRnw	\$87.00		N	ROR
Area fee	FC0304 Plus FPathN ew	\$11.40	Per square metre of footpath used	N	ROR
Enclosure of a Public Place					
Works with a duration of up to a week	FC0305 Plus EnHEP PW1wk	\$130.00		N	ROR
Works involving the construct or maintenance of a single dwelling or units	FC0306 Plus EnHEP PWSdU	\$194.00	For two months, then \$80 per month thereafter	N	ROR
All Other Works	FC0307 Plus EnHEP PWall	\$259.00	For two months, then \$106 per month thereafter	N	ROR
Inspection of Water Carts Drawing	g from 1	own Water Supply			
Application Fee	FC0308	\$140.00		N	ROR

Application Fee	FC0308 Plus EnHWtr Fee	\$140.00	N	ROR
Annual inspection	FC0309 Plus EnHWtr Insp	\$147.00	N	ROR

Overgrown Blocks

Administration Fee	FC0310 Plus EnHOvr Admn	\$212.00	N	DCR
Clean-up Fee	FC0311 Plus EnHOvr ClnF	At cost	N	DCR

		Year 22/23		Driging
Name	Ref No	Fee	Fee Unit	GST Pricing Policy
		(incl. GST)		rondy

Weed Management

Weed Spraying

1 operator and vehicle	FC0312 Debtors	\$117.00	Per hour including travel from and to weeds depot.	N	DCR
Chemical cost not included in this rate - Cost of che	emical will d	epend on target species. Chemi	ical cost POA		
2 operators and vehicle	FC0313 Debtors	\$160.00	Per hour including travel from and back to weeds depot	N	DCR
Cost of chemical is not included - Chemical costs v	vill vary dep	ending on target species, POA f	or chemical costs.		
1 operator and boom spray vehicle	FC0314 Debtors	\$172.00	Per hour including travel from and back to weeds depot	N	DCR

Weeds Administration

Biosecurity enforcement action - 2nd or greater	FC0316	\$165.00	Per inspection	N	DCR
reinspection	Debtors				

Environmental Protection

Underground Petroleum Storage Systems (UPSS) - Inspection Fee	FC0904 Plus EnHPH FCIn	\$212.00	N	
Fee for clean-up, prevention and noise control notices	FC0301 Plus EnHPH FCIn	\$591.00	N	STAT

FINANCIAL SERVICES

Certificates

Section 603 Certificates

Section 603 Certificate Fee	FC0317 Certs 603fee	\$90.00	N	STAT
Aim to have 603 Certificates completed within 4 wor	king days	of receipt of 603 application		

		Year 22/23			Driging
Name	Ref No	Fee	Fee Unit	GST	Pricing Policy
		(incl. GST)			1 Only

Refund Processing

Refund Processing Fee	FC0318	\$20.00	Per refund request	Υ	SUB
-----------------------	--------	---------	--------------------	---	-----

One refund per financial year is free.

Subsequent requests for refund of a credit balance on rates, water usage and general debtor accounts will be charged the refund processing fee.

Debt Recovery

Interest on Overdue Rates & Annual Charges

Interest on Overdue Rates & Annual Charges Fee	FC0319	In accordance with section 566(3) of the Act, it has been determined that the maximum rate of interest payable on overdue rates and charges for the 2022-23 rating year will be:		N	STAT
---	--------	--	--	---	------

Process Filing & Issue Fees

Debt recovery fees are based upon the Local Court Fees & Professional Costs structure, and will be charged in relation to the recovery of outstanding rates, fees or charges. Debt recovery fees are subject to change without notice in accordance with any changes made to the Local Court Fees & Professional Costs structure.

Filing Fee – Statement Liquidated Claim – \$0.01 to \$20,000 – Corp	FC0321	\$290.00		N	STAT
Filing Fee – Statement Liquidated Claim – \$20,000.01 to \$100,000 – Corp	FC0322	\$600.00		N	STAT
Filing Fee – Examination Order – \$0.01 to \$100,000	FC0323	\$184.00		N	STAT
Filing Fee – Writ of Execution – \$0.01 to \$100,000	FC0324	\$90.00		N	STAT
Filing Fee – Warrant of Apprehension	FC0325	\$90.00		N	STAT
Service of Documents Fee	FC0326	\$70.00	Per defendant	N	STAT
Field Call Fee – Rural Areas	FC0327	\$50.00		N	STAT
Field Call Fee – Township Areas	FC0328	\$20.00		N	STAT
Preparation Fees – bankruptcy notice/winding up	FC0329	\$440.00		N	STAT
Preparation Fees – other documents	FC0330	\$250.00	Per hour	N	STAT

Miscellaneous Debt Recovery Fees

Certificate of Judgment	FC0331	\$58.00	N	STAT
On-line business or Company Searches	FC0332	\$70.00	N	STAT
Location Searches	FC0333	\$150.00	N	STAT
Title Searches	FC0334	\$70.00	N	STAT

Professional Costs – Amount of Claim \$0.01 to \$1,000

Issue Statement of Claim FC0335	\$252.00	N STAT
---------------------------------	----------	--------

continued on next page ... Page 34 of 70

Name	Ref No	Year 22/23 Fee (incl. GST)	Fee Unit	GST	Pricing Policy
Professional Costs – Amount of C	Claim \$0	.01 to \$1,000 [continu	ued]		
Default Judgment – Liquidated	FC0336	\$112.80		N	STAT
Professional Costs – Amount of C	Claim \$1	,000.01 to \$5,000			
Issue Statement of Claim	FC0337	\$378.00		N	STAT
Default Judgment – Liquidated	FC0338	\$169.20		N	STAT
Professional Costs – Amount of C	Claim \$5	,000.01 to \$20,000			
Issue Statement of Claim	FC0339	\$504.00		N	STAT
Default Judgment – Liquidated	FC0340	\$225.60		N	STAT
Professional Costs – Amount of C	Claim \$2	0,000.01 to \$100,00	0		
Issue Statement of Claim	FC0341	\$630.00		N	STAT
Default Judgment – Liquidated	FC0342	\$282.00		N	STAT
\$100,000 Writ of Execution Examination Order Attend Examination Attend and Examination – Non-appearance Warrant of Apprehension Application to Set Aside Default Judgment	FC0343 FC0344 FC0345 FC0346 FC0347 FC0348	\$253.00 \$374.00 \$273.00 \$199.00 \$199.00 \$165.00		N N N N N	STAT STAT STAT STAT STAT STAT
Appearances on Behalf of Counc	eil –				
Objections to or Refusal of Instalment Order	FC0349	\$250.00	Per hour	N	STAT
Defended Hearings of Claim	FC0350	\$250.00	Per hour	N	STAT
Winding-Up Costs Lump Sum	FC0351	\$2,426.00		N	STAT
Winding-Up Costs in addition to Winding-Up Costs Lump Sum	FC0352	\$250.00	Per hour	N	STAT
Dishonoured Payments					
Dishonour fees are recovered at cost, and are subject to change without notice in line with changes made by individual financial institutions	FC0353	Dishonour fees are recovered at cost, and are subject to change without notice in line with changes made by individual financial institutions		N	DCR
Dishonour Administration Fee	FC0354	\$29.00		N	DCR
This fee will be applied in addition to the dishonou	r fee that is c	harged to Council by individual	financial institutior	ıs	

		Year 22/23		Driging
Name	Ref No	Fee	Fee Unit	Pricing Policy
		(incl. GST)		loney

LIBRARY

Library Borrowings

Library Services

Replacement of lost items	FC0360	Replacement cost plus \$4		Ν	DCR
Replacement of lost Library Card	FC0361	\$2.00		Ν	DCR
Inter Library Loans – State and other Public Libraries	FC0363	\$7.50	Per item	Υ	SUB
Library Bag	FC0364	\$4.00	Per item	Υ	DCR

LIVESTOCK EXCHANGE

Mudgee Saleyards

Annual Agents Licence

Annual Agents Licence Fee	FC0365	\$3,990.00	Υ	SUB
Agents License Supplementary Fee	FC0366	0.25% of gross turnover per week	Y	SUB

Regular Sales – Vendor Fees

Sheep Sales	FC0367	\$0.66	Per head	Υ	SUB
Cattle Sales	FC0368	\$6.80	Per head	Υ	SUB
Scale Fees	FC0369	\$2.40	Per head	Υ	SUB

Regular Sales – Agent Fees

Sheep Sales	FC0370	\$0.31	Per head	Υ	SUB
Cattle Sales	FC0371	\$0.66	Per head	Υ	SUB
Scale Fees	FC0372	\$0.46	Per head	Υ	SUB

Special Sales Booking Fees

Special Sale Annual Booking Fee	FC0373	\$199.00	1 day per month	Υ	SUB
Special Sale Booking Fee	FC0374	\$118.00		Υ	SUB

Special Sales Turnover Fees

Special Sale Turnover Fees	FC0375	\$8.70	Per animal	Y SUB
----------------------------	--------	--------	------------	-------

Sustenance

Sheep, Goats & Pigs	FC0376	\$6.10	Per head per day	Υ	DCR
---------------------	--------	--------	------------------	---	-----

continued on next page ... Page 36 of 70

Name	Ref No	Year 22/23 Fee (incl. GST)	Fee Unit	GST	Pricing Policy
Sustenance [continued]					
All Other Animals	FC0377	\$12.30	Per head per day	Υ	DCR
Other Saleyards Fees					
After Hours Yard Callout	FC0378	\$307.00	Per call out	Υ	SUB
Carrier Use of Yard for Transaction of Sheep	FC0379	\$84.00	Per month	Υ	SUB
Casual Pen Hire – all animals	FC0380	\$4.00	Per head	Υ	SUB
minimum charge of \$10					
Casual Weigh – all animals	FC0381	\$5.10	Per head	Υ	SUB
minimum charge of \$20					
Private Weighing – all animals	FC0382	\$4.00	Per head	Υ	SUB
minimum charge of \$20					
Saleyards Canteen Facility Hire	FC0383	\$0.00	Per week	Υ	SUB
Sand or Manure Mix	FC0384	\$25.00	Per tonne	Υ	SUB
Truck wash					
Truck wash Key	FC0385	\$35.00	Per key	Υ	DCR
Truck wash Use	FC0386	\$0.65	Per minute	Υ	DCR

PARKS - ACTIVE & PASSIVE

<u>Cancellation Terms for Council Venue Hires</u>: If a booking is cancelled **30+ days** from hire then **100%** of fees will be returned, if cancelled **14-29 days** from hire then **50%** of hire fees will be returned & if cancelled **less than 14 days** from hire **0%** hire fees will be returned.

Parks & Gardens

Council does not permit exclusive use of space or facilities at MWRC Parks & Gardens

MWRC Parks & Gardens

Event booking- MWRC Parks & Gardens	FC0388	\$170.00		Υ	SUB
Fee for more than 50 in attendance excluding local	schools, ap	proved markets, RSL functions	and not for profit event	S	
Bond- MWRC Parks & Gardens event booking	FC0389	\$550.00		Ν	BOND
Access to power	FC0390	\$35.00	Per day	Υ	SUB
Excludes markets and RSL functions					
			_		
Fitness trainer annual registration fee	FC0391	\$248.00	Per annum (pro- rata)	Υ	SUB
Including but not limited to commercial fitness group	ps and pers	onal trainers.			
Copy of insurance need to be provided, list of book	ing dates (re	efer to dates parks are closed) a	and fee paid before a pe	ermit is	issued.
Bond- Fitness trainer access to amenities	FC0392	\$50.00		N	BOND
Bond for the provision of a key to the amenities, Ke	y needs to b	pe returned week end 30 June.			

continued on next page ... Page 37 of 70

Name	Ref No	Year 22/23 Fee	Fee Unit	GST Pricing
		(incl. GST)		Policy

MWRC Parks & Gardens [continued]

Key replacement	FC0393	\$33.00	Υ	FCR
Replacement of lost key or purchase of additional government area residents.	keys for Mid	Western Regional Council resid	dents, or key for out of local	

Mid-Western Sports Groups

Junior Sport

Junior Players	FC0394	\$15.80	Per player	Υ	SUB
18 years and under					

Senior Sport – No Gate Takings

Senior Players	FC0395	\$40.00	Per player	Υ	' S	UB
Over 18 years						

Senior Sport – Gate Takings

First Team	FC0396	\$2,480.00	Per team	Υ	SUB
Second Team	FC0397	\$1,870.00	Per team	Υ	SUB
Third and Subsequent Teams	FC0398	\$665.00	Per team	Υ	SUB

Cleaning

Amenities cleaning	FC0399	\$302.00	Υ	DCR
Charged if Club, Local School or other User Group	fails to leav	e amenities in a clean and tidy condition		

Sports Council Membership

Yearly membership fee	FC0400	\$26.00	Per registered club	Υ	EXT
-----------------------	--------	---------	---------------------	---	-----

Glen Willow Sports Complex

All bookings for Glen Willow, including bookings by Local Schools, require the relevant booking form found on Councils website. Field 3, 4, 5, 6

- MWRC school v one other school free of charge
- Carnivals or events (including trials and training) involving multiple schools from outside the region will incur the relevant fees for hire. Fields 1 and 2 normal fees apply.

Facility Hire

Glen Willow Field 2	FC0402	\$254.00	Per field for full day hire	Υ	SUB
Glen Willow Fields 3,4,5,6,7,8	FC0403	\$127.00	Per field for full day hire	Υ	SUB

		Year 22/23		Driging
Name	Ref No	Fee	Fee Unit	GST Pricing Policy
		(incl. GST)		1 oney

Glen Willow Grandstand

Clubs that elect to play their home games on the Glen Willow Main Field must play all home games on the Main Field. Such clubs will pay per game day fees as set out below, rather than the normal MWRC Team Fees (Junior/Senior).

Facility Hire

Hire of seating, kiosk, BBQ, 2 or 4 change rooms, public toilets, referees room, first aid room, ticket box, broadcasters room, and coach rooms	FC0405	\$965.00	Per game day	Υ	SUB
Maximum of 4 games per day after 10am plus clea	ning fees				
Hire of seating, kiosk, BBQ, 2 or 4 change rooms, public toilets, referees room, first aid room, ticket box, broadcasters room, and coach room	FC0406	\$1,725.00	Per weekend	Υ	SUB
Maximum of 4 games per day after 10am plus clea	ning fees				
Hire of Corporate Room 1, kitchen and second floor toilets	FC0407	\$414.00	Per game day, plus cleaning fees	Υ	SUB
Hire of Corporate Room 2, kitchen and second floor toilets	FC0408	\$210.00	Per game day, plus cleaning fees	Υ	SUB
Hire of Media Room, kitchen and second floor toilets	FC0409	\$71.00	Per game day, plus cleaning fees	Υ	SUB
Cleaning fee for Stadium, Corporate and Media Rooms	FC0410	\$281.00	Per game day, per room	Υ	DCR

Utilities

Electricity consumption on lighting towers used by Sporting Groups	FC0411	50% of cost as per consumption recorded by illuminators. Full cost of	Υ	SUB
		lights will be charged after 11pm. Applies to all fields with illuminators installed.		
		**One off event charge \$30 Seasonal sporting groups will be charged at the end of their season / booking period		

Security Bonds

All Sports Group/Club Users at Glen Willow	FC0412	\$1,000.00	N	BOND
Complex				

To be applied if user group previously fined for leaving facility in an undsatisfactory condition. Fee payable prior to commencement of season.

		Year 22/23		Dei	ioina
Name	Ref No	Fee	Fee Unit		icing olicy
		(incl. GST)			ПСУ

Glen Willow, not-for-profit sporting groups

Facility Hire

Field 1 to 6 (inclusive)	FC0413	\$1,500.00	Per day	Υ	SUB		
Monday to Friday only							
Field 2 to 6 (inclusive)	FC0414	\$535.00	Per day	Υ	SUB		
Monday to Friday only							
Field 3 to 6 (inclusive)	FC0415	\$253.00	Per day	Υ	SUB		
Monday to Friday only							
Glen Willow Stadium hire	FC0776	\$1,660.00	Per day	Υ	SUB		
Complete hire of entire stadium facility, including fie	ld 1, corpor	ate rooms and media room. Exc	cludes cleaning	fee and bond			
Glen Willow sporting complex hire	FC0777	\$2,600.00	Per day	Υ	SUB		
Monday to Friday only, includeds stadium outer fields, netball and associated buildings. Excludes cleaning fees (per building) and bond.							

Glen Willow Soccer/Touch Clubhouse and Netball Clubhouse

Private or Business Hire

Clubhouse hire – half day	FC0416	\$127.00	Υ	SUB
Clubhouse hire – daily	FC0417	\$248.00	Υ	SUB
Community Hire				
Clubhouse hire – half day	FC0418	\$57.00	Υ	SUB
Clubhouse hire – daily	FC0419	\$94.00	Υ	SUB
Security Bonds				
Security Borius				
Hire of Clubhouse	FC0420	\$550.00	N	BOND
Eacility Hiro				
Facility Hire				
Clubhouse cleaning fee	FC0421	\$302.00	Υ	DCR
Fee is payable prior to event hire				

		Year 22/23		Drining
Name	Ref No	Fee	Fee Unit	GST Pricing Policy
		(incl. GST)		1 Olloy

All Other MWRC Sports Complexes excluding Glen Willow

All bookings, including bookings made by Local Schools, for sporting fields require the relevant booking form found on Councils website.

- MWRC school events free of charge
- MWRC school v one other school free of charge
- Carnivals or events (including trials and training) involving multiple schools from outside the region will incur the relevant fees for hire

Facility Hire

Major Events	FC0423	\$850.00	Per day	Υ	SUB
Maximum 7 days hire					
Event – Gate Takings	FC0424	\$320.00	Per day	Υ	SUB
Event – No Gate Takings	FC0425	\$170.00	Per day	Υ	SUB

Utilities

Electricity consumption on lighting towers used by Sporting Groups	FC0427	50% of cost as per consumption recorded by illuminators. Full cost of lights will be charged after 11pm. Applies to all fields with illuminators installed. **One off event charge \$30 Seasonal sporting groups will be charged at the end of their season / booking period		Y	SUB
Bond- Line Marker hire	FC0428	\$50.00		Ν	BOND
Line Marker hire	FC0429	\$20.00	Per week	Υ	SUB
From Rylstone store					

Security Bonds

Major Events	FC0430	\$1,500.00	N	BOND		
Sports Group/Club Users at MWRC Sports Complexes	FC0431	\$1,000.00	N	BOND		
Payable prior to commencement of season, if user group has previously left facilities in unsatisfactory condition.						

Showground

Security Bonds

A cleaning fee will be deducted from bond if premises are not cleaned within 24 hours. All cleaning and restoration costs incurred by Council will be deducted from bonds at cost, and any shortfall in available funds will be recovered by Council from the Hirer.

Bond for Hire of Horse stables	FC0889	\$100.00	N	BOND
--------------------------------	--------	----------	---	------

continued on next page ... Page 41 of 70

Name	Ref No	Year 22/23 Fee (incl. GST)	Fee Unit	GST	Pricing Policy
Security Bonds [continued]					
Showground Security Bond for parties and functions which include the service of alcohol	FC0432	\$550.00		N	BOND
Showground Security Bond for all weekly hires	FC0934	\$550.00		N	BOND
Horse Accommodation					
Daily stable hire	FC0442	\$28.00	One stable per day	Υ	SUB
Weekly stable hire	FC0443	\$54.00	One stable per week	Υ	SUB
Daily day yard hire	FC0444	\$12.00	One yard per der day	Υ	SUB
Annual Building Occupancy					
Antique Machinery Club – event management office	FC0445	\$335.00	Per annum – plus electricity	Υ	SUB
Cudgegong Cruisers	FC0446	\$335.00	Per annum – plus electricity	Υ	SUB
Mid Western Working Horse Building	FC0447	\$335.00	Per annum – plus electricity	Υ	SUB
Mudgee Dressage Club Building	FC0448	\$335.00	Per annum – plus electricity	Υ	SUB
Mudgee Show Society Office	FC0449	\$335.00	Per annum – plus electricity	Υ	SUB
Pony Club Building	FC0450	\$335.00	Per annum – plus electricity	Υ	SUB
Poultry Club	FC0451	\$335.00	Per annum – plus electricity	Υ	SUB
Woodworkers Group	FC0452	\$335.00	Per annum – plus electricity	Υ	SUB
Approved Regular Hirers					
Mid Western Working Horse	FC0453	\$1,725.00	Per annum	Υ	SUB
Annual and monthly events only as approved by Co	ouncil at the	commencement of the year. Bo	ookings still required		
Mudgee Dressage Club	FC0454	\$1,610.00	Per annum	Υ	SUB
One annual daily event and 12 monthly meets only required	as approve	d by Council at the commencer	nent of the year. Bookir	ngs are s	still
Pony Club	FC0455	\$1,610.00	Per annum	Υ	SUB
One annual daily event and 12 monthly meets only required	as approve	d by Council at the commencer	nent of the year. Bookir	ngs are s	still
Caravan Club of Australia	FC0456	\$280.00	Per day or \$525 per week,plus camping fees	Υ	SUB
Pavilion hire, including kitchen and dining.					
Gem and Lapidary Club	FC0457	\$910.00	Per event	Υ	SUB
Main Pavilion hire for a maximum of 4 days					

continued on next page ... Page 42 of 70

Name	Ref No	Year 22/23 Fee (incl. GST)	Fee Unit	GST Pricing Policy
------	--------	----------------------------------	----------	-----------------------

Approved Regular Hirers [continued]

Mudgee Show Society	FC0458	\$2,180.00	Per event, maximum of 7 days	Υ	SUB
Pony Club – special events held at Rylstone	FC0459	\$135.00	Per event	Υ	SUB
Rylstone Swap Meet	FC0460	\$135.00		Υ	SUB
Rylstone Showground Committee- show hire fees	FC0461	No charge		Υ	SUB
Riding for the Disabled-hire fees	FC0794	No charge		Υ	SUB

Hire Fees					
Animal Nursery	FC0462	\$108.00	Per day	Υ	SUB
Animal Stall	FC0463	\$108.00	Per day	Υ	SUB
Bar Shelter	FC0464	\$108.00	Per day	Υ	SUB
Caravan Sites – Powered	FC0465	\$25.00	Per night	Υ	SUB
Available at Mudgee only					
0	E00400	445.50	D		OLID
Caravan Sites – Unpowered	FC0466	\$15.50	Per night	Y	SUB
Available at Mudgee only					
Cattle Pavilion	FC0467	\$108.00	Per day	Υ	SUB
Equestrian Arena – hourly	FC0468	\$17.00	Per hour	Υ	SUB
Equestrian Arena – daily	FC0469	\$156.00	Per day	Υ	SUB
Grassed Areas – small section for small groups	FC0470	\$86.00	Per day	Υ	SUB
Applies per day to each separate area designated	as Douro St	reet, Nicholson Street, Madeira	Road and Sammy's Fla	ıt	
Main Arona Dina bira	EC0471	ф1 C2 ОО	Dondou	V	CLID
Main Arena – Ring hire	FC0471	\$162.00	Per day	Y	SUB
Main Pavilion – Bar area only	FC0472	\$119.00	Per day	Y	SUB
Main Pavilion – Excluding kitchen and bar	FC0473	\$520.00	Per day	Y	SUB
Main Pavilion – Including kitchen and bar	FC0474	\$630.00	Per day	Y	SUB
Main Pavilion – Kitchen area only (Mudgee showground)	FC0475	\$340.00	Per day	Υ	SUB
Rylstone Canteen	FC0476	\$108.00	Per day	Υ	SUB
Main Pavilion – Gas room heating	FC0477	\$22.00	Per hour	Υ	SUB
Main Pavilion – Chair hire	FC0478	\$1.50	Per chair	Υ	SUB
Main Pavilion – Table hire	FC0479	\$5.00	Per table	Υ	SUB
Major Event	FC0480	\$1,900.00	Per day	Υ	SUB
Entire Showground excluding stables and annual Inclusive of camping. Plus power and restoration of		ipancy sites.			
Minor Event	FC0481	\$1,110.00	Per day	Υ	SUB
Negotiated partial hire excluding stables and annu Inclusive of camping. Plus power and restoration of		ccupancy sites.			
Pony Club Training Area – Daily	FC0482	\$55.00	Per day	Υ	SUB
Pony Club Training Area – Hourly	FC0483	\$9.00	Per hour	Υ	SUB
Poultry Pavilion	FC0484	\$105.00	Per day	Υ	SUB
Sheep Pavilion	FC0485	\$355.00	Per day	Υ	SUB
Circus	FC0486	\$540.00	Per day plus power charges	Υ	SUB

continued on next page ... Page 43 of 70

		Year 22/23		oo- Pricing
Name	Ref No	Fee	Fee Unit	GST Policy
		(incl. GST)		rondy

Hire Fees [continued]

Rodeos – Equestrian Arena	FC0487	\$1,900.00	Per event	Υ	SUB
Local Schools – Ground hire only	FC0488	No charge		Υ	SUB
Grassed Sheepdog Trials area	FC0489	\$345.00	Per event	Υ	SUB
Shelter Shed – Rylstone	FC0490	\$70.00	Per day	Υ	SUB

PLANNING & DEVELOPMENT

Development Applications

Development Applications

Class 1 dwelling valued up to \$100,000	FC0491 Rams DwellH ouse	\$455.00		N	STAT
Integrated Development – Fees when an application for development requires approval of a public / statutory authority under the integrated approvals of the EPA Act	FC0492 Rams Integrat ed	\$320.00	Per approval authority plus \$140 administration fee	N	STAT
Concurrence of a public / statutory authority to a Development Application as required under the EPA Act or an environmental planning instrument	FC0493 Rams PlnDAp pEPA	\$320.00	Per concurrence authority plus \$140 administration fee	N	STAT

Development Applications Based on Estimated Cost of Development

All development valued up to \$5,000	FC0494 Rams DevApp Fee (with allocn to DevApp Levy)	\$110.00	N	STAT
All development valued between \$5,001 and \$50,000 excluding Class 1 dwelling with value ≤ \$100,000	FC0495 Rams DevApp Fee (with allocn to DevApp Levy)	\$170 plus \$3.00 for each \$1,000 (or part of \$1,000) of the estimated cost	N	STAT
All development valued \$50,001 to \$250,000	FC0496 Rams DevApp Fee (with allocn to DevApp Levy)	\$352 plus \$3.64 for each \$1,000 or part thereof over \$50,000	N	STAT

continued on next page ... Page 44 of 70

		Year 22/23		Drieine
Name	Ref No	Fee	Fee Unit	GST Pricing Policy
		(incl. GST)		1 Oney

Development Applications Based on Estimated Cost of Development [continued]

All development valued \$250,001 to \$500,000	FC0497 Rams DevApp Fee (with allocn to DevApp Levy)	\$1,160 plus \$2.34 for each \$1,000 or part thereof over \$250,000	N	STAT
All development valued \$500,001 to \$1,000,000	FC0498 Rams DevApp Fee (with allocn to DevApp Levy)	\$1,745 plus \$1.64 for each \$1,000 or part thereof over \$500,000	N	STAT
All development valued \$1,000,001 to \$10,000,000	FC0499 Rams DevApp Fee (with allocn to DevApp Levy)	\$2,615 plus \$1.44 for each \$1,000 or part thereof over \$1,000,000	N	STAT
All development valued over \$10,000,000	FC0500 Rams DevApp Fee (with allocn to DevApp Levy)	\$15,875 plus \$1.19 for each \$1,000 or part thereof over \$10,000,000	N	STAT
No building, carrying out of work, subdivision or demolition	FC0501 Rams NoBld WrkFe	\$285.00	N	STAT
Application for Designated Development	FC0502 Rams DesDev Max	\$920 plus Development. Application fee will be calculated on the estimated cost of development using the above table	N	STAT

Development Applications for Advertisements

Advertisements	FC0503 Rams AdvSig n	\$285 plus \$93 for each additional advertisement	N	N STA	T
----------------	-------------------------------	---	---	-------	---

		Year 22/23		Driging
Name	Ref No	Fee	Fee Unit	GST Pricing Policy
		(incl. GST)		1 dilay

Development Consent Modifications

Modifications involving minor error, misdescription or miscalculation

Modification of consent under s4.55 (1) Environmental Planning & Assessment Act – minor error by applicant, miscalculation, incorrect description	FC0505 Rams MinMod	\$71.00	N	STAT
Modification of consent under s4.55 (1) Environmental Planning & Assessment Act – typographical error on notice of determination	FC0506	No charge	N	STAT

Modification of Consent under 4.55 (1A) or under 4.56 (1) of Environmental Planning & Assessment Act 1979

Modification of Consent under s4.55 (1A) or under s4.56(1)(Consent originally approved by court) of the Environmental Planning and	FC0507 Rams MaiMod	\$645 or 50% of original fee or whichever is the lesser	N	STAT
Assessment Act, if the modification is of minimal environmental impact				

If the modification is not of minimal environmental impact

Original fee was for the erection of dwelling house with estimated cost ≤ \$100,000	FC0508 Rams PlnMod Org	\$190.00	N	STAT
If original fee less than \$100	FC0509 Rams PlnMod Fee	50% of original fee	N	STAT
If original fee \$100 or more and does not involve the erection of a building, carrying out of work, demolition of work or building	FC0510 Rams PlnMod NBld	50% of original fee	N	STAT
Estimated cost of development up to \$5,000	FC0511 Rams PlnMod Nmin	\$55.00	N	STAT
Estimated cost of development \$5,001 – \$250,000	FC0512 Rams PlnMod Nmin	\$85 plus \$1.50 for each \$1,000 or part thereof of the estimated cost, plus \$101 Advertising if required	N	STAT
Estimated cost of development \$250,001 – \$500,000	FC0513 Rams PlnMod Nmin	\$500 plus \$0.85 for each \$1,000 or part thereof over \$250,000, plus S101 Advertising if required	N	STAT
Estimated cost of development \$500,001 – \$1,000,000	FC0514 Rams PlnMod Nmin	\$712 plus \$0.50 for each \$1,000 or part thereof over \$500,000, plus S101 Advertising if required	N	STAT
Estimated cost of development \$1,000,001 – \$10,000,000	FC0515 Rams PlnMod Nmin	\$987 plus \$0.40 for each \$1,000 or part thereof over \$1,000,000, plus S101 Advertising if required	N	STAT

continued on next page ... Page 46 of 70

		Year 22/23		Duic	o in c
Name	Ref No	Fee	Fee Unit	GST Price	icy
		(incl. GST)		. 01	Cy

If the modification is not of minimal environmental impact [continued]

Estimated cost of development more than \$10,000,001	FC0516 Rams	\$4,737 plus \$0.27 for each \$1,000 or part thereof over	1	N	STAT
	PlnMod Nmin	\$10,000,000, plus S101 Advertising if required			

Review of Determination under Division 8.2 of the Environmental Planning and Assessment Act

Advertising of Division 8.2 [Previously known as 82A(1)]	FC0517 Rams PlnAdv 8.2	\$620.00	N	STAT
Original fee was for the erection of dwelling house with estimated cost ≤ \$100,000	FC0518 Rams DARev SmDwl	\$190.00	N	STAT
If original fee \$100 or more and does not involve the erection of a building, carrying out of work, demolition of work or building	FC0519 Rams DARev NoBld	50% of original fee	N	STAT
Estimated cost of development up to \$5,000	FC0520 Rams PInDev Cost	\$55.00	N	STAT
Estimated cost of development \$5,001 – \$250,000	FC0521 Rams PlnDev Cost	\$85 plus \$1.50 for each \$1,000 or part thereof of the estimated cost	N	STAT
Estimated cost of development \$250,001 – \$500,000	FC0522 Rams PInDev Cost	\$500 plus \$0.85 for each \$1,000 or part thereof over \$250,000	N	STAT
Estimated cost of development \$500,001 – \$1,000,000	FC0523 Rams PInDev Cost	\$712 plus \$0.50 for each \$1,000 or part thereof over \$500,000	N	STAT
Estimated cost of development \$1,000,001 – \$10,000,000	FC0524 Rams PlnDev Cost	\$987 plus \$0.40 for each \$1,000 or part thereof over \$1,000,000	N	STAT
Estimated cost of development more than \$10,000,001	FC0525 Rams PInDev Cost	\$4,737 plus \$0.27 for each \$1,000 or part thereof over \$10,000,000	N	STAT
Review of rejection of development application – If estimated cost less than \$100,000	FC0526 Rams PlnRev Rej	\$55.00	N	STAT
Review of rejection of development application – If estimated cost is more than \$100,000 and less than \$1,000,000	FC0527 Rams PlnRev Rej	\$150.00	N	STAT
Review of rejection of development application – If estimated cost is more than \$1,000,000	FC0528 Rams PlnRev Rej	\$250.00	N	STAT

continued on next page ... Page 47 of 70

		Year 22/23			Driging
Name	Ref No	Fee	Fee Unit	GST	Pricing Policy
		(incl. GST)			Toncy

Review of Determination under Division 8.2 of the Environmental Planning and Assessment Act [continued]

Review of a Modified consent decisions d8.2 [Previously known as s96(AB)]	FC0529 Rams	50% of original fee	N	STAT
	PlnRev 8.2			

Subdivision Applications

Subdivision Development application under Environmental Planning & Assessment Act

Subdivision involving opening of a public road	FC0530 Rams SubRoa d	\$665.00	Plus \$65 per additional lot	N	STAT
Subdivision not involving opening of a public road	FC0531 Rams SubNo Road	\$330.00	Plus \$53 per additional lot	N	STAT
Strata Subdivision	FC0532 Rams SubStra ta	\$330.00	Plus \$65 per additional lot	N	STAT

Subdivision Certificates

Subdivision Certificate – exempt development	FC0533 Rams SubSub Cert	\$182.00		N	DCR
Subdivision Certificate – no road	FC0534 Rams SubCN oRoad	\$364.00		N	DCR
Subdivision Certificate – road	FC0535 Rams SubCR oad	\$910.00		N	DCR
Subdivision Construction Certificate	FC0536 Rams SubCon Cert	\$248.00	Plus \$50 per lot	N	DCR
Registration of privately issued Subdivision Certificate	FC0537	\$36.00	Per certificate	N	STAT
Subdivision Inspection Package	FC0538 Rams SubCln pPck	\$135.00	Per lot	N	DCR

Other Subdivision Applications & Inspections

Urban Subdivision Street Trees	FC0933	\$300.00	Per Tree	N	FCR
--------------------------------	--------	----------	----------	---	-----

continued on next page ... Page 48 of 70

		Year 22/23		Driging	
Name	Ref No	Fee	Fee Unit	GST Pricing	
		(incl. GST)		. 00	

Other Subdivision Applications & Inspections [continued]

Compliance Certificate	FC0539 Rams PlnSAI CC	\$134.00		N	DCR
Repeat construction inspection	FC0540 Rams PlnSAI RptI	\$136.00	Per hour	N	DCR
Minimum charge of 1 hour					
Application to bond engineering works	FC0541 Rams AppBnd DefB AppBnd DefG AppBnd IncG AppBnd IncW	\$90.00		N	DCR
Application for part release of bonded engineering works	FC0542 Rams AppPart ReB AppPart ReG AppRea DefG AppRel DefB	\$90.00		N	DCR
Long Service Levy	FC0543 Rams LongSe rLv	Refer to Section 34 of the Building and Construction Industry Long Service Payments Act 1986. The current levy rate is 0.35% of the value of building and construction work where the cost of building is \$25,000 or more (inclusive of GST)		N	STAT

Inspection Fees for Development not Involving Subdivision

Road Works, Drainage, Gravity Sewer and Water Reticulation	FC0544 Rams EngIns p EngRoa d EngPip e	\$228 plus \$1/m road works, \$1/m piped drainage, gravity sewer and water reticulation	N	FCR

Name	Ref No	Year 22/23 Fee (incl. GST)	Fee Unit	GST	Pricing Policy
Works Bonds					
Incomplete Works Bond	FC0545 BAGS IncWrks BkG IncWrks Bnd	Calculated at 135% of the estimated cost of works yet to be completed		N	BOND
Defects Liability Bond	FC0546 BAGS DefLiab BkG DefLiab Bnd	Either 5% of the value of constructed / completed works or \$2,000 whichever is the greater		N	BOND
Public Notification (Advertising) Statutory Advertising					
Designated Development	FC0547 Rams DesDev Adv	\$2,220.00		N	STAT
Nominated integrated development, threatened species development or Class 1 aquaculture development	FC0548 Rams PlnStA ADev	\$1,105.00		N	STAT
Community Participation Plan Requirement	FC0549 Rams PInStA PIRq	\$1,105.00		N	STAT
Prohibited Development	FC0550 Rams PlnStA PhbD	\$1,105.00		N	STAT
Advertising Review of Determination Division 8.2 [previously known as 82A]	FC0551 Rams PlnStA ARvw	\$620.00		N	STAT

Advertising as per Council Policy

Newspaper advertisement	FC0552 Rams AdjOwn New	\$448.00	Y	DCR
Neighbour notification	FC0553 Rams AdjOwn	\$83.00	N	DCR

Advertising – Section 4.55 [previously known as s96] Modification

Newspaper advertisement	FC0554	\$448.00	N	DCR
	Rams			
	AdjOwn			
	New			

continued on next page ... Page 50 of 70

		Year 22/23		Driging
Name	Ref No	Fee	Fee Unit	GST Pricing Policy
		(incl. GST)		remay

Advertising – Section 4.55 [previously known as s96] Modification [continued]

Neighbour notification	FC0555	\$83.00	Ν	DCR
	Rams			
	AdjOwn			

Developer Contributions

Section 64 Developer Contributions

Section 64 Sewer	FC0556 Rams DCSwr*	\$4,119.00	N	SUB				
Fee is for 1.00 Equivalent Tenement/Unit. Total Fee	Fee is for 1.00 Equivalent Tenement/Unit. Total Fee will be calculated in accordance with the DSP							
Section 64 Water	FC0557 Rams DCWtr*	\$9,023.00	N	SUB				
Fee is for 1.00 Equivalent Tenement/Unit. Total Fee will be calculated in accordance with the DSP								

Section 7.11 – Residential Development (Mudgee Catchment) per Mid-Western Regional Contribution Plan

Secondary dwelling or self-contained seniors dwelling	FC0798 Rams DCM*	\$5,369.00	Per secondary dwelling or self- contained seniors dwelling	N	SUB
Studio or one bedroom dwelling	FC0799 Rams DCM*	\$5,369.00	Per studio or one bedroom dwelling	N	SUB
Separate lot	FC0800 Rams DCM*	\$8,947.00	Per separate lot	N	SUB
Two or more bedroom dwelling	FC0801 Rams DCM*	\$8,947.00	Per two or more bedroom dwelling	N	SUB

Section 7.11 – Residential Development (Outside Mudgee Catchment) per Mid-Western Regional Contribution Plan

Secondary dwelling or self-contained seniors dwelling	FC0802 Rams DCOM*	\$3,110.00	Per secondary dwelling or self- contained seniors dwelling	N	SUB
Studio or one bedroom dwelling	FC0803 Rams DCOM*	\$3,110.00	Per studio or one bedroom dwelling	N	SUB
Separate lot	FC0804 Rams DCOM*	\$5,181.00	Per separate lot	N	SUB
Two or more bedroom dwelling	FC0805 Rams DCOM*	\$5,181.00	Per two or more bedroom dwelling	N	SUB

		Year 22/23			Driging
Name	Ref No	Fee	Fee Unit	GST	Pricing Policy
		(incl. GST)			1 Only

Section 7.11 – Extractive Industries per Mid-Western Regional Contribution Plan

Transport Management	FC0806 Rams DCExtI ndst	\$0.68	Per tonne	N	SUB
Per tonne of resource removed from the site per quarter by road transport					

Section 7.12 – Other Forms of Development per Mid-Western Regional Contribution Plan

Development valued up to \$100,000	FC0807 Rams DCOthe rDev	Nil	N	DCR
Development valued from \$100,000 - \$200,000	FC0808 Rams DCOthe rDev	0.5% of development costs	N	DCR
Development valued over \$200,000	FC0809 Rams DCOthe rDev	1.0% of development costs	N	DCR

Planning Enquiries & Documents

Enquiries

Planning enquiry	FC0566 Rams PInEnq uiry	\$101.00	For up to one hour, plus \$100 for each additional hour or part thereof	N	DCR
Dwelling Entitlement Research/Investigation Fee	FC0567 Rams PlnEnq Dwl	\$318.00		N	FCR

Maps & Documents

Local Environment Plan Document	FC0568 Rams PlnMap Doc	\$36.00	N	DCR
Local Environment Plan Map – size A3 – set	FC0569 Rams PlnMap A3St	\$443.00	N	DCR
Local Environment Plan Map – size A3 – single	FC0570 Rams PlnMap A3Sg	\$9.60	N	DCR
Development Control Plan	FC0571 Rams PlnMap DvPl	\$36.00	N	DCR

continued on next page ... Page 52 of 70

Name	Ref No	Year 22/23 Fee (incl. GST)	Fee Unit	GST	Pricing Policy
		(III. 651)			
Maps & Documents [continued]					
Aus-spec	FC0572 Rams PlnMap Spec	\$44.00		Υ	DCR
Per discrete spec, licensed for single use. Quotation	ns available	e for bulk purchase or full specifi	cation suite.		
Certified copy of a plan or document	FC0573 Rams PlnMap Copy	\$53.00		N	STAT
Section 10.7 Certificates [previou	sly knov	vn as 149 certificate]	l		
Section 10.7 (2) Certificate	FC0574 Certs 1492	\$53.00		N	STAT
Section 10.7 (2) Certificate with Section 10.7 (5) Advice	FC0575 Certs 1495Fe e	\$133.00		N	STAT
Land Use Planning					
Development Control Plan Amend	dment				
Plan amendment not requested by Council	FC0580 Plus PlnDCP ANRq	\$2,550.00		N	DCR
Local Environment Plan Rezoning	g Applic	ation			
Consistent with Comprehensive Land Use Strategy	FC0581 Rams LEPMin or	\$3,950.00		N	DCR
Inconsistent with Comprehensive Land Use Strategy	FC0582 Rams LEPMaj or	\$9,875.00		N	DCR
Roads & Grids					

Application under Section 138

Approval to undertake work within the Road/ Road Reserve	FC0583 Rams S138Fe	\$246.00	Per application	N	DCR
	е				

Name Year 22/23
Ref No Fee (incl. GST)

Year 22/23
Fee Unit GST Pricing Policy

PROPERTY SERVICES

Council Road Reserves

Roads Closures – Permanent

Application Fee (non-refundable) Road Closure – Council Road Reserve	FC0584	\$1,620.00	Per road reserve	N	DCR			
Processes include preliminary internal investigation may also include administration and submission of refused for progression to the next Stage of the pro	a report to 0							
Application Progress Fee (non-refundable) Road Closure – Council Road Reserve	FC0585	\$1,080.00	Per Road Reserve	N	DCR			
Process includes Council administration of notification compilation of final report to Council seeking approximately approximate			act, review of submission	ns, and				
Formal Road Closure Processing Fee (non-refundable)	FC0586	\$3,510.00		N	DCR			
Process includes Council administration, internal/external department referrals, and contractor sourcing, engagement and management. Where actual costs exceed this fee, Council will invoice for the balance. The fee does not include the costs for survey/s, valuation/s, legal fees or value of the land which is subject to negotiation in accordance with Council's Land Acquisition Disposal Policy, valuation and any other relevant considerations.								
Processing Fee (non-refundable) Road Closure – Survey	FC0587	\$8,305.00	Per plan	N	DCR			
Applicants will be requested to supply the survey plan. If Council is required to source the survey plan, this fee is payable. Where actual costs exceed this fee, Council will invoice for the balance. The fee does not include the value of the land which is subject to negotiation in accordance with Council's Land Acquisition and Disposal Policy, valuation and any other relevant considerations.								
Processing Fee (non-refundable) Road Closure – Valuation for formed road	FC0588	\$5,190.00	Per plan	N	DCR			
Where actual costs exceed this fee, Council will inv subject to negotiation in accordance with Council's considerations.					S			
Processing Fee (non-refundable) Road Closure – Legal/Transfer costs	FC0589	\$3,675.00		N	DCR			
Where actual costs exceed this fee, Council will inv subject to negotiation in accordance with Council's considerations.					S			

Road Openings initiated by individuals requiring compulsory acquisition by the Council

Application Fee (non-refundable) Road Opening (compulsory acquisition) – Council Road Reserve	FC0770	\$1,620.00	Per Road Reserve	N	DCR		
Processes include preliminary internal investigation opening (compulsory acquisition) application will be	•	t back to applicant with investig	ation results and whethe	er a roa	d		
Application Progress Fee (non-refundable) Road Opening (compulsory acquisition) – Council Road Reserve	FC0771	\$3,510.00	Per Road Reserve	N	DCR		
If the application is accepted, Application Progress processes incur costs which include those revolving around Council administration costs, consultation with land owners and compilation of Council report.							

continued on next page ... Page 54 of 70

		Year 22/23		Driging
Name	Ref No	Fee	Fee Unit	GST Pricing Policy
		(incl. GST)		ronoy

Road Openings initiated by individuals requiring compulsory acquisition by the Council [continued]

Processing Fee (non-refundable) Road Opening – Formal Road Opening (compulsory acquisition) Process	FC0772	\$1,080.00	N	DCR
Where actual cost exceeds this fee, Council will inv	oice for the	balance.		
Processing Fee (non-refundable) Road Opening (compulsory acquisition) – Acquisition Plan Survey	FC0773	\$8,305.00	Per plan N	DCR
Applicants will be requested to supply the survey p actual costs exceed this fee, Council will invoice for		•	vey plan, this fee is payable.	Where
Processing Fee (non-refundable) Road Opening (compulsory acquisition) – Valuation in accordance with Land Acquisition (Just Terms Compensation) Act 1991	FC0774	\$5,190.00	N	DCR
Where actual costs exceed this fee, Council will inv	oice for the	balance.		
Processing Fee (non-refundable) Road Opening (compulsory acquisition) – Legal/Solicitor costs	FC0775	\$3,675.00	N	DCR
Where actual costs exceed this fee, Council will inv	oice for the	balance.		

Roads & Grids

Road Closures – Temporary

Advertising for Approval – Road Closing	FC0596	\$94.00	N	DCR
---	--------	---------	---	-----

Works Bond

Bond for approval of a private pipeline to be located in a public road reserve	FC0597	Price on appplication based on value of works	N	BOND
Charged in accordance with the Water Pipes Acros	s and Along	Roads Policy		

Crown Reserves

Transfer of a Crown Road Reserve to Council Control

Application Fee – Transfer of a Crown Road Reserve to Council Control	FC0598	\$199.00		N	DCR
This fee does not include any fees payable to other	governmer	nt authorities in relation to the ro	ad closure application		

Leases & Licences on Council Owned and Council Managed Crown Land

Leases & Licences on Council Owned and Council Managed Crown Land

Application for New or Renewal of Leases and Licences on Council Owned or Council Managed Crown Land	FC0599	\$314.00	Y	DCR
Plus legal fees at cost associated with the preparat	ion of an ag	reement		

General Administration

General property or Road enquiry

Investigation fee for general property or road	FC0909	\$120.00	N
enquiries			

PRIVATE WORKS

Private Works

Private Works

Private Works Fee	FC0600	Estimates for Private	Υ	ROR
		Works are available upon		
		request		

Tourism Directional Signage

Manufacture and installation of tourism	FC0601	Quotes will be provided	Υ	DCR
directional signage		upon request		

SERVICES - OTHER

Ironed Out

Ironing

Clothing	FC0602	\$2.80	Per Item	Υ	REF
Up to 4 items - Shirts, Blouses, Trousers, Jeans, Ju	ımpers, Ski	rts, Sleepwear and Tee-Shirts			
Clothing – Basket	FC0603	\$2.00	Per Item	Υ	REF
More than 4 items – excluding Linen					
Suits	FC0604	\$11.20	Per item	Υ	REF
Dresses	FC0605	Price on application – dependant on assessed difficulty		Υ	REF
Linen – Sheets – Single	FC0606	\$5.00	Per item	Υ	REF

continued on next page ... Page 56 of 70

Name	Ref No	Year 22/23 Fee (incl. GST)	Fee Unit	GST	Pricing Policy
Ironing [continued]					
Linen – Sheets – Double	FC0607	\$5.50	Per item	Υ	REF
Linen – Sheets – Double Linen – Sheets – Queen	FC0607 FC0608	\$5.50 \$7.00	Per item Per item	Y Y	REF REF

FC0611

FC0612

FC0613

FC0614

FC0615

FC0616

FC0617

FC0618

\$0.30

\$6.00

\$6.50

\$7.00

\$8.00

\$3.00

\$4.00

\$5.00

Per item

Υ

Υ

Υ

Υ

REF

REF

REF

REF

REF

REF

REF

REF

Costume	Hire	е

Linen – Serviettes

Doona Covers - Single

Doona Covers - Double

Doona Covers - Queen

Doona Covers - King

Table Cloths - Small

Table Cloths - Large

Table Cloths - Medium

Costume Hire – Deposit	FC0620	\$20.00	I	N	BOND
Refundable Deposit					
Costume Hire – Up to 3 consecutive days	FC0621	Price range \$15-50 per outfit – Price on application		Υ	DCR

Pre Loved Clothing Sales

Various	FC0622	Prices as marked on item	Υ	SUB
---------	--------	--------------------------	---	-----

Ironed Out / Mudgee Recycling

Labour Intensive Administrative Services

Cut Rags - Cotton	FC0931	\$2.00	Per Kg	Υ	
Cut Rags - Mixed	FC0625	\$1.00	Per kg	Υ	SUB
Labour Intensive Administrative Services	FC0626	Bulk manual labour service – Price on application		Υ	SUB

National Disability Insurance Scheme

NDIS - Finding and Keeping a Job	FC0863	Price as per NDIS price guide	N	REF			
These supports provide workplace assistance that enables a participant to successfully obtain and/or retain employment in the open or supported labour market.							

SEWERAGE SERVICES

Sewerage Annual & User Charges

Sewerage Service Availability Charge

Residential	FC0627	\$944.00	N	ROR
Business	FC0628	\$527.00	N	ROR

Sewerage Service User Charge

Business – User charge	FC0629	\$3.02	Per kilolitre	N	ROR
Based on kilolitres of water used that would reasonably be deemed to enter sewerage system					

Liquid Trade Waste - Annual Charges

LTW discharge strength charges	FC0864	Based on strenght of pollution and the average amount of the volumetric discharge factor of 90% of water used.	Per test	N	FCR
Category 1 Discharger	FC0630	\$104.00		N	FCR
Category 2 Discharger	FC0631	\$207.00		N	FCR
Category 3 Discharger - Large	FC0632	\$680.00		Ν	FCR
Category 3 Discharger - Industrial	FC0633	\$205-\$680		N	FCR
Re-inspection Fee	FC0634	\$100.00		N	FCR
Category 1 Discharger with appropriate equipment	FC0635	No charge		N	FCR
Category 1 Discharger without appropriate equipment	FC0791	\$1.91	Per kilolitre	N	FCR
Category 2 Discharger with appropriate equipment	FC0636	\$1.91	Per kilolitre	N	FCR
Category 2 Discharger without appropriate equipment	FC0792	\$17.50	Per kilolitre	N	FCR
Food Waste Disposal Charge	FC0793	\$31.00	Per bed	N	FCR
Application Fee LTW	FC0637	\$187.00	Per application	N	FCR

Liquid Trade Waste - Excess Mass Charges

Aluminium	FC0814	\$1.08	per kg	N	FCR
Ammonia (as N)	FC0815	\$3.20	Per kg	N	FCR
Arsenic	FC0816	\$107.22		N	FCR
Barium	FC0817	\$53.61	Per kg	N	FCR
Biochemical Oxygen Demand (BOD)	FC0818	\$1.08		N	FCR
Boron	FC0819	\$1.08	Per kg	N	FCR
Bromine	FC0820	\$21.65		N	FCR
Cadmium	FC0821	\$497.97	Per kg	N	FCR
Chloride	FC0822	No Charge		N	FCR
Chlorinated hydrocarbons	FC0823	\$53.61	Per kg	N	FCR

continued on next page ... Page 58 of 70

		Year 22/23		Drining
Name	Ref No	Fee	Fee Unit	GST Pricing Policy
		(incl. GST)		1 oney

Liquid Trade Waste - Excess Mass Charges [continued]

Chlorinated phenolics	FC0824	\$2,154.79	Per kg	N	FCR
chlorine	FC0825	\$2.17	Per kg	N	FCR
Chromium	FC0826	\$36.09	Per kg	N	FCR
Cobalt	FC0827	\$21.65	Per kg	N	FCR
Copper	FC0828	\$21.65	Per kg	N	FCR
Cyanide	FC0829	\$107.22	Per kg	N	FCR
Fluoride	FC0830	\$5.36	Per kg	N	FCR
Formaldehyde	FC0831	\$2.17	Per kg	N	FCR
Herbicide/defoliants	FC0833	\$1,077.40	Per kg	N	FCR
Iron	FC0834	\$2.17	Per kg	N	FCR
Lead	FC0835	\$53.61	Per kg	Ν	FCR
Lithium	FC0836	\$10.83	Per kg	N	FCR
Manganese	FC0837	\$10.83	Per kg	Ν	FCR
Mercaptans	FC0838	\$107.22	Per kg	N	FCR
Mercury	FC0839	\$3,587.88	Per kg	N	FCR
Methylene Blue Active Substance (MBAS)	FC0840	\$1.08	Per kg	N	FCR
Molybdenum	FC0841	\$1.08	Per kg	N	FCR
Nickel	FC0842	\$36.09	Per kg	N	FCR
Nitrogen (Total Kjeldahl - Ammonia) as N	FC0843	\$0.28	Per kg	N	FCR
Non-Compliance pH Charge	FC0893	Charge determined upon extent of non compliance in accordance with Liquid Trade Waste Policy.		N	FCR
Oil and Grease (total O&G)	FC0832	\$1.96	Per kg	N	FCR
Organoarsenic Compounds	FC0844	\$1,077.40	Per kg	N	FCR
Pesticides General (excludes organochlorines and organophosphates)	FC0845	\$1,077.40	Per kg	N	FCR
Petroleum hydrocarbons (Non-flammable)	FC0846	\$3.61	Per kg	Ν	FCR
Phenolic Compounds (non-chlorinated)	FC0847	\$10.83	Per kg	N	FCR
Phosphorous (total P)	FC0848	\$2.17	Per kg	N	FCR
Polynuclear Aroomatic Hydrocarbons	FC0849	\$21.65		N	FCR
Selenium	FC0850	\$76.29	Per kg	Ν	FCR
Silver	FC0851	\$2.01	Per kg	N	FCR
Sulphate (SO4)	FC0852	\$0.22	Per kg	N	FCR
Sulphide	FC0853	\$2.17	Per kg	N	FCR
Sulphite	FC0854	\$2.37	Per kg	N	FCR
Suspended Solids (SS)	FC0855	\$1.39	Per kg	N	FCR
Thiosulphate	FC0856	\$0.38	Per kg	N	FCR
Tin	FC0857	\$10.83	Per kg	N	FCR
Total Dissolved Solids (TDS)	FC0858	\$0.09	Per kg	N	FCR
Uranium	FC0859	\$10.83	Per kg	N	FCR
Zinc	FC0860	\$21.65	Per kg	N	FCR

		Year 22/23			Driging
Name	Ref No	Fee	Fee Unit	GST	Pricing Policy
		(incl. GST)			1 Only

Sewer Trade Waste

Septic Waste

Discharge of Septic Tank Waste and Portable Toilet Waste at Mudgee Sewage Treatment Works	FC0638	\$26.00	Per kilolitre	N	FCR
After Hours fee – Discharge of Septic Tank Waste and Portable Toilet Waste at Mudgee Sewage Treatment Works	FC0639	\$150.00	Per truck load	N	ROR
In addition the discharge fee per kL will be charged					

Sewerage Services Connections & Disconnections

Sewer Connections & Disconnections

E1 Pressure Sewer Units	FC0865	\$9,513.00	N	1	FCR
Sewer Connection Fee	FC0640 Rams DCSwC nFee	\$2,060.00	N	J	FCR
Existing main sideline & junction only.					
Sewer Extensions	FC0641	Estimation will be provided upon request in accordance with Council's Private Works Policy	N	J	FCR
Sewer Disconnection Fee	FC0642 Rams DCSwC nDscn	\$1,065.00	N	J	FCR
Locating of Existing Sewer Junction	FC0643 Rams DCSW CnlCjn	\$306.00	N	1	FCR

SWIMMING POOLS

<u>Cancellation Terms for Council Venue Hires</u>: If a booking is cancelled **30+ days** from hire then **100%** of fees will be returned, if cancelled **14-29 days** from hire then **50%** of hire fees will be returned & if cancelled **less than 14 days** from hire **0%** hire fees will be returned.

Mudgee, Gulgong & Kandos Swimming Pools

Entry Fees

Adult	FC0644	\$5.00	Per adult	Υ	SUB
Child (2-16 years)	FC0645	\$3.00	Per child	Υ	SUB
Children under 2	FC0646	No charge	Per child with paying adult	Υ	SUB
Pensioner/Senior	FC0647	\$2.00	Per pensioner	Υ	SUB
Spectators	FC0648	\$1.00	Per spectator	Υ	SUB
Swimming Lesson Participation Fee	FC0649	\$1.00	Per participant	Υ	SUB

		Year 22/23		Driging
Name	Ref No	Fee	Fee Unit	GST Pricing Policy
		(incl. GST)		1 oney

Season Tickets

Half Season Tickets are available from 1 January at 60% of the annual Season Ticket fees set out below.

Adult	FC0650	\$117.00	Per adult	Υ	SUB
Pensioner/Senior	FC0651	\$83.00	Per pensioner	Υ	SUB
Child (2-16 years)	FC0652	\$83.00	Per child	Υ	SUB
Family	FC0653	\$243.00	2 x adults and 3 x children plus \$15 for each additional child	Υ	SUB
Family – Pensioners/Seniors	FC0654	\$171.00	2 x adults and 3 x children plus \$15 for each additional child	Υ	SUB
Replacement Card	FC0779	\$5.30	Fee for replacing lost season pass	Υ	DCR

Swimming Lessons

Accredited Lifesaving Program participant	FC0656	\$1.00		N	SUB
Council swim lesson	FC0657	\$23.00	Per participant	N	SUB
Includes lesson and entry					

Facility Hire

Local school-based activities	FC0658	No charge. Includes local school and pre-school facility hire and participant entry.		Y	SUB
Lane Hire	FC0661	\$17.00	Per hour plus normal entry fees for each participant	Υ	SUB
Lane hire to be naid unfront prior to booking date					

Lane hire to be paid upfront prior to booking date.

Full exclusive use of the entire facility (closed to the public) only available to relevant registered community sporting clubs/ associations and school carnival events.

TOURISM & ECONOMIC DEVELOPMENT

Filming

Film Location Fees

Film Location Fees	FC0663	Individual estimates will be provided for direct cost recovery as per the Filming Related Legislation Amendment Act 2008	Y	DCR

		Year 22/23		Driging
Name	Ref No	Fee	Fee Unit	GST Pricing Policy
		(incl. GST)		rondy

Events

MWRC Event Stallholder

Stallholder Fee	FC0664	\$127.00	Υ	SUB
	Plus			
	TsmStlF			
	ee			

Sales

Sponsorship of Event Activities	FC0925	Prices as advertised for each event.	Price as advertised for each event.	Υ	
Merchandise Sales – Miscellaneous Items	FC0665	Prices as marked on item		Υ	ROR
Ticket Sales	FC0666	Prices as advertised for each event		Υ	REF

Sponsorship

Sponsorship Fee	FC0924	Prices as marked on item.	Price as marked on item	Υ
Sponsorship of Council Assets	FC0923	Prices as advertised for each asset.	Price as advertised for each asset	Υ

WASTE MANAGEMENT

Waste Annual Charges

Waste Annual Charges

For collection of the following 240L bins: Weekly - landfill/general waste (red or dark green lid) - Recycling (yellow and blue lid) On alternate weeks Domestic Waste Management Charge FC0668 \$315.00 N FCR For collection of the following 240L bins: Weekly - organics (light green lid) - landfill/general waste (red or dark green lid) - Recycling (yellow and blue lid) On alternate weeks Schools Waste Management Charge FC0810 No charge N SUB For collection of the following 240L bins: Weekly - organics (light green lid) - landfill/general waste (red or dark green lid) - landfill/general waste (red or dark green lid) - Recycling (yellow and blue lid)	Business Waste Management Charge	FC0667	\$244.00		N	ROR
For collection of the following 240L bins: Weekly - organics (light green lid) - landfill/general waste (red or dark green lid) - Recycling (yellow and blue lid) On alternate weeks Schools Waste Management Charge FC0810 No charge N SUB For collection of the following 240L bins: Weekly - organics (light green lid) - landfill/general waste (red or dark green lid) - Recycling (yellow and blue lid)	Weekly - landfill/general waste (red or dark green lid) - Recycling (yellow and blue lid)					
Weekly - organics (light green lid) - landfill/general waste (red or dark green lid) - Recycling (yellow and blue lid) On alternate weeks Schools Waste Management Charge FC0810 No charge N SUB For collection of the following 240L bins: Weekly - organics (light green lid) - landfill/general waste (red or dark green lid) - Recycling (yellow and blue lid)	Domestic Waste Management Charge	FC0668	\$315.00	1	N	FCR
For collection of the following 240L bins: Weekly - organics (light green lid) - landfill/general waste (red or dark green lid) - Recycling (yellow and blue lid)	Weekly - organics (light green lid) - landfill/general waste (red or dark green lid) - Recycling (yellow and blue lid)					
Weekly - organics (light green lid) - landfill/general waste (red or dark green lid) - Recycling (yellow and blue lid)	Schools Waste Management Charge	FC0810	No charge		N	SUB
On alternate weeks	For collection of the following 240L bins: Weekly - organics (light green lid) - landfill/general waste (red or dark green lid)		J			
General Waste Management Charge FC0669 \$238.00 N ROR	General Waste Management Charge	FC0669	\$238.00	1	N	ROR

continued on next page ... Page 62 of 70

		Year 22/23			Driging
Name	Ref No	Fee	Fee Unit	GST	Pricing Policy
		(incl. GST)			1 Only

Waste Annual Charges [continued]

Commercial or Additional Domestic FOGO Collection	FC0670	\$110.00	Per annum per service	N	FCR		
service = 1 x 240 litre MGB per week on normal collection day. Other days by agreement only							

Recycling

Business Recycling

Bulk Collection of Recycling Materials, Cardboard or Co-mingled – Level 1	FC0671	\$430.00	Per quarter	N	FCR			
This level of service entitles you to: Two collections of up to 1 cubic metre (or two collections of up to 500kg of baled paper and cardboard) per week of cardboard or commingled recylcing as selected by you.								
Bulk Collection of Recycling Materials, Cardboard or Co-mingled – Level 2	FC0672	\$217.00	Per quarter	N	FCR			
This level of service entitles you to: One collection of up to 1 cubic metre (or 500kg of baled paper and cardboard) per week of cardboard or commingled recycling, as selected by you.								
Bulk Collection of Recycling Materials, Cardboard or Co-mingled – Level 3	FC0673	\$110.00	Per quarter	N	FCR			
This level of service entitles you to: Fortnightly collections of up to 1 cubic metre of cardboard (or 500kg of baled paper and cardboard) or commingled recycling as selected by you.								
Bulk Collection of Recycling Materials, Cardboard or Co-mingled – Level 4	FC0674	\$55.00	Per quarter	N	FCR			
This level of service entitles you to: One Collection of up to 1 cubic metre (or 500kg of baled paper and cardboard) per calendar moth of cardboard or commingled recycling as selected by you.								
Kerbside Collection	FC0675	\$224.00		N	FCR			
Avaiable in kerbside collection areas only - Collect be applied to rates)	on of 1 x 240	litre recycling bin on normal co	ollection day. (where B	WMC ca	annot			
Special Recycling Collection	FC0676	\$44.00	Per cubic metre	N	FCR			
Charge for one off collection of up to 1m3 or cardboard or commingled recycling as selected by customer. By arrangement only and payment required in advance.								

Bin Purchases Commercial

240 Litre Bins – Green, Red, Blue or Yellow	FC0677	\$99.00	Per bin	N	ROR
Replacement Bin Lids (including 2 x pins) – Green, Red, Blue or Yellow	FC0678	\$30.00	Per lid	N	DCR
Bin Wheel – Suit Sulo Bin 240L	FC0679	\$16.00	Per Wheel	Ν	DCR
per wheel					
Die Avle Cuit Cule Die 2401	FC0000	#10.00	Derevie	NI	DCD
Bin Axle – Suit Sulo Bin 240L	FC0680	\$18.00	Per axle	IN	DCR

		Year 22/23		Drieine
Name	Ref No	Fee	Fee Unit	GST Pricing Policy
		(incl. GST)		1 only

Recycled Products Available for Sale

Second Hand Items

Shops located at Mudgee, Gulgong and Kandos Waste Transfer Stations and Ironed Out	Various	FC0681	Gulgong and Kandos Waste Transfer Stations		Υ	REF
--	---------	--------	---	--	---	-----

Business Waste Collection - Mudgee & Gulgong

Waste Removal Service

For customers with Waste Disposal debtor accounts, invoices will be issued monthly, and a minimum charge of \$15 applies unless there are no transactions during that month

FC0868	\$52.00	Per Service	N	FCR
FC0862	\$57.00	Per service	Ν	FCR
FC0682	\$71.00	Per service	N	FCR
ater than 12 areas.	months and at least 1 empty pe	er month. Service ava	ailable sub	ject to
FC0704	\$372.00	Per quarter	N	FCR
bin. This s	ervice is available in existing co	llection areas.		
FC0705	\$187.00	Per quarter	N	FCR
ust be placed	in an area accessible by colle	ction truck. This serv	ice is avai	lable in
FC0706	\$95.00	Per quarter	N	FCR
. Bin must I	oe placed in an area accessible	by collection trucks.	This serv	ice is
FC0707	\$55.00	Per quarter	N	FCR
n per month	. Bin must be place in an area	accessible by the truc	ck. Servic	e
FC0708	\$54.00	Per 240 litre MBG	N	FCR
ailahle in ex	isting collection area. Paymen	t in advance required		
ranable in cr	,	•		
	FC0862 FC0682 ater than 12 fareas. FC0704 bin. This serection of the place of the	FC0862 \$57.00 FC0682 \$71.00 atter than 12 months and at least 1 empty per areas. FC0704 \$372.00 atter than 5 bin. This service is available in existing consists be placed in an area accessible by collective processible placed in an area accessible processible p	FC0862 \$71.00 Per service FC0682 \$71.00 Per service atter than 12 months and at least 1 empty per month. Service avareas. FC0704 \$372.00 Per quarter bin. This service is available in existing collection areas. FC0705 \$187.00 Per quarter ust be placed in an area accessible by collection truck. This service is available in existing collection truck. This service is available in existing collection truck. This service is available in an area accessible by collection truck. This service is available in an area accessible by collection truck. This service is available in an area accessible by collection truck. This service is available in an area accessible by collection truck. This service is available in an area accessible by collection truck. This service is available in an area accessible by collection truck. This service is available in an area accessible by collection truck. This service is available in an area accessible by collection truck. This service is available in an area accessible by collection truck. This service is available in an area accessible by collection truck. This service is available in an area accessible by collection truck. This service is available in an area accessible by collection truck. This service is available in an area accessible by collection truck. This service is available in an area accessible by collection truck. This service is available in an area accessible by collection trucks.	FC0862 \$71.00 Per service N atter than 12 months and at least 1 empty per month. Service available subtraces. FC0704 \$372.00 Per quarter N bin. This service is available in existing collection areas. FC0705 \$187.00 Per quarter N ast be placed in an area accessible by collection truck. This service is available by collection truck. This service is available by collection truck. This service is available placed in an area accessible by collection trucks. This service is available placed in an area accessible by collection trucks. This service per quarter N FC0707 \$55.00 Per quarter N In per month. Bin must be place in an area accessible by the truck. Service

Waste Disposal – Mudgee, Gulgong & Kandos

Asbestos

All asbestos must be wrapped in accordance with asbestos disposal guidelines and Council requirements. Specific requirements exist for unloading. Contact Council for information.

continued on next page ... Page 64 of 70

		Year 22/23		CST Pricing
Name	Ref No	Fee	Fee Unit	GST Pricing Policy
		(incl. GST)		1 only

Asbestos [continued]

Residential – Ute or 6 x 4 Box Trailer. Max 10m2 or 100kg	FC0686	No charge		Υ	SUB		
By appointment at Mudgee Waste Depot only							
Commercial – sorted asbestos products	FC0687	\$210.00	Per tonne	Υ	DCR		
By appointment at Mudgee Waste Depot only. This disposal requirements	is for produ	cts manufactured containing as	bestos. See council web	iste foi	ſ		
Asbestos contaminated building waste / Asbestos contaminated Soils / Mixed waste containing Asbestos	FC0688	\$363.00	Per tonne	Y	DCR		
All products contaminated with asbestos fibres. Mudgee Waste Depot only							

Animal Waste Disposal

Dead Animals – Large (Horse, Cattle, sheep, pigs) By appointment at Mudgee Waste Depot only	FC0684	\$47.00	Each	Υ	FCR
Dead Animals – Small/Medium (Dogs, Cats) By appointment at Mudgee Waste Depot and Kano	FC0685	\$17.40	Each	Υ	FCR

Commercial Waste Disposal – Mudgee Waste Depot

Mattress Disposal Fee	FC0926	\$20.00	Per Item	Υ	
Waste Disposal - Weighbridge unavailable	FC0861	\$53.00	per cubic metre	Υ	DCR
Mixed Waste C&I – not mining related	FC0690	\$148.00	Per tonne	Υ	FCR
Sorted Bricks, Concrete, Tile and Timber	FC0691	\$75.00	Per tonne	Υ	FCR
Mixed Construction and demolition Waste	FC0692	\$175.00	Per tonne	Υ	FCR
Mining related waste – Loads containing belts/ vents/shafts/ non Hydraulic hoses and similar	FC0693	\$318.00	Per tonne	Υ	FCR
Vineyard Dripper line no wire and rolled	FC0694	\$175.00	Per tonne	Υ	FCR
Vineyard Dripper Line with wire must be rolled	FC0695	\$318.00	Per tonne	Υ	FCR
Bio Solid	FC0697	\$147.00	Per tonne	Υ	FCR
Hydrocarbon Contaminated Soil (Complying with EPA Guidelines)	FC0698	\$284.00	Per tonne	Υ	FCR
Commercial E Waste	FC0699	\$106.00	Per tonne	Υ	FCR
Hydraulic Hoses	FC0700	\$318.00	Per tonne	Υ	FCR
Hydraulic hoses must be drained, must have fittings	s removed a	and must be cut into 1m lengths			
Clean fill VENM or ENM only	FC0701	No charge		Υ	FCR
Other fill suitable for cover material	FC0778	No charge		Υ	FCR
Document Destruction Burial	FC0702	\$165.00	Per tonne	Υ	FCR
Document Destruction Recycling	FC0703	\$20.00	Per tonne	Υ	FCR
Commercial Green Waste	FC0717	\$66.00	Per tonne	Υ	FCR
Hospital Waste/ Clinical Waste	FC0718	\$284.00	Per tonne	Υ	FCR
By appointment at Mudgee Waste Depot only					

		Year 22/23		Dei	ioina
Name	Ref No	Fee	Fee Unit		icing olicy
		(incl. GST)			ПСУ

Commercial Waste Disposal – Gulgong Waste Transfer Station and Kandos Waste Depot

Mattress Disposal Fee	FC0927	\$20.00	Per Item	Υ	
Mixed Waste – Single Axle Box Trailer	FC0710	\$47.00		Υ	FCR
Mixed Waste – Double Axle Box Trailer	FC0711	\$76.00		Υ	FCR
Commercial Green Waste – Single Axle Box Trailer	FC0712	\$39.00		Υ	FCR
Commercial Green Waste – Double Axle Box Trailer	FC0713	\$51.00		Υ	FCR
Green Waste – Single rear axle truck with 16" or smaller wheels	FC0714	\$77.00	Per load	Υ	FCR
Large Green waste loads	FC0715	\$53.00	Per cubic metre	Υ	FCR

Residential Green Waste

Green Waste	FC0813	No charge	Y SUB
-------------	--------	-----------	-------

Recyclable Items

Cooking Oil Disposal Domestic Only	FC0696	No charge	Υ	FCR
Sorted Recyclables	FC0719	No charge	Υ	SUB
Scrap Metal	FC0720	No charge	Υ	SUB

Event Bins

Event Bin Delivery – Rylstone/Kandos	FC0724	\$595.00	Delivery, collection and servicing of 15 bins	Υ	FCR
Event Bin Delivery – Mudgee/Gulgong	FC0725	\$335.00	Delivery, collection and servicing of 15 bins	Υ	FCR
Additional event bin servicing	FC0726	\$162.00	Per 15 bins	Υ	FCR

Tyres

Council accepts tyres at the Mudgee Waste Depot, Gulgong Waste Transfer Station and Kandos Waste Depot from Residential customers only. No commercial business tyre disposal permitted.

Car & motorcycle Tyres with Rim	FC0928	\$10.00	Per Item	Υ	
Tractor & Heavy Plant Tyres with Rim	FC0929	\$64.00	Per Item	Υ	
Truck Tyres with Rim	FC0930	\$32.00	Per Item	Υ	
Car & Motorcycle Tyres	FC0728	\$6.10	Each	Υ	FCR
Truck Tyres	FC0729	\$29.00	Each	Υ	FCR
Tractor & Heavy Plant Tyres	FC0730	\$61.00	Each	Υ	FCR

Waste Disposal - Waste Transfer Station

Access to locked rural waste transfer station for adjoining LGA residents	FC0869	\$315.00	Per annum, per household	Y	ROR
Key replacement	FC0890	\$85.00		Υ	FCR

		Year 22/23		Dutation
Name	Ref No	Fee	Fee Unit	GST Pricing Policy
		(incl. GST)		1 oney

WATER SUPPLY

Water Availability & Usage

Water Availability - Residential and Non Residential

Water Meter – 20mm	FC0731	\$173.00	Per annum	N	ROR
Water Meter – 25mm	FC0732	\$270.00	Per annum	N	ROR
Water Meter – 32mm	FC0733	\$443.00	Per annum	N	ROR
Water Meter – 40mm	FC0734	\$692.00	Per annum	N	ROR
Water Meter – 50mm	FC0735	\$1,081.00	Per annum	N	ROR
Water Meter – 80mm	FC0736	\$2,768.00	Per annum	N	ROR
Water Meter – 100mm	FC0737	\$4,325.00	Per annum	N	ROR
Water Meter – 150mm	FC0738	\$9,731.00	Per annum	N	ROR

Potable Water Usage – Residential and Non Residential

Water Usage – Standpipes Commercial Use	FC0739	\$6.23	Per kilolitre	N	FCR
Water Usage – Residential	FC0740	\$3.42	Per kilolitre	N	ROR
Water Usage – Business	FC0741	\$3.42	Per kilolitre	N	ROR

Non-Potable Water Usage – Residential and Non Residential

Water Usage – Standpipes	FC0742	\$1.87	Per kilolitre	N	FCR
Water Usage – Raw Water & Parks Irrigation	FC0743	\$1.41	Per kilolitre	N	FCR

Interest & Penalties on Overdue Water Accounts

Interest on Overdue Water Accounts	FC0744	In accordance with section 566(3) of the Act, it has been determined that the maximum rate of interest payable on overdue rates and charges for the 2022-23 rating year will be:		N	STAT
Penalty for Restriction Action Notice	FC0745	\$143.00	Per notice	N	FCR

Other Water Availability & Usage Fees

Meter Check and Confirmation of Operation	FC0870	\$130.00	N	
Meter Reading – Transfers	FC0746 Certs WtrMtr Read	\$90.00	N	FCR
Meter Reading – Testing	FC0747	\$288.00	N	FCR
New Smart Meter (NOTE: old meters were costing	Council \$80	00/test)		

continued on next page ... Page 67 of 70

		Year 22/23		oo- Pricing
Name	Ref No	Fee	Fee Unit	GST Policy
		(incl. GST)		1 only

Other Water Availability & Usage Fees [continued]

Mains Pressure Testing	FC0748	\$191.00	N	FCR
Where available				
	=00000	****		
Large Meter Cover Box	FC0932	\$110.00	N	
Small Meter Cover Box	FC0750	\$60.00	N	FCR
Existing services only. Pick up Mudgee Depot Off	ce.			
Chandring Assess Vav	EC07E1	#20.00 Don!	ou. N	DCD
Standpipe Access Key	FC0751	\$36.00 Per k	ey N	DCR

Water Service Connections & Disconnections

Excludes water meter maintenance

Water Service Connections – 20mm

New connection	FC0752 Rams DCWtC nNew	\$2,305.00	N	FCR
Service Renewal/Relocation	FC0753 Rams DCWtC nRnwl	\$2,105.00	N	FCR
Meter Assembly	FC0754 Rams DCWtC nMtAs	\$605.00	N	FCR

Water Service Connections – 25mm

New Connection	FC0755 Rams DCWtC nNew	\$2,825.00	N	FCR
Service Renewal/Relocation	FC0756	\$2,450.00	N	FCR
Meter Assembly	FC0757 Rams DCWtC nMtAs	\$792.00	N	FCR

Water Service Connections – 32mm

New Connection	FC0758	Estimation will be provided upon request in accordance with Council's Private Works Policy	N	FCR
Service Renewal/Relocation	FC0759	Estimation will be provided upon request in accordance with Council's Private Works Policy	N	FCR
Meter Assembly	FC0760	Estimation will be provided upon request in accordance with Council's Private Works Policy	N	FCR

Name Foo Legithit GSI	Name	Ref No		Fee Unit	GST	Pricing Policy
-----------------------	------	--------	--	----------	-----	-------------------

Water Service Connections – 40mm

New Connection	FC0761	Estimation will be provided upon request in accordance with Council's Private Works Policy	N	FCR
Service Renewal/Relocation	FC0762	Estimation will be provided upon request in accordance with Council's Private Works Policy	N	FCR
Meter Assembly	FC0763	Estimation will be provided upon request in accordance with Council's Private Works Policy	N	FCR

Water Service Connections – 50mm

New Connection	FC0764	Estimation will be provided upon request in accordance with Council's Private Works Policy	N	FCR
Service Renewal/Relocation	FC0765	Estimation will be provided upon request in accordance with Council's Private Works Policy	N	FCR
Meter Assembly	FC0766	Estimation will be provided upon request in accordance with Council's Private Works Policy	N	FCR

Water Service Disconnections

Disconnections – All Meter Sizes	FC0768	\$505.00	N	FCR
	Rams			
	DCWtC			
	nDscn			

Explanation Table

Classifications

Pricing Policy

BOND	Security Bond
DCR	Direct Cost Recovery
EXT	External Cost
FCR	Full Cost Recovery
REF	Reference
ROR	Rate of Return
STAT	Statutory
SUB	Subsidised/Partial Cost Recovery





Goal 1.1: A safe and healthy community

Strategy 1.1.1 Maintain the provision of	of high guali	ty, accessible community services that meet t	he needs of our cor	nmunity	
DELIVERY PROGRAM 2022/23 - 2025/26	or mgm quan	OPERATIONAL PLAN (2022/23 PLAN - THE FIRST YEAR		· ·	
ACTION .	TIMEFRAME	PROJECT/SERVICE	MEASURE	TIMEFRAME	RESPONSIBILITY
		Provide Meals on Wheels service	Number of meals delivered	30/06/2023	Community Services
Provide comprehensive community support programs and services that embrace social	30/06/2026	Provide Community Transport service	Number of trips provided	30/06/2023	Community Services
justice, access and equity		Provide Family Day Care service	Number of places offered through network	30/06/2023	Community Services
Provide customer focused library and information services 30/06/202		Deliver high quality, modern library services at Mudgee, Kandos, Rylstone and Gulgong	Library visitation	30/06/2023	Library Services
		Provide Mobile Library service	Number of mobile borrowings	30/06/2023	Library Services
	30/06/2026	Deliver children and youth library programs including pre-school Bookworms and school holiday reading program	Programs delivered	30/06/2023	Library Services
		Maintain an up to date library collection in accordance with Collection Policy	Number of borrowings	30/06/2023	Library Services
Strategy 1.1.2 Work with key partners DELIVERY PROGRAM 2022/23 - 2025/26	and the cor	nmunity to lobby for effective health services OPERATIONAL PLAN (2022/23 PLAN - THE FIRST YEAR	· ·	GRAM)	
ACTION -	TIMEFRAME	PROJECT/SERVICE	MEASURE	TIMEFRAME	RESPONSIBILITY
Explore funding opportunities for improved		Lobby government for funding to provide essential services and supporting infrastructure for Mudgee Hospital	Demonstrated activity and meetings	30/06/2023	Executive
vestern Local Area Health Network to	30/06/2026	Liaise with Western NSW Local Health Network and work with local Medical Services Organisations through inter-agency meetings	Regular meetings maintained	30/06/2023	Community Services

Support programs which assist in attracting medical

practioners to the region

Programs supported 30/06/2023 Community Services

Strategy 1.1.3 Support networks, program	s and facilities which promote hea	lth and wellbeing and encourage h	ealthy lifestyles
DELIVERY PROGRAM 2022/23 - 2025/26	OPERATIONAL PLAN (2022/23 F	PLAN - THE FIRST YEAR OF THE DELIVERY	PROGRAM)

ACTION	TIMEFRAME	PROJECT/SERVICE	MEASURE	TIMEFRAME	RESPONSIBILITY
Provide financial assistance in accordance with Council's Community Grants Program Policy	30/06/2026	Provide financial assistance for local and regional bodies in accordance with Community Grants Program Policy	Report to Council quarterly in line with policy objectives	30/06/2023	Finance
Promote and support programs aimed at increasing community health and wellbeing	30/06/2026	Provide funding for Healthy Communities initiatives	Funding provided and initiatives delivered	30/06/2023	Community Services

Strategy 1.1.4 Work with key partners and the community to reduce crime, anti social behaviour and improve community health and safety

DELIVERY PROGRAM 2022/23 - 2025/26 OPERATIONAL PLAN (2022/23 PLAN - THE FIRST YEAR OF THE DELIVERY PROGRAM)					
ACTION	TIMEFRAME	PROJECT/SERVICE	MEASURE	TIMEFRAME	RESPONSIBILITY
		Maintain effective working relationship with NSW Police	Reduction in incidences of vandalism	30/06/2023	Executive
Support and implement programs which	00/00/0000	Participate in the Liquor Accord as required	Number of meetings attended	30/06/2023	Economic Development
aim to reduce anti-social behaviour	30/06/2026	Manage Alcohol Free Zones in town centres	AFZ's maintained in line with policies	30/06/2023	Health & Building
		Increase lighting and other safety initiatives in parks and gardens as per Capital Works Program	Works completed on schedule and on budget	30/06/2023	Recreation Services
Maintain clean and attractive streets and public spaces where people feel safe	30/06/2026	Regular street cleaning and litter collection in town centres	Street cleaning and litter collection undertaken at agreed service levels	30/06/2023	Waste
Work effectively with State Agency partners to maintain and enhance public safety	30/06/2026	Participate in review of Emergency Plan as required	Plan reviewed	30/06/2023	Operations

ACTION	TIMEFRAME	PROJECT/SERVICE	MEASURE	TIMEFRAME	RESPONSIBILITY
	30/06/2026	Work in partnership with NSW Food Authority to address matters such as food premises inspections, safe food handling and food borne illness investigations	Number of food inspections and complaints	30/06/2023	Health & Building
Effective public health regulation and continuing education		Continued support and promotion of Scores on Doors initiative	Number of participating businesses	30/06/2023	Health & Building
continuing education		Onsite sewerage management registration and inspections	Number of approvals issued	30/06/2023	Health & Building
		Underground Petroleum Storage System (UPSS) registration and inspections	Number of inspections	30/06/2023	Health & Building
		Public swimming pool registration and inspections	Number of inspections		Health & Building
		Utilise website to actively re-home animals	Number of animals re- homed	30/06/2023	Governance
		Utilise website to communicate any lost or found animals	Number of animals reunited with owner	30/06/2023	Governance
Effective animal control regulation	30/06/2026	Encourage registration of dogs through Council media channels	Number of unregistered animals impounded	30/06/2023	Governance
		Maintain off leash dog areas across the region	Number of off leash dog areas provided	30/06/2023	Governance
Effective parking control regulation	30/06/2026	Undertake regular parking controls and enforcement activities as required	Patrols completed	30/06/2023	Governance

Goal 1.2: Vibrant towns and villages

Strategy 1.2.1 Respect and enhance the historic character of our region and heritage value of our towns and villages							
DELIVERY PROGRAM 2022/23 - 2025/26		OPERATIONAL PLAN (2022/23 PLAN - THE FIRST YEAR OF THE DELIVERY PROGRAM)					
ACTION	TIMEFRAME	PROJECT/SERVICE	MEASURE	TIMEFRAME	RESPONSIBILITY		
Review Development Control Plan	30/06/2026	Conduct annual review of Development Control Plan	Review completed	30/06/2023	Statutory Planning		
Heritage advisory services and heritage conservation	30/06/2026	Provide access to heritage funding through Local Assistance Program	Heritage grant funds distributed	30/06/2023	Strategic Planning		
Support and assist preservation of important historical sites in the region	30/06/2026	Maintain Council owned historical sites within the region, including Red Hill Reserve	Sites maintained at agreed service levels	30/06/2023	Recreation Services		

Strategy 1.2.2 Work with key stakeholders to minimise the impacts of state significant development in the region						
DELIVERY PROGRAM 2022/23 - 2025/26		OPERATIONAL PLAN (2022/23 PLAN - THE FIRST YEAR	R OF THE DELIVERY PRO)GRAM)		
ACTION	TIMEFRAME	PROJECT/SERVICE	MEASURE	TIMEFRAME	RESPONSIBILITY	
Monitor employment and population growth	30/06/2026	Provide updated population estimates based on building statistics and employment growth	Population projections reviewed	30/06/2023	Strategic Planning	
Meet regularly with mining companies	30/06/2026	Hold quarterly meetings with mine managers	Quarterly meetings held	30/06/2023	Executive	
Work with key stakeholders to address issues and mitigate impacts associated with state significant developments	30/06/2026	Raise any issues as part of State Significant Development process	Submissions made	30/06/2023	Statutory Planning	
• • • • • • • • • • • • • • • • • • • •	, sustainabl	e, adaptable and affordable housing options t			ing	
DELIVERY PROGRAM 2022/23 - 2025/26		OPERATIONAL PLAN (2022/23 PLAN - THE FIRST YEAR				
	TIMEFRAME	PROJECT/SERVICE	MEASURE	TIMEFRAME	RESPONSIBILITY	
Ongoing monitoring of land release and development	30/06/2026	Review and release land for development as required	Available land supply	30/06/2023	Strategic Planning	
Promote affordable housing options across the region	30/06/2026	Provide funding to lease emergency housing for women and children leaving family violence	Housing provided	30/06/2023	Community Services	
Strategy 1.2.4 Maintain and promote	the aesthetic	c appeal of the towns and villages within the r	egion			
DELIVERY PROGRAM 2022/23 - 2025/26		OPERATIONAL PLAN (2022/23 PLAN - THE FIRST YEAR	R OF THE DELIVERY PRO	GRAM)		
ACTION	TIMEFRAME	PROJECT/SERVICE	MEASURE	TIMEFRAME	RESPONSIBILITY	
Maintain and beautify civic open space and	20/00/0000	Work in partnership with local groups to identify opportunities for public sculpture installations across the region	Number of new art pieces installed	30/06/2023	Community Services	
street access areas within towns and villages in the region	30/06/2026	Continue ongoing program of street beautification and tree planting	Delivery of works program on schedule and on budget	30/06/2023	Recreation Services	
Application of appropriate building and development controls to protect and		Deliver building regulation and certification functions in accordance with relevant legislation and adopted planning instruments	Number of applications processed	30/06/2023	Health & Building	
enhance the natural and built environment in the region	30/06/2026	Deliver planning functions in accordance with relevant legislation and adopted planning instruments	Number of applications processed	30/06/2023	Statutory Planning	

Goal 1.3: Effective and efficient delivery of infrastructure

Strategy 1.3.1 Provide infrastructure and services to cater for the current and future needs of our community							
	OPERATIONAL PLAN (2022/23 PLAN - THE FIRST YEAR OF THE DELIVERY PROGRAM)						
TIMEFRAME	PROJECT/SERVICE	MEASURE	TIMEFRAME	RESPONSIBILITY			
30/06/2026	Review, update and develop asset management plans for each major category of infrastructure in accordance with AMP review schedule	All AMPs developed and reviewed as scheduled	30/06/2023	Operations			
	Review and update Parks Management Plans	Plans published	30/06/2023	Recreation Services			
	Maintain and operate public open space in accordance with agreed service levels	Public open space maintained at agreed service levels	30/06/2023	Recreation Services			
	Passive parks and facilities upgrades as per Capital Works Program	Works completed on schedule and on budget	30/06/2023	Recreation Services			
30/06/2026	Public toilet construction and refurbishment as per Capital Works Program	Works completed on schedule and on budget	30/06/2023	Building Services			
	Playground installations and upgrades as per Capital Works Program	Works completed on schedule and on budget	30/06/2023	Recreation Services			
	Active parks and facilities upgrades as per Capital Works Program	Works completed on schedule and on budget	30/06/2023	Recreation Services			
30/06/2026	Maintain and operate town and rural cemeteries in accordance with adopted service levels and policy requirements	Achievement of agreed service levels and response times	30/06/2023	Recreation Services			
	Upgrades and extensions of cemeteries as per Capital Works Program	Works completed on schedule and on budget	30/06/2023	Recreation Services			
30/06/2026	Building upgrades and refurbishments as per Capital Works Program	Works completed on schedule and on budget	30/06/2023	Building Services			
30/06/2026	Maintain and operate swimming pool facilities at Mudgee, Gulgong and Kandos in accordance with adopted service levels	Patronage of swimming pools	30/06/2023	Recreation Services			
	Undertake capital upgrades and renewals to swimming pool facilities as per Capital Works Program	Works completed on schedule and on budget	30/06/2023	Recreation Services			
	30/06/2026 30/06/2026 30/06/2026	IMEFRAME PROJECT/SERVICE Review, update and develop asset management plans for each major category of infrastructure in accordance with AMP review schedule Review and update Parks Management Plans Maintain and operate public open space in accordance with agreed service levels Passive parks and facilities upgrades as per Capital Works Program 30/06/2026 Public toilet construction and refurbishment as per Capital Works Program Playground installations and upgrades as per Capital Works Program Active parks and facilities upgrades as per Capital Works Program Maintain and operate town and rural cemeteries in accordance with adopted service levels and policy requirements Upgrades and extensions of cemeteries as per Capital Works Program 30/06/2026 Building upgrades and refurbishments as per Capital Works Program Maintain and operate swimming pool facilities at Mudgee, Gulgong and Kandos in accordance with adopted service levels Undertake capital upgrades and renewals to swimming pool facilities as per Capital Works	IMEFRAME PROJECT/SERVICE Review, update and develop asset management plans for each major category of infrastructure in accordance with AMP review schedule Review and update Parks Management Plans Maintain and operate public open space in accordance with agreed service levels Passive parks and facilities upgrades as per Capital Works Program Active parks and facilities upgrades as per Capital Works Program Maintain and operate town and rural cemeteries in accordance with adopted service levels and reviewed as scheduled Playground installations and upgrades as per Capital Works completed on schedule and on budget Works completed on schedule and on budget Works completed on schedule and on budget Works Program Active parks and facilities upgrades as per Capital Works Program Maintain and operate town and rural cemeteries in accordance with adopted service levels and policy requirements Upgrades and extensions of cemeteries as per Capital Works Program 30/06/2026 Building upgrades and refurbishments as per Capital Works completed on schedule and on budget Maintain and operate town and rural cemeteries in accordance with adopted service levels and response times Works completed on schedule and on budget Works completed on schedule and on schedule and on budget Works completed on schedule and on schedule and on budget Works completed on schedule and on schedule an	IMEFRAME PROJECT/SERVICE MEASURE TIMEFRAME 30/06/2026 Review, update and develop asset management plans for each major category of infrastructure in accordance with AMP review schedule schedule and reviewed as scheduled and reviewed as schedule and on public open space maintained at agreed service levels works completed on schedule and on budget works Program 30/06/2026 Public toilet construction and refurbishment as per Capital Works Program Playground installations and upgrades as per Capital Works completed on schedule and on budget works Program Active parks and facilities upgrades as per Capital Works completed on schedule and on budget Works Program Maintain and operate town and rural cemeteries in accordance with adopted service levels and policy requirements Upgrades and extensions of cemeteries as per Capital Works Program Morks Program Works completed on schedule and on budget Works c			

ACTION	TIMEFRAME	PROJECT/SERVICE	MEASURE	TIMEFRAME	RESPONSIBILITY
Implement land use actions in the Local Strategic Planning Statement (LSPS)	30/06/2026	Deliver annual strategic planning works program in accordance with the LSPS	Program completed	30/06/2023	Strategic Planning

Goal 1.4: Meet the diverse needs of the community and create a sense of belonging

	ou on garlo	n the relationships between the range of com	, , ,		
DELIVERY PROGRAM 2022/23 - 2025/26		OPERATIONAL PLAN (2022/23 PLAN - THE FIRST YEAR			
ACTION	TIMEFRAME	PROJECT/SERVICE	MEASURE	TIMEFRAME	RESPONSIBILITY
Provide youth representation through the	00/00/0000	Provide secretarial support for Youth Council	100% meeting attendance	30/06/2023	Community Services
Youth Council	30/06/2026	Provide funding for delivery of youth oriented initiatives	Number of activities delivered	30/06/2023	Community Services
Provide meaningful employment to		Support employment for people with disabilities at Council	Policies reflect EEO principles	30/06/2023	People & Performance
nembers of the disabled community	30/06/2026	Continued operations of Mudgee Recycling and Ironed Out	Number of workers employed through APE	30/06/2023	Waste
Nork with lead agencies to ensure adequate provision of a range of services	30/06/2026	Attend inter-agency meetings and work with lead agencies and funding bodies to deliver positive community outcomes across the region	Meetings attended	30/06/2023	Community Services
Promote volunteering through the community	30/06/2026	Run community services programs that encourage volunteering	Maintain number of volunteer hours across the LGA	30/06/2023	Community Services
Strategy 1.4.2 Support arts and cultu	ıral developm	nent across the region			
DELIVERY PROGRAM 2022/23 - 2025/26		OPERATIONAL PLAN (2022/23 PLAN - THE FIRST YEAR	R OF THE DELIVERY PRO)GRAM)	
ACTION	TIMEFRAME	PROJECT/SERVICE	MEASURE	TIMEFRAME	RESPONSIBILITY
Arts and cultural events promotion	30/06/2026	Provide financial and in-kind support to events in accordance with Events Assistance Policy	Number of events supported in line with policy	30/06/2023	Economic Development
		Promote the use of Council facilities for significant events	2 major events held per year	30/06/2023	Economic Development
		Promote the use of community buildings and make available at reasonable cost	Increase in building bookings	30/06/2023	Recreation Services
Provision of meeting and exhibition space	30/06/2026	Promote exhibition spaces and workshop facilities provided at Mudgee Arts Precinct	Utilisation of exhibition space and workshop facilities	30/06/2023	Community Services


Page 6 of 24

workshop facilities

ACTION	TIMEFRAME	PROJECT/SERVICE	MEASURE	TIMEFRAME	RESPONSIBILITY
Coordinate and facilitate cultural and arts projects throughout the region	30/06/2026	Liaise with local arts and cultural groups and Arts Out West to develop cultural and artistic projects at Mudgee Arts Precinct and across the region	Continued liaison with local groups	30/06/2023	Community Services
		Support arts events and programs in the region	Support provided	30/06/2023	Community Services

Strategy 1.4.3 Provide equitable access to a range of places and spaces for all in the community

DELIVERY PROGRAM 2022/23 - 2025/26		OPERATIONAL PLAN (2022/23 PLAN - THE FIRST YEAR OF THE DELIVERY PROGRAM)			
ACTION	TIMEFRAME	PROJECT/SERVICE	MEASURE	TIMEFRAME	RESPONSIBILITY
Public facilities to be accessible	30/06/2026	Continue to monitor existing buildings	Public buildings comply with Accessibility DCP	30/06/2023	Building Services
	00,00,2020	Deliver actions developed in the Disability Inclusion Action Plan	DIAP actions implemented	30/06/2023	Community Services
Coordinate the provision of local community centres and halls for community use	30/06/2026	A variety of community facilities available for use	Increase in patronage of community facilities	30/06/2023	Customer Service



Goal 2.1: Protect and enhance our natural environment

Strategy 2.1.1 Ensure land use planning and management enhances and protects biodiversity and natural heritage							
DELIVERY PROGRAM (2022/23 - 2025/26)	J	OPERATIONAL PLAN (2022/23 PLAN - THE FIRST YEAR OF THE DELIVERY PROGRAM)					
ACTION	TIMEFRAME	PROJECTS/SERVICE	MEASURE	TIMEFRAME	RESPONSIBILITY		
Manage environmental and cultural factors impacted by physical works on Council lands		Prepare Review of Environmental Factors for Council works	REFs completed	30/06/2023	Environment		
	30/06/2026	Work with local Aboriginal groups or suitably qualified consultants to effectively plan works involving sites of cultural significance	Consultation undertaken	30/06/2023	Environment		
Strategy 2.1.2 Minimise the impact of mining and other major developments							
DELIVERY PROGRAM (2022/23 - 2025/26)		OPERATIONAL PLAN (2022/23 PLAN - THE FIRST YEAR	R OF THE DELIVERY PRO)GRAM)			
ACTION	TIMEFRAME	PROJECTS/SERVICE	MEASURE	TIMEFRAME	RESPONSIBILITY		
Work with key stakeholders to address issues and mitigate impacts associated with	30/06/2026	Raise any issues as part of State Significant Development process	Submissions made	30/06/2023	Statutory Planning		
State Significant Developments		Represent Council on Community Consultative Committees	Attendance at CCC meetings	30/06/2023	Executive		
Strategy 2.1.3 Raise community awar	eness of en	vironmental and biodiversity issues					
DELIVERY PROGRAM (2022/23 - 2025/26)		OPERATIONAL PLAN (2022/23 PLAN - THE FIRST YEAR	R OF THE DELIVERY PRO	OGRAM)			
ACTION	TIMEFRAME	PROJECTS/SERVICE	MEASURE	TIMEFRAME	RESPONSIBILITY		
Deliver projects which work towards		Pursue grant funding for environmental projects	Number of funding applications made	30/06/2023	Environment		
protecting biodiversity and regeneration of native environment	30/06/2026	Promote environmental awareness in the community through education and events	Number of participants and events	30/06/2023	Environment		
Work with schools to promote environmental awareness amongst students	30/06/2026	Support Green Day	Participation in Green Day	30/06/2023	Environment		

Strategy 2.1.4 Control invasive plant and animal species								
DELIVERY PROGRAM (2022/23 - 2025/26)		OPERATIONAL PLAN (2022/23 PLAN - THE FIRST YEAR	OPERATIONAL PLAN (2022/23 PLAN - THE FIRST YEAR OF THE DELIVERY PROGRAM)					
ACTION	TIMEFRAME	PROJECTS/SERVICE	MEASURE	TIMEFRAME	RESPONSIBILITY			
Effective weeds management	30/06/2026	Effective monitoring and management of priority weeds across the region	Maintain number of properties inspected	30/06/2023	Weeds			
		Ongoing community education on priority weeds	Conduct 2 activities per year	30/06/2023	Weeds			
		Undertake weed control on roadsides and Council land	Number of km sprayed	30/06/2023	Weeds			
Collaborate with agencies to manage feral animals	30/06/2026	Support relevant agencies with community education and awareness programs	Promoted in Council Communications	30/06/2023	Governance			

Goal 2.2: Provide total water cycle management

Strategy 2.2.1 Identify and implement innovative water conservation and sustainable water usage management practices						
DELIVERY PROGRAM (2022/23 - 2025/26) OPERATIONAL PLAN (2022/23 PLAN - THE FIRST YEAR OF THE DELIVERY PROGRAM)						
ACTION	TIMEFRAME	PROJECTS/SERVICE	MEASURE	TIMEFRAME	RESPONSIBILITY	
Encourage reduced water consumption through Best Practice Pricing	30/06/2026	Maintain Best Practice water supply, sewerage and trade waste tariffs	Meet Best Practice pricing requirements	30/06/2023	Finance	
Implement water conservation and reuse programs	30/06/2026	Ongoing community education on water conservation	Reduction in water consumption	30/06/2023	Water & Sewer	
Work to secure water for agriculture and urban use	30/06/2026	Work with State Government to secure domestic water supply	Secure water supply	30/06/2023	Executive	
Play an active role in the Cudgegong Valley and Macquarie Valley User Group	30/06/2026	Represent community at Customer Service Committee meetings for the Cudgegong Valley and Macquarie Valley User Groups	Meetings attended	30/06/2023	Executive	
Strategy 2.2.2 Maintain and manage v	water quanti	ty and quality				
DELIVERY PROGRAM (2022/23 - 2025/26)		OPERATIONAL PLAN (2022/23 PLAN - THE FIRST YEAR	R OF THE DELIVERY PRO	OGRAM)		
ACTION	TIMEFRAME	PROJECTS/SERVICE	MEASURE	TIMEFRAME	RESPONSIBILITY	
Achieve NSW Government Best Practice Management of Water Supply and Sewerage		Implement an Integrated Water Cycle Management Strategy	Strategy implemented	30/06/2023	Water & Sewer	
	30/06/2026	Ongoing implementation and review of the Drinking Water Management System	Management system implemented	30/06/2023	Water & Sewer	

Identify and plan future maintenance, renewals and upgrades for Council's water 30/06/2026

Water supply infrastructure renewals and new works undertaken as per Capital Works Program

Works completed on schedule and on budget

Water & Sewer budget

		41	
Strategy 7 7 3 Protect	and improve catchments	across the region by	/ cumporting relevant agencies
Sudicuv Z.Z.S Fluicu	and inibiove calcilliens.	acioss inciculon by	y supporting relevant agencies
		3.3.33	,

DELIVERY PROGRAM (2022/23 - 2025/26)	OPERATIONAL PLAN (2022/23 PLAN - THE FIRST YEAR OF THE DELIVERY PROGRAM)

ACTION	TIMEFRAME	PROJECTS/SERVICE	MEASURE	TIMEFRAME	RESPONSIBILITY
Support relevant agencies and community organisations with implementation of regional plans	30/06/2026	Represent Council interests as appropriate	Number of joint initiatives	30/06/2023	Environment
Continue riparian rehabilitation Program along waterways	30/06/2026	Implement and maintain riparian protection projects and educational activities	Number of projects and activities	30/06/2023	Environment
		Maintenance and promotion of Putta Bucca Wetlands	Works completed on schedule and on budget	30/06/2023	Environment

Strategy 2.2.4 Maintain and manage waste water quality to meet Environmental Protection Agency (EPA) standards

DELIVERY PROGRAM (2022/23 - 2025/26) OPERATIONAL PLAN (2022/23 PLAN - THE FIRST YEAR OF THE DELIVERY PROGRAM)					
ACTION	TIMEFRAME	PROJECTS/SERVICE	MEASURE	TIMEFRAME	RESPONSIBILITY
Identify and plan future maintenance, renewals and upgrades for Council's sewerage treatment infrastructure	30/06/2026	Sewer infrastructure renewals and new works undertaken as per Capital Works Program	Works completed on schedule and on budget	30/06/2023	Water & Sewer
Improve and develop treatment options to ensure quality of waste water meets EPA standards	30/06/2026	Continue to improve outgoing water quality at all sewerage treatment plants across the region	Meeting EPA requirements at all treatment plants	30/06/2023	Water & Sewer
Achieve NSW Government Best Practice Management of Water Supply and Sewerage	30/06/2026	Ongoing management of liquid trade waste in accordance with Council's Liquid Trade Waste Policy	Policy implemented	30/06/2023	Water & Sewer

Strategy 2.2.5 Provide a water and sewer network that balances asset conditions with available resources and community needs						
DELIVERY PROGRAM (2022/23 - 2025/26)		OPERATIONAL PLAN (2022/23 PLAN - THE FIRST YEAR	OF THE DELIVERY PRO	OGRAM)		
ACTION	TIMEFRAME	PROJECTS/SERVICE	MEASURE	TIMEFRAME	RESPONSIBILITY	
Identify and plan future maintenance, renewals and upgrades for Council's 30/06/2026 stormwater assets	Effectively maintain existing drainage network including built infrastructure and overland drainage reserves	Drainage network maintained at agreed service levels	30/06/2023	Development Engineering		
	30/06/2026	Update Mudgee Flood Study and Flood Management Plan	Plan updated	30/06/2023	Development Engineering	
	30/00/2020	Identify and undertake culvert replacement and causeway improvement program	Works completed at identified sites	30/06/2023	Roads	
		Drainage renewal and new works undertaken as per Capital Works Program	Works completed on schedule and on budget	30/06/2023	Development Engineering	

Goal 2.3: Live in a clean and environmentally sustainable way

Strategy 2.3.1 Educate, promote and	support the	community in implementing waste minimisati	on strategies		
DELIVERY PROGRAM (2022/23 - 2025/26)		OPERATIONAL PLAN (2022/23 PLAN - THE FIRST YEAR	R OF THE DELIVERY PRO)GRAM)	
ACTION	TIMEFRAME	PROJECTS/SERVICE	MEASURE	TIMEFRAME	RESPONSIBILITY
Promote a philosophy of Reduce, Reuse, Recycle	30/06/2026	Provide education on waste minimisation	Percentage of waste diverted from landfill	30/06/2023	Waste
Provide a domestic recycling and waste services for all residents through kerbside collection and rural waste transfer stations	30/06/2026	Provide kerbside services and local recycling facilities	Services provided at agreed service levels	30/06/2023	Waste
Strategy 2.3.2 Work regionally to imple	ment strategie	es that will enhance environmental outcomes in re	egards to waste mana	gement and r	ninimisation
DELIVERY PROGRAM (2022/23 - 2025/26)		OPERATIONAL PLAN (2022/23 PLAN - THE FIRST YEAR	R OF THE DELIVERY PRO	GRAM)	
ACTION	TIMEFRAME	PROJECTS/SERVICE	MEASURE	TIMEFRAME	RESPONSIBILITY
Participate in regional procurement contracts for waste services that provided added value	30/06/2026	Provide regional scrap steel, green waste processing, used motor oil, household chemical collection and e-waste services	Contracts in place for these services	30/06/2023	Waste

Participate in regional investigations for collaborative solutions to problem wastes types	30/06/2026	Participate in NetWaste steering committee for strategic direction of the group	Reduced landfill tonnes through regional solutions	30/06/2023	Waste
Apply for available grants	30/06/2026	Apply for grants to upgrade or introduce services to the community that reduce landfill tonnes and CO ² emissions	Number of grant applications	30/06/2023	Waste
Strategy 2.3.3 Support programs tha	ıt create envii	ronmental awareness and promote sustainab	le living		
DELIVERY PROGRAM (2022/23 - 2025/26)		OPERATIONAL PLAN (2022/23 PLAN - THE FIRST YEAR	R OF THE DELIVERY PRO	OGRAM)	
ACTION	TIMEFRAME	PROJECTS/SERVICE	MEASURE	TIMEFRAME	RESPONSIBILITY
Build community awareness through environmental education	30/06/2026	Provide education to the community on environmental issues	Number of communications activities completed	30/06/2023	Environment
		Promote and implement projects that encourage sustainable living	Number of projects and initiatives supported	30/06/2023	Environment
Strategy 2.3.4 Consider technologies	s in Council's	facilities, infrastructure and service delivery t	o reduce our ecolog	gical footprin	t
DELIVERY PROGRAM (2022/23 - 2025/26)		OPERATIONAL PLAN (2022/23 PLAN - THE FIRST YEAR	R OF THE DELIVERY PRO	OGRAM)	
ACTION	TIMEFRAME	PROJECTS/SERVICE	MEASURE	TIMEFRAME	RESPONSIBILITY
Implement alternative energy and sustainable technologies in physical works and service delivery		Work with Endeavour Energy to obtain funds for LED Street Lighting Retrofit in Kandos and Rylstone	Demonstrate activity	30/06/2023	Electrical
	30/06/2026	Consider opportunities for alternative energy and	Opportunities	00/00/000	

sustainable technologies (such as solar panel installation) as part of the Capital Works Program

Opportunities

identified

30/06/2023

Building Services



Goal 3.1: A prosperous and diversified economy

Strategy 3.1.1 Support the attraction and retention of a diverse range of businesses and industries					
DELIVERY PROGRAM (2022/23 - 2025/26) OPERATIONAL PLAN (2022/23 PLAN - THE FIRST YEAR OF THE DELIVERY PROGRAM)					
ACTION	TIMEFRAME	PROJECTS/SERVICE	MEASURE	TIMEFRAME	RESPONSIBILITY
Promote the region to target businesses that complement key local industries	30/06/2026	Conduct 2-3 marketing activities, conferences or events where the region can be promoted	Number of activities conducted	30/06/2023	Economic Development
Work with business and industry groups to facilitate business development workshops for existing businesses in the region	30/06/2026	Support the business chambers and industry groups by attendance at meetings as required	Number of meetings attended	30/06/2023	Economic Development
Establish a process of capturing and monitoring relevant economic data to identify opportunities, trends and needs of local businesses	30/06/2026	Produce annual update to Economic and Business Profile booklet	Booklet updated	30/06/2023	Economic Development
	30/06/2026	Engage with new business investors coming to the region and work with them to promote benefits	Demonstrate contacts and activity	30/06/2023	Economic Development
Work with the community to identify economic development opportunities		Conduct annual think tank forum to encourage business leaders to participate in local economic development	Forum held	30/06/2023	Economic Development
		Identify opportunities to invest in infrastructure which attracts new business investors to the region	Demonstrate contacts and activity	30/06/2023	Economic Development
		Work with key stakeholders to prepare for changes in industry composition in the future	Demonstrate contacts and activity	30/06/2023	Economic Development
Work with Mudgee Region Tourism (MRT) to identify target markets and promote the region	30/06/2026	Work with MRTI to identify visitor trends and marketing initiatives	Number of meetings held	30/06/2023	Economic Development
Develop existing events in the region and attract new event proponents to hold major	30/06/2026	Submit bids for new events and conferences, and support event proponents holding or seeking to hold events in the region	Demonstrate contacts and activity	30/06/2023	Economic Development
events and festivals in the region	30/06/2026	Deliver Flavours of Mudgee in September	Number of stallholders and event patronage	30/06/2023	Economic Development

Strategy 3.1.2 Encourage the development of a skilled and flexible workforce to satisfy local industry and business requirements							
DELIVERY PROGRAM (2022/23 - 2025/26) OPERATIONAL PLAN (2022/23 PLAN - THE FIRST YEAR OF THE DELIVERY PROGRAM)							
ACTION	TIMEFRAME	PROJECTS/SERVICE	MEASURE	TIMEFRAME	RESPONSIBILITY		
Work with business and industry groups to identify the main skills shortage areas	30/06/2026	Encourage business leaders to provide feedback on skills issues	Feedback requested	30/06/2023	Economic Development		
Encourage workers to move to the region for employment opportunities where skills shortages exist	30/06/2026	Host Mudgee Region Jobs website for dedicated jobs in the region	Number of jobs listed	30/06/2023	Economic Development		

Goal 3.2: An attractive business and economic environment

Strategy 3.2.1 Promote the region as a great place to live, work, invest and visit						
DELIVERY PROGRAM (2022/23 - 2025/26)		OPERATIONAL PLAN (2022/23 PLAN - THE FIRST YEAR OF THE DELIVERY PROGRAM)				
ACTION	TIMEFRAME	PROJECTS/SERVICE	MEASURE	TIMEFRAME	RESPONSIBILITY	
Provide brand leadership, market the region's competitive advantages and investment opportunities	30/06/2026	Conduct 2-3 marketing activities, conferences or events where the region can be promoted	Number of activities conducted	30/06/2023	Economic Development	

Strategy 3.2.2 Provide leadership on economic development initiatives and identify resources and infrastructure required to drive investment and economic growth in the region

DELIVERY PROGRAM (2022/23 - 2025/26)		OPERATIONAL PLAN (2022/23 PLAN - THE FIRST YEAR OF THE DELIVERY PROGRAM)			
ACTION	TIMEFRAME	PROJECTS/SERVICE	MEASURE	TIMEFRAME	RESPONSIBILITY
Promote the development of infrastructure at the Mudgee Airport as an opportunity for business expansion in the aviation industry	30/06/2026	Implement airport development strategy and promotional opportunities in the future	Strategy updated	30/06/2023	Economic Development
Lobby State and Federal Government on infrastructure needs of local businesses including transport and communications linkages	30/06/2026	Lobby government agencies and departments on the provision of infrastructure to meet community needs		30/06/2023	Executive

Strategy 3.2.3 Support the expansion of essential infrastructure and services to match business and industry developments in the region							
DELIVERY PROGRAM (2022/23 - 2025/26)	25/26) OPERATIONAL PLAN (2022/23 PLAN - THE FIRST YEAR OF THE DELIVERY PROGRAM)						
ACTION	TIMEFRAME	PROJECTS/SERVICE	MEASURE	TIMEFRAME	RESPONSIBILITY		
Lobby State and Federal Government for expanded health and education services	30/06/2026	Lobby government agencies and departments on the provision of services to meet community needs	Issues documented and directed to relevant government agency	30/06/2023	Executive		

Goal 3.3: A range of rewarding and fulfilling career opportunities to attract and retain residents

Strategy 3.3.1 Support projects that create new jobs in the region and help to build a diverse and multi-skilled workforce								
DELIVERY PROGRAM (2022/23 - 2025/26)		OPERATIONAL PLAN (2022/23 PLAN - THE FIRST YEAR OF THE DELIVERY PROGRAM)						
ACTION	TIMEFRAME	PROJECTS/SERVICE	MEASURE	TIMEFRAME	RESPONSIBILITY			
Work with lead agencies for employment to identify trends and discuss issues impacting employment	30/06/2026	Work with major employers to identify trends and develop strategies to create employment opportunities across the region	Demonstrate contacts and activity	30/06/2023	Economic Development			
Strategy 3.3.2 Build strong linkages with institutions providing education, training and employment pathways in the region								
<u> </u>	vith institution							
Strategy 3.3.2 Build strong linkages w	vith institution	ns providing education, training and employm OPERATIONAL PLAN (2022/23 PLAN - THE FIRST YEAR						
DELIVERY PROGRAM (2022/23 - 2025/26)	vith institution				RESPONSIBILITY			
DELIVERY PROGRAM (2022/23 - 2025/26)		OPERATIONAL PLAN (2022/23 PLAN - THE FIRST YEAR	OF THE DELIVERY PRO	GRAM)	RESPONSIBILITY Economic Development			



Goal 4.1: High quality road network that is safe and efficient

Strategy 4.1.1 Provide tr	affic management solution	ons that promote safe	er local roads and m	ninimise traffic congestion
37				

DELIVERY PROGRAM (2022/23 - 2025/26)		OPERATIONAL PLAN (2022/23 PLAN - THE FIRST YEAR OF THE DELIVERY PROGRAM)			
ACTION	TIMEFRAME	PROJECTS/SERVICE	MEASURE	TIMEFRAME	RESPONSIBILITY
Work with theTransport for NSW to improve road safety	30/06/2026	Liaise with Transport for NSW on road safety matters	Regular meetings held	30/06/2023	Roads
Regulate effective and appropriate user	30/06/2026	Provide local assessments to the National Heavy Vehicle Regulator as required	Assessments completed	30/06/2023	Roads
activities on the road network	30/00/2020	Review speed limits and traffic management	Regular meetings held	30/06/2023	Roads
Participate in relevant regional transport committees and working parties	30/06/2026	Facilitate the Local Traffic Committee	Regular meetings held	30/06/2023	Development Engineering

Strategy 4.1.2 Provide a roads network that balances asset conditions with available resources and community needs

DELIVERY PROGRAM (2022/23 - 2025/26)		OPERATIONAL PLAN (2022/23 PLAN - THE FIRST YEAR	OF THE DELIVERY PRO	GRAM)	
ACTION	TIMEFRAME	PROJECTS/SERVICE	MEASURE	TIMEFRAME	RESPONSIBILITY
Review the Roads Asset Management Plan	30/06/2026	Update data for Asset Management Plans in line with Fair Value reporting requirements	AMP reviewed on schedule	30/06/2023	Roads
		Manage State Roads in accordance with Transport for NSW contracts	Works identified and completed	30/06/2023	Roads
		Ongoing maintenance and upgrades of Regional Roads network	Works completed on schedule and on budget	30/06/2023	Roads
Implement the works program in		Maintain local road network in accordance with established levels of service	Works completed in accordance with agreed service levels	30/06/2023	Roads
accordance with the Roads Asset Management Plan	30/06/2026	Upgrade, renewal and extension of local roads in accordance with Capital Works Program	Works completed on schedule and on budget	30/06/2023	Roads
		Upgrade and renewal of local bridges in accordance with Capital Works Program	Works completed on schedule and on budget	30/06/2023	Roads
		Implementation of the Ulan Road Strategy	Work completed in accordance with Program	30/06/2023	Roads

Pursue additional funding for upgrading of	20/00/2020	Lobby for additional funding for roads	Additional funding received	30/06/2023	Executive
roads infrastructure	30/06/2026	Ensure major developers contribute to local road upgrades for the impact of additional development	Road upgrade contributions received	30/06/2023	Executive

Goal 4.2: Efficient connection of the region to major towns and cities

DELIVERY PROGRAM (2022/23 - 2025/26)		OPERATIONAL PLAN (2022/23 PLAN - THE FIRST YEAR OF THE DELIVERY PROGRAM)			
ACTION	TIMEFRAME	PROJECTS/SERVICE	MEASURE	TIMEFRAME	RESPONSIBILITY
Support the continuation of commercial	30/06/2026	Work with operator to maintain regular passenger services to and from Sydney	Services retained	30/06/2023	Executive
passenger services at Mudgee Airport	30/06/2026	Operation and maintenance of Mudgee Airport in accordance with regulatory requirements	Airport inspection standards met	30/06/2023	Economic Development
Lobby for improved highway linkages along the Great Western Highway and Bells Line	30/06/2026	Lobby for improved access to Western NSW from	Issues documented	30/06/2023	Executive

Strategy 4.2.2 Create a communication network that services the needs of residents and businesses

OPERATIONAL PLAN (2022/23 PLAN - THE FIRST YEAR OF THE DELIVERY PROGRAM)

B		01 210 111010 12 12 111 (2022) 20 1 2/11 1112 1110 1 12/		0 0 1 11 11 11 11	
ACTION	TIMEFRAME	PROJECTS/SERVICE	MEASURE	TIMEFRAME	RESPONSIBILITY
Pursue improved broadband and mobile coverage with Government and major service providers	30/06/2026	Lobby for improved internet speeds and mobile coverage throughout the region	Improved coverage	30/06/2023	Executive

Goal 4.3: An active travel network within the region

Strategy 4.3.1 Develop and enhance walking and cycling networks across the region

DELIVERY PROGRAM (2022/23 - 2025/26)		OPERATIONAL PLAN (2022/23 PLAN - THE FIRST YEAR OF THE DELIVERY PROGRAM)			
ACTION	TIMEFRAME	PROJECTS/SERVICE	MEASURE	TIMEFRAME	RESPONSIBILITY
Implement the Pedestrian Access Mobility		Upgrade and renewal of footpaths and cycleways in accordance with Capital Works Program	Works completed on schedule and on budget	30/06/2023	Roads
Plan	30/06/2026	Maintain existing footpath and cycleway network in accordance with established levels of service	Network maintained in accordance with agreed service levels	30/06/2023	Roads

Strategy 4.3.2 Support viable public transport options across the region								
DELIVERY PROGRAM (2022/23 - 2025/26)		OPERATIONAL PLAN (2022/23 PLAN - THE FIRST YEAR OF THE DELIVERY PROGRAM)						
ACTION	TIMEFRAME	PROJECTS/SERVICE	MEASURE	TIMEFRAME	RESPONSIBILITY			
Work with Transport for NSW to develop viable public transport options	30/06/2026	Engage with Transport for NSW to understand opportunities and demand for public transport in the region	Demonstrate contacts and activity	30/06/2023	Economic Development			



Goal 5.1: Strong civic leadership

Strategy 5.1.1 Provide clear strategic direction through the Community Plan, Delivery Program and Operational Plan								
DELIVERY PROGRAM (2022/23 - 2025/26)		OPERATIONAL PLAN (2022/23 PLAN - THE FIRST YEA	OPERATIONAL PLAN (2022/23 PLAN - THE FIRST YEAR OF THE DELIVERY PROGRAM)					
ACTION	TIMEFRAME	PROJECTS/SERVICE	MEASURE	TIMEFRAME	RESPONSIBILITY			
Ensure actions of the Operational Plan and		Successful delivery of Operational Plan	Works completed on schedule and on budget	30/06/2023	Executive			
Delivery Program are completed on time, on budget and meets performance criteria	30/06/2026	Six monthly progress reporting against Delivery Program and comprehensive Quarterly Budget Reviews against Operational Plan	Progress reports provided within 2 months of period end	30/06/2023	Executive			

ELIVERY PROGRAM (2022/23 - 2025/26)		OPERATIONAL PLAN (2022/23 PLAN - THE FIRST YEAR	OF THE DELIVERY PRO	GRAM)	
CTION	IMEFRAME	PROJECTS/SERVICE	MEASURE	TIMEFRAME	RESPONSIBILITY
Ingoing review and enhancement of	30/06/2026	Continue to hold "Open Day" prior to Council Meetings	Open Day forum held prior to commencement of Council meeting	30/06/2023	Governance
overnance framework		Webcast of Council Meetings	Number of online views of Council Meetings	30/06/2023	Governance
		Promotion of upcoming Council meetings	Promoted in Council Communications	30/06/2023	Governance
rovide a compliance and enforcement amework which supports consistency and ansparency in decision making	30/06/2026	Ensure effective compliance monitoring, investigation and enforcement activities in accordance with relevant legislation and policies	Framework delivered and reviewed annually	30/06/2023	Governance
rovide professional development pportunities to support elected members in ulfilling their obligations as Councillors	30/06/2026	Provide access to professional development programs for elected members	Number of Councillor training sessions	30/06/2023	Governance
old awareness sessions for potential andidates in the six months leading up to ach Council election and ensure formation packages are available	30/06/2026	Develop program for candidate awareness sessions (next election due in 2024, or in case of by-election)	Program delivered	30/06/2023	Governance

Strategy 5.1.3 Provide strong representation for the community at Regional, State and Federal levels

DELIVERY PROGRAM (2022/23 - 2025/26)

OPERATIONAL PLAN (2022/23 PLAN - THE FIRST YEAR OF THE DELIVERY PROGRAM)

ACTION	TIMEFRAME	PROJECTS/SERVICE	MEASURE		RESPONSIBILITY
Continue to lobby State and Federal Government on all matters that are of relevance the region		WILLISTELS OU LEIEVALL ISSUES	Regular meetings with Local MPs		
	30/06/2026	Strengthen relationships with local State and Federal members	Regular meetings with Local MPs	30/06/2023	Executive
		Engage with Regional Directors of State Government agencies	Regular meetings held	30/06/2023	Executive

Goal 5.2: Good communications and engagement

Strategy 5.2.1 Improve communication	ns between	Council and the community and create aware	eness of Council's ro	les and res	ponsibilities
DELIVERY PROGRAM (2022/23 - 2025/26) OPERATIONAL PLAN (2022/23 PLAN - THE FIRST YEAR OF THE DELIVERY PROGRAM)					
ACTION	TIMEFRAME	PROJECTS/SERVICE	MEASURE	TIMEFRAME	RESPONSIBILITY
Publish monthly editions of Community News	30/06/2026	Community News distributed monthly to every household in the region	Monthly publications	30/06/2023	Economic Development
Provide an up to date and functional website	30/06/2026	Ensure website content is kept up to date and relevant	Usage and engagement numbers	30/06/2023	Economic Development
Regularly report to the community in a variety of interesting ways	30/06/2026	Utilisation of all media avenues including social media, radio and television to communicate Council initiatives	Number of communications issued	30/06/2023	Economic Development
Operate and maintain a community works request system that provides timely and	30/06/2026	Maintain Works Request System and produce regular reporting on response times	Works requests assessed within 14 days	30/06/2023	Customer Service
accurate information and responses		Promote use of works request system for community to submit works requests	Promotion in Council Communications	30/06/2023	Customer Service
Educate the community on Council's roles and responsibilities	30/06/2026	Provide access to Council's corporate documents through the website and Administration Centres	Positive survey feedback	30/06/2023	Customer Service
Ctrotogy F 2.2 Encourage community	vacasa and	participation in Council decision making			
	access and	participation in Council decision making			
DELIVERY PROGRAM (2022/23 - 2025/26)		OPERATIONAL PLAN (2022/23 PLAN - THE FIRST YEAR	OF THE DELIVERY PRO	GRAM)	
ACTION	TIMEFRAME	PROJECTS/SERVICE	MEASURE	TIMEFRAME	RESPONSIBILITY
Seek feedback on policy development and	30/06/2026	Ensure policies, strategies and proposals impacting the community are placed on exhibition for public comment	Items on public exhibition	30/06/2023	Executive
ocal issues		Utilise a range of formal and informal engagement tools to seek community feedback on a broad range of issues	Community response rates	30/06/2023	Economic Development

Provide opportunities and make it easy for		Encourage attendance at Council Meetings in person and via webcast	Number of Open Day attendees and webcast views	30/06/2023	Governance
the community to participate in and influence decision making	30/06/2026	Investigate and consult with the community on high	Demonstrate consultation	30/06/2023	Economic Development
		priority projects to inform Council's strategic plans	consultation		

Goal 5.3: An effective and efficient organisation

Strategy 5.3.1 Pursue excellence in service delivery						
DELIVERY PROGRAM (2022/23 - 2025/26)		OPERATIONAL PLAN (2022/23 PLAN - THE FIRST YEAR	R OF THE DELIVERY PRO	GRAM)		
ACTION	TIMEFRAME	PROJECTS/SERVICE	MEASURE	TIMEFRAME	RESPONSIBILITY	
Benchmark Council's service delivery		Participate in NSW LGPA, LGNSW, JO and other industry body surveys and benchmarking exercises	Participation in industry benchmarking activities	30/06/2023	Executive	
against relevant organisations		Desktop analysis of annual financial results against other NSW councils	Analysis undertaken	30/06/2023	Finance	
		Report on OLG group comparative data	Report prepared	30/06/2023	Finance	
Monitor community expectations regarding	30/06/2026	Engage with the community on desired levels of service across Council functions	Engagement activities conducted	30/06/2023	Executive	
service delivery		Develop an internal service review framework	Framework developed	30/06/2023	People & Performance	
	30/06/2026	Reply to all correspondence within 14 days	100% response rate within 14 days	30/06/2023	Customer Service	
		Deliver an efficient, accurate and professional counter and call centre service	Feedback on customer service levels	30/06/2023	Customer Service	
Provide a responsive customer service function		Review Service Level Agreements between Customer Service and relevant departments to ensure consistent and professional services are delivered	Service Level Agreements reviewed annually	30/06/2023	Customer Service	
		Ensure knowledge management system is maintained with current information and staff are adequately trained	Number of searches by staff	30/06/2023	Customer Service	

Strategy 5.3.2 Provide a positive and supporting working environment for employees								
DELIVERY PROGRAM (2022/23 - 2025/26)		OPERATIONAL PLAN (2022/23 PLAN - THE FIRST YEAR OF THE DELIVERY PROGRAM)						
ACTION TI	IMEFRAME	PROJECTS/SERVICE	MEASURE	TIMEFRAME	RESPONSIBILITY			

Attract, retain and develop a skilled workforce	30/06/2026	Develop a Learning and Development Program targeted towards achievement of Delivery Program and areas of risk identified in Workforce Strategy	Training program delivered	30/06/2023	People & Performance
		Ensure all employees have clearly articulated accountabilities against which they will be assessed annually	All employees have a Position Description that sets out accountabilities	30/06/2023	People & Performance
	30/06/2026	Establish a culture of workplace safety which includes daily pre-start meetings for outdoor staff and monthly Safety Toolbox Talks	Daily pre-start meetings and monthly Safety Toolbox Talks completed	30/06/2023	People & Performance
Provide a safe, healthy and non- discriminatory working environment		Align workplace behaviour with core values of Respect, Integrity and Recognition	Core values included and reinforced in all areas of employment	30/06/2023	People & Performance
		Implement and embed a WHS Management System that reflects ISO45001 requirements	WHSMS Audit Corrective Action Plan implemented	30/06/2023	People & Performance
		Implement and review the Equal Employment Opportunity Management Plan	EEO Management Action Plan completed	30/06/2023	People & Performance

Strategy 5.3.3 Prudently manage risks associated with all Council activities							
DELIVERY PROGRAM (2022/23 - 2025/26)		OPERATIONAL PLAN (2022/23 PLAN - THE FIRST YEAR	OPERATIONAL PLAN (2022/23 PLAN - THE FIRST YEAR OF THE DELIVERY PROGRAM)				
ACTION	TIMEFRAME	PROJECTS/SERVICE	MEASURE	TIMEFRAME	RESPONSIBILITY		
		Provide up to date policy register	Register updated	30/06/2023	Governance		
Monitor and review Council's policies and strategies	30/06/2026	Identify and resolve existing policy gaps	Areas of risk identified and policies formulated	30/06/2023	Governance		
		Education program to ensure staff understand policy requirements	Increased awareness of Council policy requirements	30/06/2023	Governance		
		Review and update risk registers annually	Risk registers reviewed	30/06/2023	People & Performance		
Monitor and review Council's risks	30/06/2026	Provide an effective Legislative Compliance Framework	Framework delivered and reviewed annually	30/06/2023	Governance		
		Develop a Fraud Control Framework	Framework delivered and reviewed annually	30/06/2023	Finance		
		Page 22 of 24					

		Update Long Term Financial Plan	LTFP updated after each QBR	30/06/2023	Finance
		Monthly reporting against budget and schedule for major works programs/strategic projects	End of month reports prepared	30/06/2023	Finance
		Comprehensive Quarterly Budget Review reporting	QBRs completed within two months of period end	30/06/2023	Finance
Provide long term financial sustainability	30/06/2026	Review Council's rating structure to identify opportunities to raise additional revenue and options to offset revenue loss	Review completed	30/06/2023	Revenue & Property
through sound financial management	30/00/2020	Identify opportunities to increase revenue from property related investments	Demonstrate opportunities and activity	30/06/2023	Revenue & Property
		Integration of long term impacts on financial sustainability indicators incorporated into Council decision making process	Council reports consistently consider impact on LTFP	30/06/2023	Finance
		Examine opportunities to raise additional revenue	Demonstrate opportunities and activity	30/06/2023	Finance
Comply with relevant accounting standards,		To achieve a high standard of financial management	Unqualified annual audit report	30/06/2023	Finance
taxation legislation and other financial reporting obligations	30/06/2026	All rating, taxation, statutory, and grant reporting obligations satisfied in an accurate and timely manner	Returns submitted accurately and on time	30/06/2023	Finance

Strategy 5.3.4 Pursue efficiencies and ongoing business improvement							
DELIVERY PROGRAM (2022/23 - 2025/26)		OPERATIONAL PLAN (2022/23 PLAN - THE FIRST YEAR OF THE DELIVERY PROGRAM)					
ACTION	TIMEFRAME	PROJECTS/SERVICE	MEASURE	TIMEFRAME	RESPONSIBILITY		
		Conduct quarterly Council Staff Updates across all work sites	Quarterly meetings held	30/06/2023	Executive		
		Develop a Business Improvement Framework	Framework delivered and reviewed annually	30/06/2023	People & Performance		
	Provide effective Workshop services for Council fleet	requirements	30/06/2023	Procurement and Fleet			
Provide effective and efficient internal support functions	30/06/2026	Effective capture and management of corporate records	Compliance with State Records Act	30/06/2023	Customer Service		

		Develop a Procurement and Contract Management Framework to meet best practice requirements and ensure continuous improvement	Framework delivered and reviewed annually	30/06/2023	Procurement
		Provide Procurement and Contract Management tools for staff and contractors to ensure decisions are fair and transparent, compliance is maintained and value for money is achieved	Tools provided	30/06/2023	Procurement
		Ongoing investment in Council's network to increase speed, availability and reliability	Resources allocated	30/06/2023	Information Communication & Technology
Enhance the information systems that support delivery of Council activities	30/06/2026	Continued investment in information systems to delivery productivity enhancements	Increased productivity	30/06/2023	Information Communication & Technology
		Implementation of mobility solutions for integrated asset management	Mobility solutions implemented	30/06/2023	Operations
		Ongoing improvements to asset data and asset system capabilities	Improvement in reliability rating of asset data	30/06/2023	Finance
Ensure strategic and asset management		Integrate long term asset management considerations into Council decision making process	Council reports consistently consider impact on Asset Management	30/06/2023	Finance
plans are underpinned by sound financial strategies	30/06/2026	Improved integration of Asset Management Plans and Long Term Financial Plan	Clear linkages between LTFP and AMPs	30/06/2023	Finance
		Review depreciation methodology and process	Review completed	30/06/2023	Finance
		Consider the full life cycle costs associated with the investment in new assets, with a focus on capital investment and existing assets	Sound business cases for investment	30/06/2023	Finance

www.midwestern.nsw.gov.au

