## Item 7: Office of the General Manager

## 7.1 MRT Quarterly Report: October - December 2020

REPORT BY THE GENERAL MANAGER TO 17 MARCH 2021 ORDINARY MEETING GOV400088, F0770077

#### RECOMMENDATION

That Council receive the report by the General Manager on the MRT Quarterly Report October to December 2020.

## Executive summary

As per the funding and performance agreement entered into in July 2017 between Mudgee Regional Tourism (MRT) and Council, MRT is required to report quarterly to Council on their performance.

## Disclosure of Interest

Nil. Detailed report

The MRT report for the second quarter of the 19/20 financial year has been delivered to Council in accordance with the funding and performance agreement. The report is attached for Council's consideration.

## **Community Plan implications**

Theme	Building a Strong Local Economy
Goal	An attractive business and economic environment
Strategy	Promote the Region as a great place to live, work, invest and visit

## Strategic implications

#### **Council Strategies**

A key strategy in the Mid-Western Region Community Plan is to promote the Region as a great place to live, work, invest and visit. This strategy recognises the important role that tourism plays in building a strong local economy.

Council has a contract with MRT for the supply of tourism services within the Mid-Western Local Government Area. The term of this contract is for four years ending on 30 June 2021. Under this contract, MRT must provide quarterly reports to Council.

**Council Policies** Not applicable.

**Legislation** Not applicable.

## **Financial implications**

This report is for information purposes only, as per Council's contractual arrangement with MRT. There are no additional financial implications.

**Associated Risks** 

This report is for information purposes only, as per Council's contractual arrangement with MRT.

#### BRAD CAM GENERAL MANAGER

3 March 2021

Attachments: 1. MWRC Quarterly Report Q2 2020-21.

APPROVED FOR SUBMISSION:

BRAD CAM GENERAL MANAGER

# MID-WESTERN REGIONAL COUNCIL

prepared for

2020–21 Quarterly Report Q2: Oct to Dec 2020



#### PURPOSE

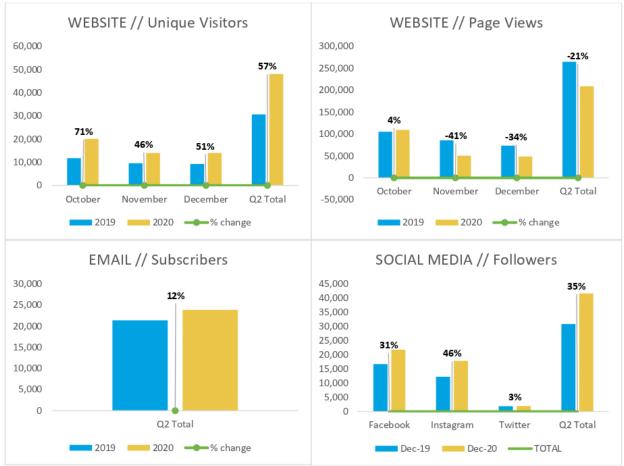
Mudgee Region Tourism (MRT) tables this report to the Mid-Western Regional Council (MWRC) as a requirement of the contract between MWRC and MRT 2017-22, an agreement subject to the following key performance indicators and as referenced in Appendix 1 of the Contract.

#### **BOARD + EXECUTIVE TEAM**

- · Prepared MRT 2019-20 Annual Report, distributed to partners and MWRC
- Cancelled 2020 MRT AGM due to COVID19 in accordance with Fair Trading conditional allowance to take 2019-20 financials to 2021 AGM
- Continued work with MWRC to develop retail and back office fit-out plans for new MRT premises at 90 Market Street (anticipated relocation Jul/Aug 2021)
- Finalised Governance Audit quote process, engaged VUCA to conduct Governance Audit early 2021
- MWRC/MRT contract amendments finalised

#### **GRANTS + FUNDING**

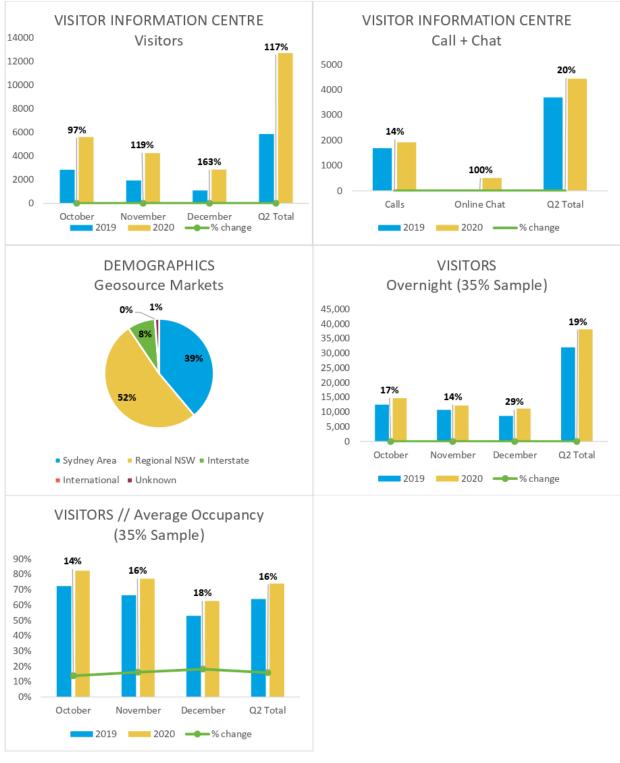
Destination Network Country + Outback (DNCO) Regional Tourism Bushfire Recovery (RTBR) Grant // successful
application for \$20K + GST. Engaged Brightworks to develop vox pop video content to promote series of
events/experiences across the region in Gulgong, Rylstone, Kandos and Mudgee.



#### DESTINATION MARKETING

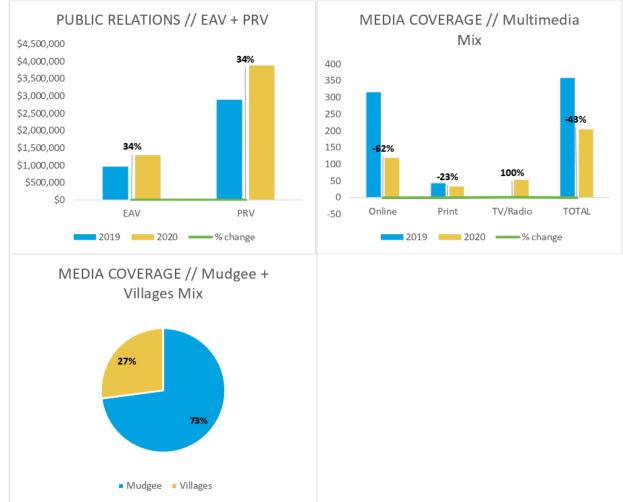
- Launched new destination website October 2020. Unique website visitation up (57%). Page views down (21%) due to an easier navigation platform on the new site, home page scroll function and streamlined customer usability
  (reducing time spent searching for information on multiple pages)
- Due to COVID19, MRT did not attend any promotional events or trade shows
- EDM campaign to subscribers monthly, including MWRC Councillors
- 21,845 magazines + 10,840 maps distributed (in and outside of region)
- Feel the Love Campaign on hold due to continued strong demand
- MRT promotional activations via strategic public relations and communications plan, media outreach and hosting, EDM campaign, social media strategy and print collateral distribution

MRT October to December 2020 Quarterly Report



#### VISITOR STATISTICS

- VIC visitors up (117%), call + online chat (with chat introduced mid-2020) up 20%
- Regional NSW strongest geo-source market (52%) followed by Sydney Region (39%)
- Overnight visitors up (19%)
- Average occupancy up (16%), Q2 average occupancy 74%

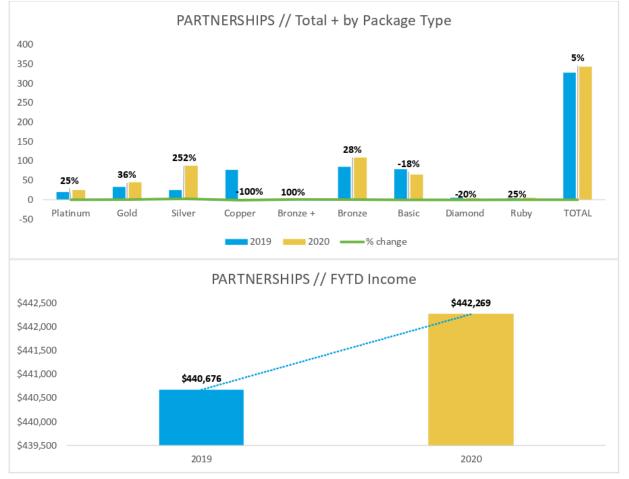


#### PUBLIC RELATIONS // MEDIA COVERAGE

For access to media coverage/articles, click here to access our digital press room.

- High value media coverage in Q2 with both Estimated Advertising Value (EAV) and Public Relations Value (PRV) up (34%)
- Total articles down (43%), however stronger engagement noted with EAV and PRV results much higher than same time previous year (note: 2019 results included major investment by Wotif.com for Snag Festival promotion)
- 27% of media coverage included reference to villages outside of Mudgee, exceeding target of 15%

#### PARTNERSHIPS



- Total partnership packages up (5%)
- Partnership income up slightly (note: FY21 reduced partnership package fees to support the local industry during COVID19 crisis)
- Note: Copper packages were not offered in FY21 and Bronze Plus packages were introduced

#### 2020-25 DESTINATION MANAGEMENT PLAN GOALS + ACTIVITY

Goal	Measurable Objectives (over the period 2020 to 2025)	Progress or action taken to date
A. Leverage existing visitor markets to encourage increased length of stay and yield	Increase the visitor economy spend by 20% or 200,000 visitor nights	19% increase in overnight visitation to date
<b>B.</b> Encourage greater regional disbursal to share the benefits of tourism across the entire Mudgee Region	Increase in participation in events and tickets sales at museums and attractions by 10% in centres such as Gulgong, Kandos and Rylstone	Due to COVID19, event and attraction ticket sales were down in 2020 (93%). With restrictions easing (and bushfires not impacting visitation in 2020 compared to 2019), Dec 2020 ticket sales were up (727%) - primarily due to increased promotion and interest in a Gulgong NYE event and Kayaking Tours in Rylstone/Ganguddy
<b>C.</b> Strengthen the appeal of the region year-round to contribute to the viability of local businesses and to support vibrant communities	Increase in positive sentiment achieved as measured by an analysis of social media and online media sentiment	Due to COVID19, a sentiment report was not completed in 2020. A sentiment report is planned for 2021. Aiming to increase positive sentiment from 2019 baseline NPS (Net Promoter Score) of 50. Note: Mudgee Region's NPS rating in 2019 was already significantly higher than competitors (Orange Region = 40, Margaret River = 38, Hunter Valley = 29, Shoalhaven = 25, Southern Highlands = 23).
	Increase in digital content delivered for multichannel distribution relating to low and shoulder seasons	8 new event vox pop videos created by MRT, funded by successful grant application (DNCO RTBR) promoting Cementa in Kandos, Southern Cross Kayaking in Rylstone/Ganguddy, Mudgee Farmers Markets in Mudgee, MudgeeQue in Mudgee, Prince of Wales Opera House in Gulgong, Food & Drink Trail in Mudgee, Henry Lawson Festival in Gulgong and Rylstone StreetFeast in Rylstone
<b>D</b> . Focus on higher-yield markets by enriching the experience offer	Increase in the number of higher- yield products, tours and experiences listed on the Australian Tourism Data Warehouse (ATDW) and on online booking platforms	MRT launched a new destination website in Oct 2020. The new platform requires Bronze members and above to be listed on ATDW so content can be managed by the business owner and pulled through automatically to visitmudgeeregion.com.au. This project increased ATDW listings significantly (180% from a base of 80). 224 local businesses are now listed on ATDW. MRT will continue to work with local industry to increase our region's digital presence
E. Enhance collaboration and partnerships to support the visitor economy	Increase partnership engagement and resulting financial contribution to MRT by 10%	5% increase in partnerships FYTD

#### FINANCIAL PERFORMANCE

#### 1. Nature of Report

- a. This is the financial report for the second quarter of the MRTI 2020–21 financial year, given to Mid-Western Regional Council (MWRC) under the reporting format as agreed under the contract executed between MWRC and MRTI.
- b. The report demonstrates the preliminary trading result for the financial quarter ended December 31<sup>st</sup>, 2020. Note: mid-year budget revisions took effect December 2020.

#### 2. Accounting Conventions

- a. The attached P&L and Balance Sheet have been prepared from the Xero General Ledger with no external intervention other than formatting.
- b. Accrual accounting is used under GAAP.

#### **Overall Result**

a. Operating Profit/Net Income \$568K, \$20K ahead of budget.

#### 3. Trading Income

Retail trading income at end Q2 \$129K, \$11K ahead of budget.

#### 4. Total Income

Overall revenue \$13K ahead of budget.

Gross Profit \$13K ahead of budget.

#### 5. Total Expenses

Total expenses under budget \$7K.

a. The organisation continues to be under financial control.

#### 6. Cash Funds

At the end of Q2 of the 2020–21 Financial Year, Cash on Hand is the primary current asset \$520K (primarily due to MWRC contract payment upfront to support deferred payment plan option for partners due to COVID-19).

#### 7. Balance Sheet

a. A balance sheet is included as part of this report.

## Consolidated - December YTD vs Budget YTD

PROFIT & LOSS	2020/2021 (YTD)	Budget	Budget Variance (\$)	Budget Variance (%)
Revenue				
Retail Sales	\$129,453	\$118,513	\$10,940	9.23%
Ticket and Booking Income	\$1,036	\$757	\$279	36.86%
Partnership Income	\$442,269	\$440,501	\$1,768	0.40%
Mid Western Regional Council	\$632,763	\$632,763	\$O	0.00%
Grants & Other Income	\$141,500	\$141,500	\$O	0.00%
Total Revenue	\$1,347,020	\$1,334,034	\$12,986	0.97%
Cost of Sales				
COGS Mudgee	\$87,183	\$87,368	-\$185	-0.21%
COGS Partnership	\$2,629	\$2,058	\$571	27.73%
COGS Ticketing	\$275	\$300	-\$25	-8.19%
Total Cost of Sales	\$90,087	\$89,726	\$361	0.40%
Gross Profit	\$1,256,933	\$1,244,308	\$12,625	1.01%
Expenses				
Bank and Professional / Consultant Fe	\$15,677	\$15,557	\$120	0.77%
Computer & IT Expenses	\$7,732	\$10,137	-\$2,405	-23.72%
Depreciation	\$8,025	\$8,231	-\$206	-2.51%
Partner Costs	\$20,111	\$17,725	\$2,386	13.46%
Operating Costs	\$25,451	\$25,446	\$5	0.02%
Regional Marketing	\$110,438	\$110,986	-\$548	-0.49%
Staff & Board Costs (not Salaries & W	\$9,858	\$10,362	-\$504	-4.86%
Staff Wages & Salaries	\$332,041	\$343,239	-\$11,198	-3.26%
Magazine and Map	\$159,216	\$153,895	\$5,321	3.46%
Total Expenses	\$688,549	\$695,578	-\$7,029	-1.01%
Operating Profit	\$568,384	\$548,730	\$19,654	3.58%
Net Income	\$568,384	\$548,730	\$19,654	3.58%

BALANCE SHEET

BALANCE SMEET	0002020		
ASSETS			
Cash & Equivalents			
Visa Debit Cards	\$1,102		
NAB 14-080-1731	\$518,751		
NAB Savings Acc	\$540		
Visa Debit Cards [11306]	\$0		
Total Cash & Equivalents	\$520,393		
Accounts Receivable			
Trade Debtors	\$2,390		
Trade Debtors Original	-\$2,195		
Total Accounts Receivable	\$196		
Inventory			
Stock On Hand Mudgee	\$18,059		
Other Current Assets			
Electronic Payment Clearing	\$0		
ING Management Account	\$7		
Float	\$200		
Undeposited Funds	-\$592		
Retail POS System Clearing Account	\$1,994		
Membership Fees Clearing Account	\$123,761		
Prepayments [13505]	\$2,928		
123Tix Ticket Sales	\$701		
Tatal Other Current Assets			
Total Other Current Assets	\$128,999		
Total Current Assets	\$128,999 \$667,647		
Total Current Assets Fixed Assets	\$667,647		
Total Current Assets Fixed Assets Accum Depn M V	\$667,647		
Total Current Assets Fixed Assets Accum Depn M V Plant & Equipment	\$667,647 -\$22,212 \$34,641		
Total Current Assets Fixed Assets Accum Depn M V Plant & Equipment Accum Dep - P&E	\$667,647 -\$22,212 \$34,641 -\$15,922	Other Non-Current Liabilities	
Total Current Assets       Fixed Assets       Accum Depn M V       Plant & Equipment       Accum Dep - P&E       Accum Dep - Intangible Assets	\$667,647 -\$22,212 \$34,641 -\$15,922 -\$43,641	Accruais	\$11,66
Total Current Assets     Fixed Assets       Fixed Assets     Acoum Depn M V       Plant & Equipment     Acoum Dep - P&E       Acoum Dep - Intangible Assets     Image: Comparison of Comparison	\$667,647 -\$22,212 \$34,641 -\$15,922	Accruals Chattel Mtg Liability(current)	\$25,20
Total Current Assets     Image: Constraint of the system       Fixed Assets     Image: Constraint of the system       Accourn Dep - P&E     Image: Constraint of the system       Accourn Dep - Intangible Assets     Image: Constraint of the system       Total Fixed Assets     Image: Constraint of the system       Investments or Other NCAs     Image: Constraint of the system	\$667,647 -\$22,212 \$34,641 -\$15,922 -\$43,641 -\$47,134	Accruals Chattel Mtg Liability(current) UnExp Int-Chattel Mtg Current	\$25,20 -\$1,53
Total Current Assets     Fixed Assets       Fixed Assets     Acoum Depn M V       Plant & Equipment     Acoum Dep - P&E       Acoum Dep - Intangible Assets     Image: Comparison of Comparison	\$667,647 -\$22,212 \$34,641 -\$15,922 -\$43,641	Accruals Chattel Mtg Liability(current) UnExp Int-Chattel Mtg Current Rounding Adj Account	\$25,20 -\$1,53 \$
Total Current Assets       Fixed Assets       Accum Depn M V       Plant & Equipment       Accum Dep - P&E       Accum Dep - Intangible Assets       Total Fixed Assets       Investments or Other NCAs       Motor Vehicle       Web update	\$667,647 -\$22,212 \$34,641 -\$15,922 -\$43,641 -\$47,134	Accruals Chattel Mtg Liability(current) UnExp Int-Chattel Mtg Current Rounding Adj Account Provision for Holiday Pay [25600]	\$25,20 -\$1,53 \$ \$34,46
Total Current Assets     Image: Constraint of the system       Fixed Assets     Image: Constraint of the system       Account Dep - P&E     Image: Constraint of the system       Account Dep - Intangible Assets     Image: Constraint of the system       Total Fixed Assets     Image: Constraint of the system       Investments or Other NCAs     Image: Constraint of the system	\$667,647 -\$22,212 \$34,641 -\$15,922 -\$43,641 -\$47,134 \$53,227	Accruals Chattel Mtg Liability(current) UnExp Int-Chattel Mtg Current Rounding Adj Account Provision for Holiday Pay [25600] Provision for LSL [25602]	\$25,20 -\$1,53 \$ \$34,46 \$19,61
Total Current Assets       Fixed Assets       Accum Depn M V       Plant & Equipment       Accum Dep - P&E       Accum Dep - Intangible Assets       Total Fixed Assets       Investments or Other NCAs       Motor Vehicle       Web update	\$667,647 -\$22,212 \$34,641 -\$15,922 -\$43,641 -\$47,134 \$53,227 \$91,836	Accruals Chattel Mtg Liability(current) UnExp Int-Chattel Mtg Current Rounding Adj Account Provision for Holiday Pay [25600] Provision for LSL [25602] 2020/2021 CC Surcharge	\$25,20 -\$1,53 \$ \$34,46 \$19,61 \$
Total Current Assets     Image: Constraint of the system       Fixed Assets     Image: Constraint of the system       Accourn Dep n M V     Image: Constraint of the system       Accourn Dep - P&E     Image: Constraint of the system       Accourn Dep - Intangible Assets     Image: Constraint of the system       Total Fixed Assets     Image: Constraint of the system       Investments or Other NCAs     Image: Constraint of the system       Web update     Image: Constraint of the system       Total Investments or Other NCAs     Image: Constraint of the system	\$667,647 -\$22,212 \$34,641 -\$15,922 -\$43,641 -\$47,134 \$53,227 \$91,836 \$145,063	Accruals Chattel Mtg Liability(current) UnExp Int-Chattel Mtg Current Rounding Adj Account Provision for Holiday Pay [25600] Provision for LSL [25602] 2020/2021 CC Surcharge Seat Advisor EFT	\$25,20 -\$1,53 \$ \$34,46 \$19,61 \$ -\$24
Total Current Assets     Image: Constraint of the system       Fixed Assets     Image: Constraint of the system       Accound Dep - MV     Image: Constraint of the system       Accound Dep - P&E     Image: Constraint of the system       Accound Dep - Intangible Assets     Image: Constraint of the system       Total Fixed Assets     Image: Constraint of the system       Investments or Other NCAs     Image: Constraint of the system       Web update     Image: Constraint of the system       Total Investments or Other NCAs     Image: Constraint of the system       Total Non-Current Assets     Image: Constraint of the system	\$667,647 -\$22,212 \$34,641 -\$15,922 -\$43,641 -\$47,134 \$53,227 \$91,836 \$145,063 \$97,929	Accruals Chattel Mtg Liability(current) UnExp Int-Chattel Mtg Current Rounding Adj Account Provision for Holiday Pay [25600] Provision for LSL [25602] 2020/2021 CC Surcharge Seat Advisor EFT Countrylink Tickets	\$25,20 -\$1,53 \$ \$34,46 \$19,61 \$ \$19,61 \$ \$24 \$39
Total Current Assets     Image: Constraint of the system       Fixed Assets     Image: Constraint of the system       Accoum Dep - MV     Image: Constraint of the system       Accoum Dep - P&E     Image: Constraint of the system       Accoum Dep - Intangible Assets     Image: Constraint of the system       Total Fixed Assets     Image: Constraint of the system       Investments or Other NCAs     Image: Constraint of the system       Web update     Image: Constraint of the system       Total Investments or Other NCAs     Image: Constraint of the system       Total Non-Current Assets     Image: Constraint of the system       Total Assets     Image: Constraint of the system       LIABILITIES     Image: Constraint of the system	\$667,647 -\$22,212 \$34,641 -\$15,922 -\$43,641 -\$47,134 \$53,227 \$91,836 \$145,063 \$97,929	Accruals         Chattel Mtg Liability(current)         UnExp Int-Chattel Mtg Current         Rounding Adj Account         Provision for Holiday Pay [25600]         Provision for LSL [25602]         2020/2021 CC Surcharge         Seat Advisor EFT         Countrylink Tickets         Total Other Non-Current Liabilities	\$25,20 -\$1,53 \$34,46 \$19,61 \$ -\$24 \$39 \$89,57
Total Current Assets     Image: Constraint of the system       Fixed Assets     Image: Constraint of the system       Accound Dep - MV     Image: Constraint of the system       Accound Dep - P&E     Image: Constraint of the system       Accound Dep - Intangible Assets     Image: Constraint of the system       Total Fixed Assets     Image: Constraint of the system       Investments or Other NCAs     Image: Constraint of the system       Web update     Image: Constraint of the system       Total Investments or Other NCAs     Image: Constraint of the system       Total Non-Current Assets     Image: Constraint of the system	\$667,647 -\$22,212 \$34,641 -\$15,922 -\$43,641 -\$47,134 \$53,227 \$91,836 \$145,063 \$97,929 \$765,576	Accruals       Image: Chattel Mtg Liability(current)         UnExp Int-Chattel Mtg Current       Image: Chattel Mtg Current         Rounding Adj Account       Image: Chattel Mtg Current         Provision for Holiday Pay [25600]       Image: Chattel Mtg Current         Provision for LSL [25602]       Image: Chattel Mtg Current         2020/2021 CC Surcharge       Image: Countrylink Tickets         Countrylink Tickets       Image: Countrylink Tickets         Total Other Non-Current Liabilities       Image: Countrylink Tickets	\$25,20 -\$1,53 \$34,46 \$19,61 \$ \$39 \$39 \$89,57 \$89,57
Total Current Assets     Image: Constraint of the system       Fixed Assets     Image: Constraint of the system       Accum Dep n M V     Image: Constraint of the system       Plant & Equipment     Image: Constraint of the system       Accum Dep - P&E     Image: Constraint of the system       Accum Dep - Intangible Assets     Image: Constraint of the system       Total Fixed Assets     Image: Constraint of the system       Motor Vehicle     Image: Constraint of the system       Web update     Image: Constraint of the system       Total Investments or Other NCAs     Image: Constraint of the system       Total Non-Current Assets     Image: Constraint of the system       Total Assets     Image: Constraint of the system       LIABILITIES     Accounts Payable	\$667,647 -\$22,212 \$34,641 -\$15,922 -\$43,641 -\$47,134 \$53,227 \$91,836 \$145,063 \$97,929	Accruals       Image: Chattel Mtg Liability(current)         UnExp Int-Chattel Mtg Current       Image: Chattel Mtg Current         Rounding Adj Account       Image: Chattel Mtg Current         Provision for Holiday Pay [25600]       Image: Chattel Mtg Current         Provision for LSL [25602]       Image: Chattel Mtg Current         2020/2021 CC Surcharge       Image: Countrylink Tickets         Total Other Non-Current Liabilities       Image: Countrylink Tickets         Total Non-Current Liabilities       Image: Countrylink Tickets         Total Uiabilities       Image: Countrylink Tickets	\$25,20 -\$1,53 \$34,46 \$19,61 \$ -\$24 \$39 \$89,57
Total Current Assets       Image: Constraint of the sector o	\$667,647 -\$22,212 \$34,641 -\$15,922 -\$43,641 -\$47,134 \$53,227 \$91,836 \$145,063 \$97,929 \$765,576 \$22,883	Accruals       Image: Chattel Mtg Liability(current)         UnExp Int-Chattel Mtg Current       Image: Chattel Mtg Current         Rounding Adj Account       Image: Chattel Mtg Current         Provision for Holiday Pay [25600]       Image: Chattel Mtg Current         Provision for LSL [25602]       Image: Chattel Mtg Current         2020/2021 CC Surcharge       Image: Countrylink Tickets         Total Other Non-Current Liabilities       Image: Countrylink Tickets         Total Non-Current Liabilities       Image: Countrylink Tickets         Total Liabilities       Image: Countrylink Tickets         EQUITY       Image: Countrylink Tickets	\$25,20 -\$1,53 \$34,46 \$19,61 \$ \$39 \$39 \$89,57 \$89,57
Total Current Assets       Image: Constraint of the sector o	\$667,647 -\$22,212 \$34,641 -\$15,922 -\$43,641 -\$47,134 \$53,227 \$91,836 \$145,063 \$97,929 \$765,576	Accruals       Image: Chattel Mtg Liability(current)         UnExp Int-Chattel Mtg Current       Image: Chattel Mtg Current         Rounding Adj Account       Image: Chattel Mtg Current         Provision for Holiday Pay [25600]       Image: Chattel Mtg Current         Provision for LSL [25602]       Image: Chattel Mtg Current         2020/2021 CC Surcharge       Image: Countrylink Tickets         Total Other Non-Current Liabilities       Image: Chattel Mtg Current         Total Non-Current Liabilities       Image: Chattel Mtg Current         Total Liabilities       Image: Chattel Mtg Current         EQUITY       Image: Chattel Current         Retained Earnings       Image: Chattel Current	\$25,20 -\$1,53 \$ \$34,46 \$19,61 \$ -\$24 \$39 \$89,57 \$89,57 \$136,19
Total Current Assets       Image: Constraint of the system         Fixed Assets       Image: Constraint of the system         Accoum Dep n M V       Image: Constraint of the system         Plant & Equipment       Image: Constraint of the system         Accoum Dep - P&E       Image: Constraint of the system         Accoum Dep - Intangible Assets       Image: Constraint of the system         Total Fixed Assets       Image: Constraint of the system         Motor Vehicle       Image: Constraint of the system         Web update       Image: Constraint of the system         Total Non-Current Assets       Image: Constraint of the system         Total Assets       Image: Constraint of the system         LIABILITIES       Accounts Payable         Trade Creditors       Image: Constraint of the system         Tax Liability       PAYG Withholding Tax         Other Current Liabilities       Image: Constraint of the system	\$667,647 -\$22,212 \$34,641 -\$15,922 -\$43,641 -\$47,134 \$53,227 \$91,836 \$145,063 \$97,929 \$765,576 \$22,883 \$10,022	Accruals       Image: Chattel Mtg Liability(current)         UnExp Int-Chattel Mtg Current       Image: Chattel Mtg Current         Rounding Adj Account       Image: Chattel Mtg Current         Provision for Holiday Pay [25600]       Image: Chattel Mtg Current         Provision for LSL [25602]       Image: Chattel Mtg Current         2020/2021 CC Surcharge       Image: Countrylink Tickets         Countrylink Tickets       Image: Countrylink Tickets         Total Other Non-Current Liabilities       Image: Countrylink Tickets         Total Uabilities       Image: Countrylink Tickets         Total Uabilities       Image: Countrylink Tickets         Retained Earnings       Image: Countrylink Tickets         Retained Earnings       Image: Countrylink Tickets	\$25,20 -\$1,53 \$ \$34,46 \$19,61 \$ -\$24 \$39 \$89,57 \$89,57 \$136,19
Total Current Assets       Image: Constant of the sector of	\$667,647 -\$22,212 \$34,641 -\$15,922 -\$43,641 -\$47,134 \$53,227 \$91,836 \$145,063 \$97,929 \$765,576 \$22,883 \$10,022 \$8,898	Accruals       Image: Chattel Mtg Liability(current)         UnExp Int-Chattel Mtg Current       Image: Chattel Mtg Current         Rounding Adj Account       Image: Chattel Mtg Current         Provision for Holiday Pay [25600]       Image: Chattel Mtg Current         Provision for LSL [25602]       Image: Chattel Mtg Current         2020/2021 CC Surcharge       Image: Countrylink Tickets         Total Other Non-Current Liabilities       Image: Current Liabilities         Total Uabilities       Image: Current Curren	\$25,20 -\$1,53 \$34,46 \$19,61 \$ -\$24 \$39 \$89,57 \$89,57 \$136,19 \$60,99
Total Current Assets       Image: Constraint of the system         Fixed Assets       Image: Constraint of the system         Accoum Dep n M V       Image: Constraint of the system         Plant & Equipment       Image: Constraint of the system         Accoum Dep - P&E       Image: Constraint of the system         Accoum Dep - Intangible Assets       Image: Constraint of the system         Total Fixed Assets       Image: Constraint of the system         Motor Vehicle       Image: Constraint of the system         Web update       Image: Constraint of the system         Total Non-Current Assets       Image: Constraint of the system         Total Assets       Image: Constraint of the system         LIABILITIES       Accounts Payable         Trade Creditors       Image: Constraint of the system         Tax Liability       PAYG Withholding Tax         Other Current Liabilities       Image: Constraint of the system	\$667,647 -\$22,212 \$34,641 -\$15,922 -\$43,641 -\$47,134 \$53,227 \$91,836 \$145,063 \$97,929 \$765,576 \$22,883 \$10,022	Accruals       Image: Chattel Mtg Liability(current)         UnExp Int-Chattel Mtg Current       Image: Chattel Mtg Current         Rounding Adj Account       Image: Chattel Mtg Current         Provision for Holiday Pay [25600]       Image: Chattel Mtg Current         Provision for LSL [25602]       Image: Chattel Mtg Current         2020/2021 CC Surcharge       Image: Countrylink Tickets         Countrylink Tickets       Image: Countrylink Tickets         Total Other Non-Current Liabilities       Image: Countrylink Tickets         Total Uabilities       Image: Countrylink Tickets         Total Uabilities       Image: Countrylink Tickets         Retained Earnings       Image: Countrylink Tickets         Retained Earnings       Image: Countrylink Tickets	\$25,20 -\$1,53 \$34,46 \$19,61 \$19,61 \$19,61 \$39 \$39 \$89,57 \$89,57

Dec 2020