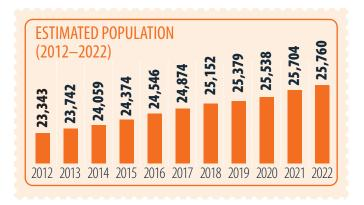
ECONOMIC AND BUSINESS PROFILE

for the Mid-Western Region



Population



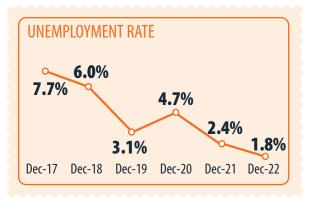


Regional PRODUCT

Workforce







Economic output



Source: ABS 2021 Census, ABS ASGS2022 Regional Population Growth (Estimated Residential Population), REMPLAN Economic Profile (March 2023), Mid-Western Regional Local Government Area Tourism Profile 2019, Australian Business Register (ABR: 1 April 2023), ABS Counts of Australian Businesses (June 2022), CoreLogic (May 2023), realestate.com.au (May2023).

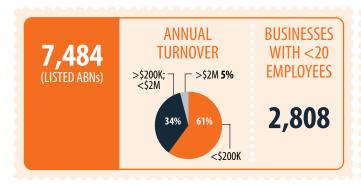
Industry sectors, growth and value







Businesses





Housing


333

AVERAGE NO. OF HOUSE SALES PA (2018-22)

MEDIAN MORTGAGE MONTHLY REPAYMENT



MEDIAN HOUSE PRICE



MEDIAN WEEKLY RENT (HOUSE)



AVE. ANNUAL RENTAL YIELD (HOUSING)



Tourism Statistics (2019)

691,000
VISITORS TO THE REGION PER ANNUM (PA)



OVERNIGHT VISITORS





ACCOMMODATION

>180



Source: ABS 2021 Census, ABS ASGS2022 Regional Population Growth (Estimated Residential Population), REMPLAN Economic Profile (March 2023), Mid-Western Regional Local Government Area Tourism Profile 2019, Australian Business Register (ABR: 1 April 2023), ABS Counts of Australian Businesses (June 2022), CoreLogic (May 2023), realestate.com.au (May 2023).